Both either neither other another the others



___ John and Mike were having fun while they were flying kite.

- a) both
- b) either
- c) neither
- c) other





The boy in the front feels fine, but the _____ boy is really very tired.

- a) both
- b) either
- c) neither
- c) other



The two boys wanted to go to the museum, but _ preferred cinema.

- a) the others b) either
- c) neither
- c) other



Mum: _____ you stop fighting or I will punish you.

- a) the others b) either
- c) neither
- c) other



Joseph was standing angrily at the end of the que while ____ were waiting patiently.

- a) the others b) either
- c) neither c) other



Man: I'm sorry but I like ___ of these mushrooms. They don't look fresh.

- a) the others b) either
- c) neither
- c) other



Woman: Can we see flat,please?I didn't like this one.

- a) the others b) another
- c) neither
- c) other



_____ of the girls was unhappy when they sold the house because the needed money urgently.

- a) both
- b) either
- c) neither
- c) other



Man: Do you want chocolate or vanilla ice-cream? Boy: I want to have _ ,please.I like them all.



- a) both
- b) either
- c) neither
- c) other

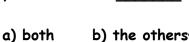


Sally: This ice-cream is yours and the _____ one is mine.

- a) both
- b) either
- c) neither
- c) other



Helen and Abraham are working on the computer ,but where are $_$



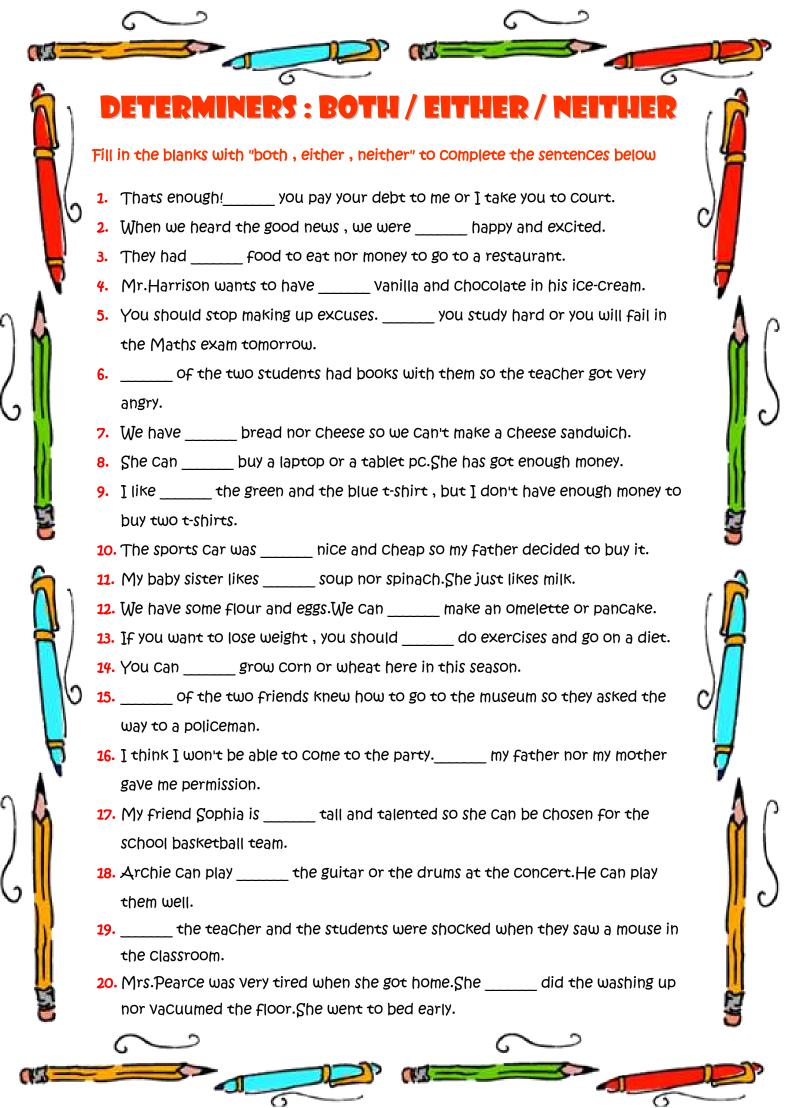


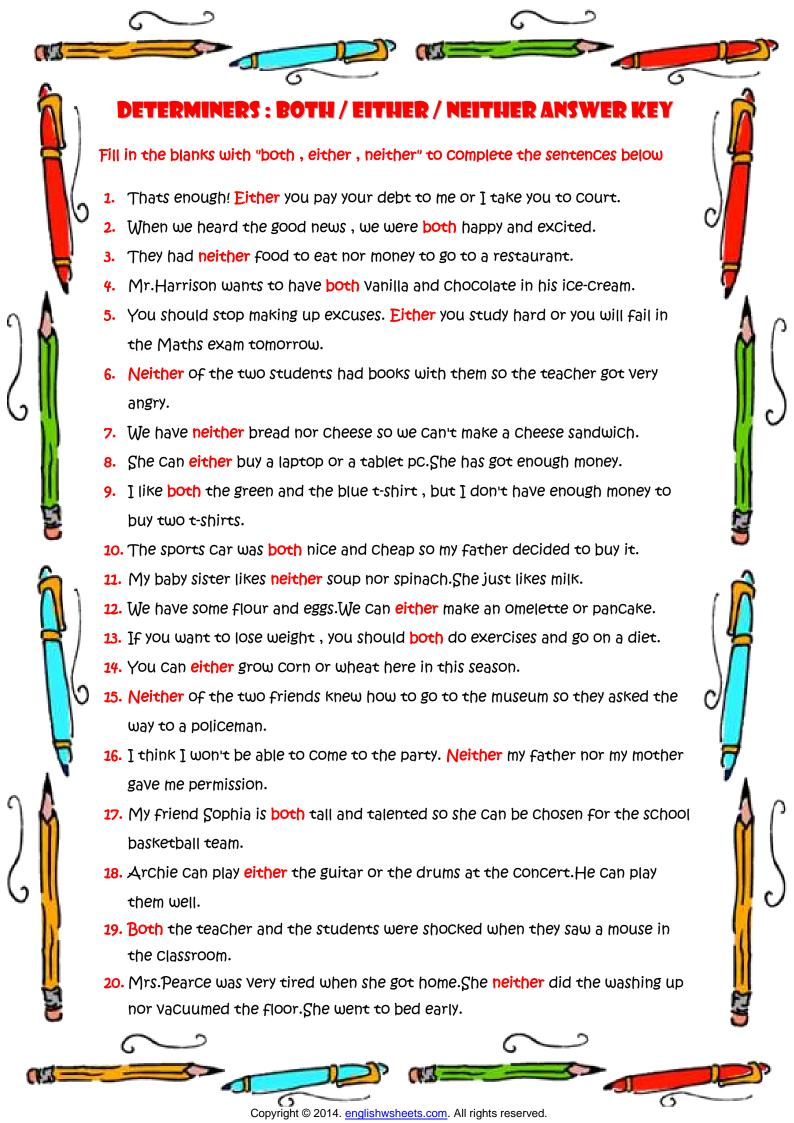
- c) neither
- c) other



_ of them spoke. Because the were very angry with each other.

- a) both
- b) either
- c) neither
- c) other





FOR SINCE AGO

We use "FOR" to say How long. We use for+a period of time
We have been in İstanbul

We have been in İstanbul for two months.



We use "SINCE" to say
How long. We use since+the
start of the period
Susan has been a nurse
since 2005.



ILL IN THE BLANKS WITH "FOR" OR "SINCE"

George has been a teacher six years.

John and Mary have been married

ney finished university.

My father has worked in that factory

We use "AGO" with simple past tense."Ago" means "before now"
It rained a lot two days

B)FILL IN THE BLANKS WİTH "FOR" OR "AGO"

1. We came to this town six months
2. Chris has spoken Chinese twelve years.
3. My grandfather has been retired only
four months.
4. Our Maths teacher bought a big house three
days
5. James has been a dentist about
twenty-three years.
6.I haven't brushed my teeth three
days.
7.I finished tidying my room half an hour
8. Steven has played in a basketball team
four years.
9. My aunt moved to Essex two weeks

C)CIRCLE THE CORRECT ANSWER

1. Our neighbour Sam has been a father FOR/SINCE 2001.

10. Jackie has played the violin ten

- 2. The workers have been on strike FOR/SINCE the beginning of this month.
- 3. Sam sold his motorbike FOR/AGO.
- 4. They haven't eaten anything FOR/AGO two days.
- 5. My mother went to Georgia a week FOR/AGO.
- 6. We haven't seen each other FOR/SINCE we finished university.
- 7. They have lived in Manchester FOR/SINCE twenty days.
- 8. Brian finished his homework an hour FOR/AGO.
- 9. Sam has been an engineer FOR/SINCE a long time
- 10. We have studied at the university FOR/SINCE 2007.

A)FILL IN THE BLANKS WITH "FOR" OR "SINCE"
1.George has been a teacher six years.
2. John and Mary have been married
they finished university.
3.My father has worked in that factory 1990.
4. My parents have had their house they
moved to London.
5. We have had this parrot only three weeks.
6. Rachel has been in Franceshe found a
job in Paris.
7.Steven has played in our school team
three years.
8. He has been miserable he lost his
wife.
9.I haven't seen Meg ages.
10.He has collected 2500 stamps he was
a little boy.
11. David has driven his car seven years.
12.I haven't met my high school friends
I became a doctor.
13. Anny and Fanny haven't eaten chips
they went on a diet.
14.She hasn't been able to walk she
had a car accident.

D)ANSWER THE QUESTIONS WITH "AGO" 1. When did you last see your father? 2. When did you last eat a hamburger? 3. When did you last go to the library? 4. When did you ride a bicycle? 5. When did you last cook spaghetti? 6. When did you last brush your teeth?

15.I haven't read any books July.

FOR SINCE AGO

We use "FOR" to say How long. We use for +a period of time
We have been in Tstenbul

We have been in İstanbul for two months.



We use "SINCE" to say
How long. We use since+the
start of the period
Susan has been a nurse
since 2005.



A)FILL IN THE BLANKS WITH "FOR" OR "SINCE"

- 1. George has been a teacher for six years.
- 2. John and Mary have been married <u>since</u> they finished university.
- 3.My father has worked in that factory <u>since</u> 1990.
- 4. My parents have had their house since they moved to London.
- 5. We have had this parrot only <u>for</u> three weeks.
- 6.Rachel has been in France <u>since</u> she found a job in Paris.
- 7. Steven has played in our school team <u>for</u> three years.
- 8. He has been miserable since he lost his wife
- 9.I haven't seen Meg for ages.
- 10. He has collected 2500 stamps since he was a little boy.
- 11. David has driven his car for seven years.
- 12. I haven't met my high school friends since I became a doctor.
- 13. Anny and Fanny haven't eaten chips since they went on a diet.
- 14. She hasn't been able to walk <u>since</u> she had a car accident.
- 15.I haven't read any books since July.

AGO AGO

We use "AGO" with simple past tense." Ago" means "before now"

It rained a let two days

It rained a lot two days ago.

B)FILL IN THE BL

B)FILL IN THE BLANKS WİTH "FOR" OR "AGO"

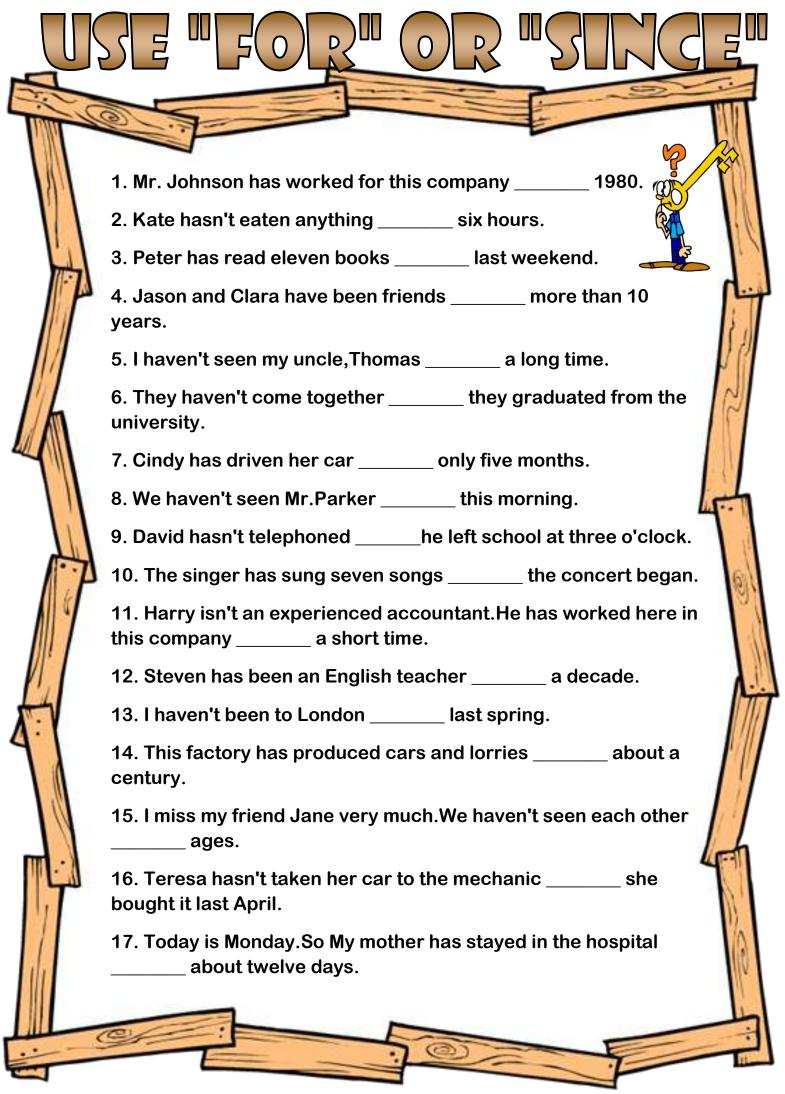
- 1. We came to this town six months ago
- 2. Chris has spoken Chinese for twelve years.
- 3. My grandfather has been retired <u>for</u> only four months.
- 4. Our Maths teacher bought a big house three days ago
- 5. James has been a dentist <u>for</u> about twentythree years.
- 6.I haven't brushed my teeth for three days.
- 7.I finished tidying my room half an hour ago
- 8.Steven has played in a basketball team <u>for</u> four years.
- 9.My aunt moved to Essex two weeks ago
- 10. Jackie has played the violin for ten years.

D)ANSWER THE QUESTIONS WITH "AGO"

- 1. When did you last see your father?
 - I last saw my father (period) ago.
- 2. When did you last eat a hamburger?
 - I last ate ate a hamburger (period) ago.
- 3. When did you last go to the library?
 - I last went to the library (period) ago.
- 4. When did you ride a bicycle?
 - I last rode a bicycle (period) ago.
- 5. When did you last cook spaghetti?
 - I last cooked spaghetti (period) ago.
- 6. When did you last brush your teeth?
 - I last brushed my teeth (period) ago.

C)CIRCLE THE CORRECT ANSWER

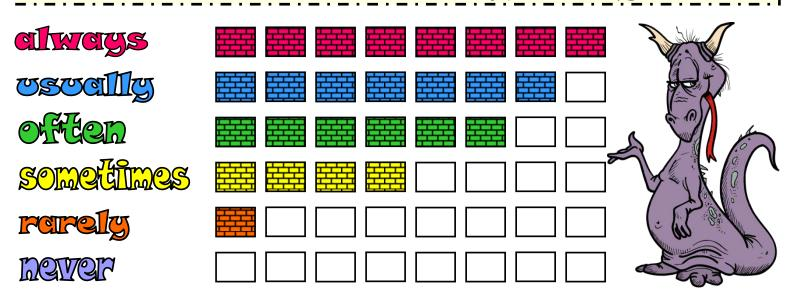
- 1. Our neighbour Sam has been a father FOR/SINCE 2001.
- 2. The workers have been on strike FOR/SINCE the beginning of this month.
- 3. Sam sold his motorbike two weeks FOR/AGO.
- 4. They haven't eaten anything FOR/AGO two days.
- 5. My mother went to Georgia a week FOR/AGO.
- 6. We haven't seen each other FOR/SINCE we finished university.
- 7. They have lived in Manchester FOR/SINCE twenty days.
- 8. Brian finished his homework an hour FOR/AGO.
- 9.5am has been an engineer FOR/SINCE a long time
- 10. We have studied at the university FOR/SINCE 2007.



answer key

1. Mr. Johnson has worked for this company since 1980. 2. Kate hasn't eaten anything for six hours. 3. Peter has read eleven books since last weekend. 4. Jason and Clara have been friends for more than 10 years. 5. I haven't seen my uncle, Thomas for a long time. 6. They haven't come together since they graduated from the university. 7. Cindy has driven her car for only five months. 8. We haven't seen Mr. Parker since this morning. 9. David hasn't telephoned since he left school at three o'clock. 10. The singer has sung seven songs since the concert began. 11. Harry isn't an experienced accountant. He has worked here in this company for a short time. 12. Steven has been an English teacher for a decade. 13. I haven't been to London since last spring. 14. This factory has produced cars and lorries for about a century. 15. I miss my friend Jane very much. We haven't seen each other for ages. 16. Teresa hasn't taken her car to the mechanic since she bought it last April. 17. Today is Monday. So My mother has stayed in the hospital for about twelve days.

Adverbs of Frequency



REWRITE THE SENTENCES WITH THE FREQUENCY ADVERBS IN THE BLANKS

- 1.Mr.Goodson gets up at 6:30. (always)
- 2. She plays the flute. (sometimes)
- 3. I walk my dog in the park. (often)
- 4. He reads an English story book. (rarely)
- 5. Steve doesn't play computer games. (never)
- 6. Claire goes to bed early. (always)
- 7. Our dog doesn't eat spinach. (never)
- 8. Mike swims in their swimming pool. (often)
- 9. I eat my lunch in the cafeteria. (sometimes)
- 10. She walks to school. (usually)
- 11. He visits his grandparents. (rarely)
- 12. They study for the exams together. (often)
- 13. We go for a picnic. (sometimes)
- 14. He doesn't drink coffee or tea. (never)
- 15. Tony climbs orange trees. (always)
- 16. Fanny writes a letter to her aunt. (often)

PUT INTO CORRECT ORDER AND REWRITE

- 1. never / food / Julia / eats / fast
- 2. play / they / sometimes / volleyball

- 3. cat / milk / her / drinks / always
- 4. walks / often / dad / work / my / to

- 5. usually / makes / mum / a / cake / my
- 6. social / I / study / rarely / sciences
- 7. cheat / we / exams / never / the / in

ANSWER THESE QUESTIONS

- 1. How often do you have a bath? (twice a week).....
- 2. How often does your father drive to work? (always).....
- 3. How often do you go on a holiday? (once a year).....
- 4. How often does Sue go to the library? (usually).
- 5. How often do you have breakfast in the morning? (every day)
- 6. How often does Sam send e-mails to his e-pal? (sometimes)
- 7. How often do they cook pizza and fries? (three times a week).....
- 8. How often do you watch horror films? (never).....

ADVERBS OF FREQUENCY

Answer the questions using the adverbs of frequency always, usually, often, sometimes, rarely and never.

1. How often do you read a book?
2. How often does Helen go to the cinema?
3. How often does Joe go to bed late?
4. How often do you do your homework?
5. How often do your parents go on holiday?
6. How often do Anny and Fanny meet after school?
7. How often does your father wash the car?
8. How often does your mother go shopping?
9. How often do you play computer games?
10. How often does Mr.Ronalds take the bus?



ANSWER KEY

- 1. I usually read a book.
- 2. She sometimes goes to the cinema.
- 3. Joe never goes to bed late.
- 4. I always do my homework.
- 5. They rarely go on a holiday.
- 6. They often meet after school.
- 7. He sometimes washes the Car.
- 8. She usually goes shopping.
- 9. I rarely play computer games.
- 10. He always takes the bus.

COMPUTER PARTS PICTURE DICTIONARY







monitor

i | computer case | | keyboard

mouse









webcam

microphone i I speakers i I headphones









printer

cables

i I flash drive

ı I scanner









DVD burner

DVD

hard disk i I power supply

Copyright © 28/10/2017 englishwsheets.com. All rights reserved.

COMPUTER PARTS PICTURE DICTIONARY









monitor

i | computer case | | keyboard

mouse









webcam

microphone i I speakers

i I headphones









printer

cables

I I flash drive

scanner









DVD burner

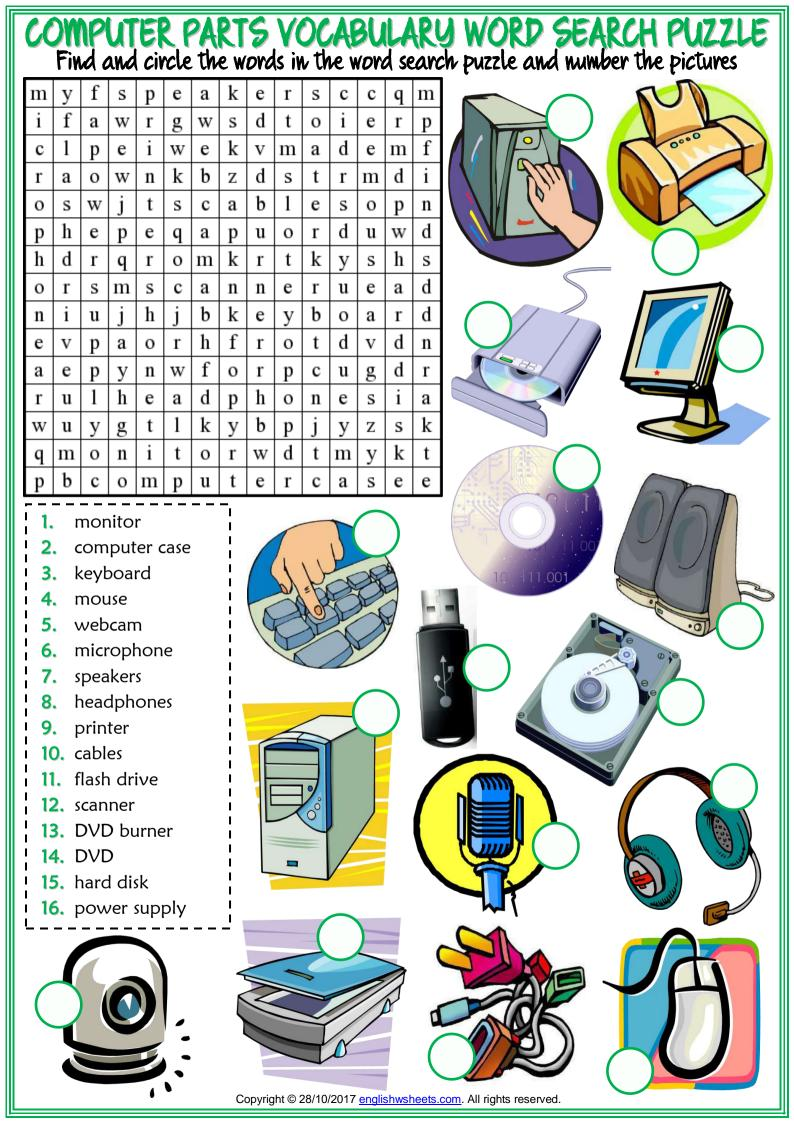
DVD

hard disk i I power supply


Copyright © 28/10/2017 englishwsheets.com. All rights reserved.



COMPUTER PARTS VOCABULARY MATCHING WORKSHEET ANSWER KEY Choose the correct words from the list below and write them under the correct pictures hard disk headphones computer case WORD LIST monitor computer case keyboard mouse webcam microphone speakers keyboard flash drive headphones printer cables flash drive scanner **DVD** burner DVD hard disk power supply power supply microphone **DVD** burner mouse printer cables Copyright © 28/10/2017 englishwsheets.com. All rights reserved.







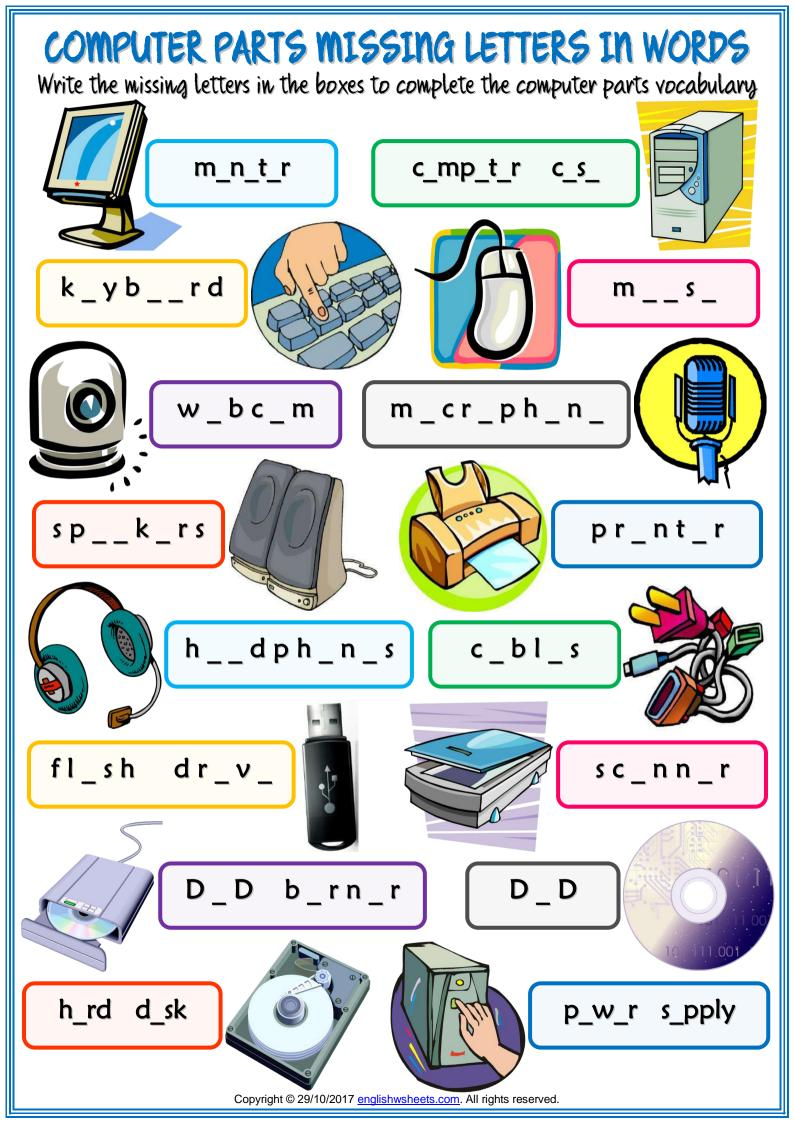
ANSWER KEY

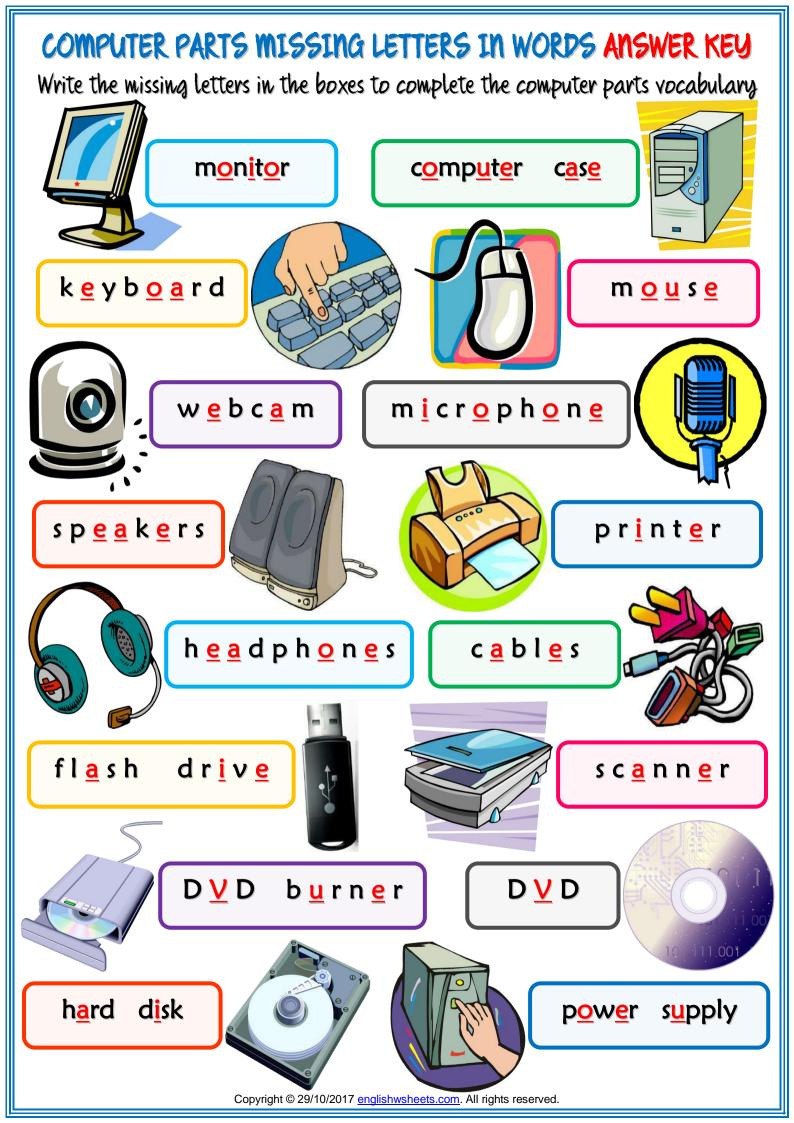
Across

- 4. monitor
- 8. hard disk
- 9. power supply
- 10. keyboard
- 11. printer
- 12. wouse
- 14. scanner
- 15. headphones

Down

- 1. microphone
- 2. flash drive
- 3. DVD burner
- 5. computer case
- 6. cables
- 7. speakers
- 13. webcam
- 16. DVD





COMPUTER PARTS UNSCRAMBLE THE WORDS Unscramble the computer parts vocabulary and number the pictures



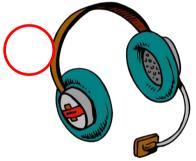






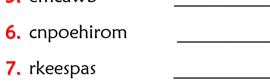












8. osehphndae

9. rnrteip

10. bceasl

11. hflas ievdr

12. cannres

13. VDD beurrn

14. DDV

15. hrda skdi

16. eorwp upslpy











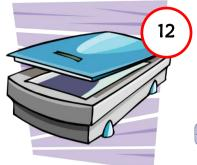






COMPUTER PARTS UNSCRAMBLE THE WORDS ANSWER KEY

Unscramble the computer parts vocabulary and number the pictures

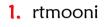






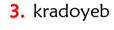






monitor











microphone

7. rkeespas



headphones

9. rnrteip

printer

10. bceasl

cables

11. hflas ievdr

12. cannres

13. VDD beurrn

Copyright © 29/10/2017 englishwsheets.com. All rights reserved.

14. DDV

15. hrda skdi

16. eorwp upslpy











11

16





keyboard

mouse

webcam

speakers

flash drive

scanner

DVD burner

DVD

hard disk

power supply

COMPUTER PARTS MULTIPLE CHOICE TEST Look at the pictures, choose and circle the correct option.



- a) speakers
- b) monitor
- scanner
- d) DVD



- headphones
- flash drive
- computer case
- d) DVD burner



- a) keyboard
- b) webcam
- c) printer
- d) power supply



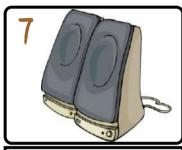
- microphone
- cables
- mouse
- d) hard disk



- a) mouse
- b) webcam
- scanner
- d) hard disk



- DVD
- b) printer
- keyboard
- d) microphone



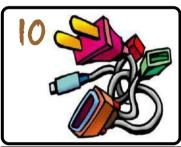
- a) monitor
- b) speakers
- cables
- d) DVD burner



- computer case
- power supply
- headphones
- d) flash drive



- a) mouse
- b) printer
- c) power supply
- d) speakers



- cables
- b) mouse
- **DVD** burner
- d) webcam



- headphones
- DVD
- flash drive
- d) monitor



- microphone
- b) scanner
- computer case
- d) hard disk



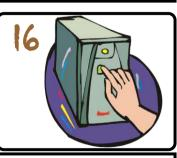
- a) keyboard
- b) DVD burner
- c) headphones
- d) flash drive



- a) DVD
- b) scanner
- c) mouse
- d) printer



- a) cables
- b) webcam
- hard disk
- d) monitor

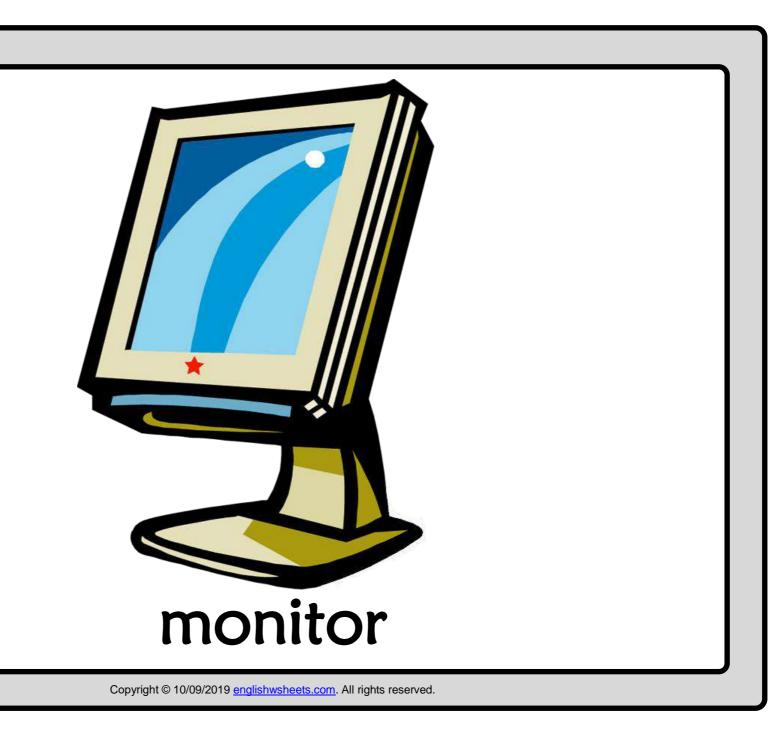


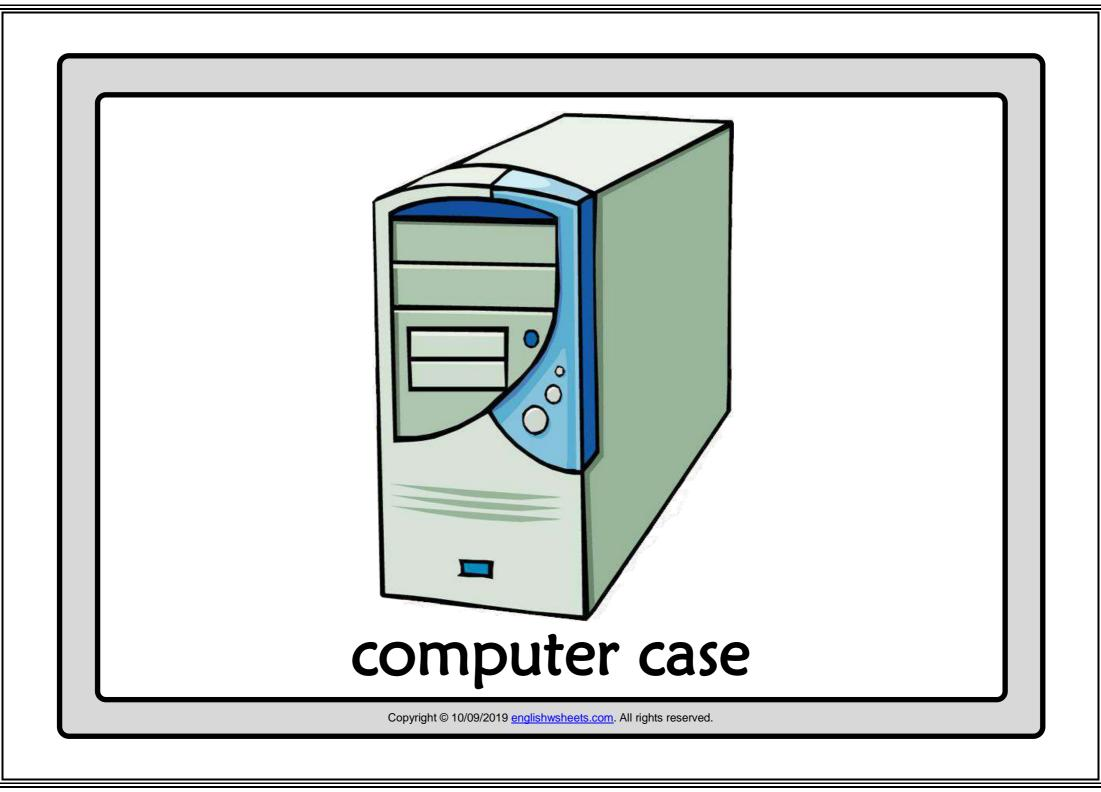
- power supply
- b) speakers
- c) microphone
- d) computer case


COMPUTER PARTS MULTIPLE CHOICE TEST ANSWER KEY

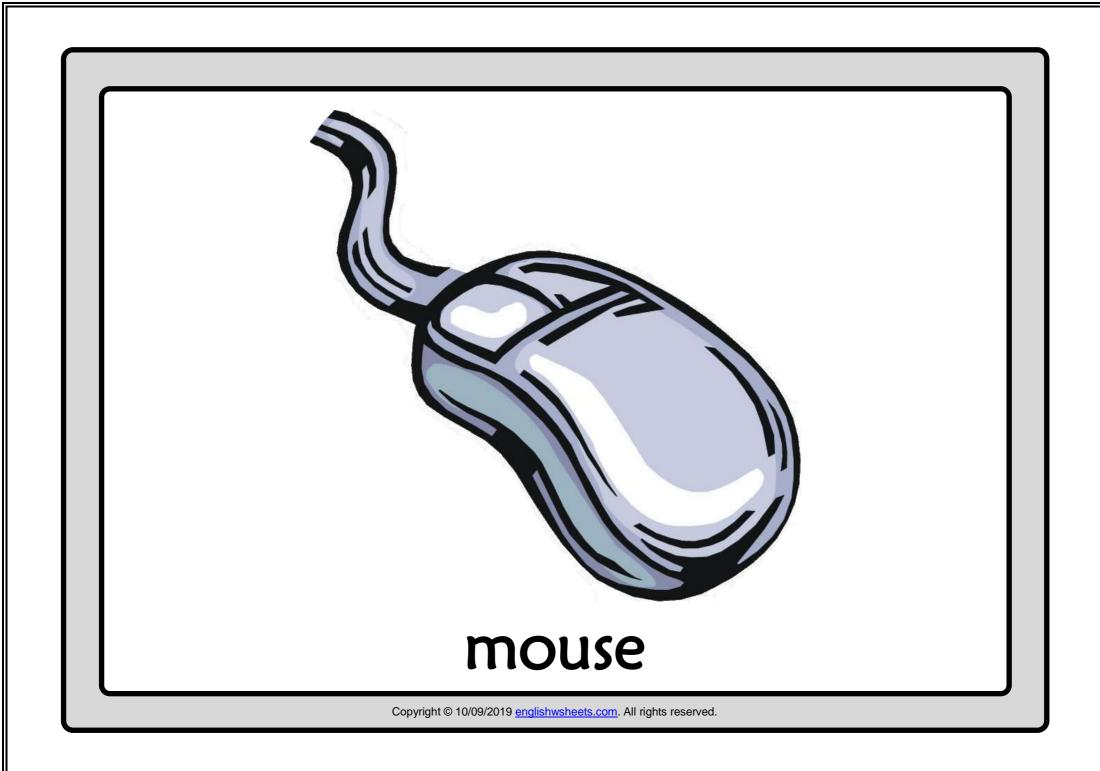
TEST 1

- 1) b
- **2**) (
- 3) a
- **4**) (
- 5) b
- 6) d
- **7**) b
- 8) c
- 9) b
- 10) a
- 11) c
- 12) b
- ._, .
- 13) b
- 14) a
- 15) c
- 16) a










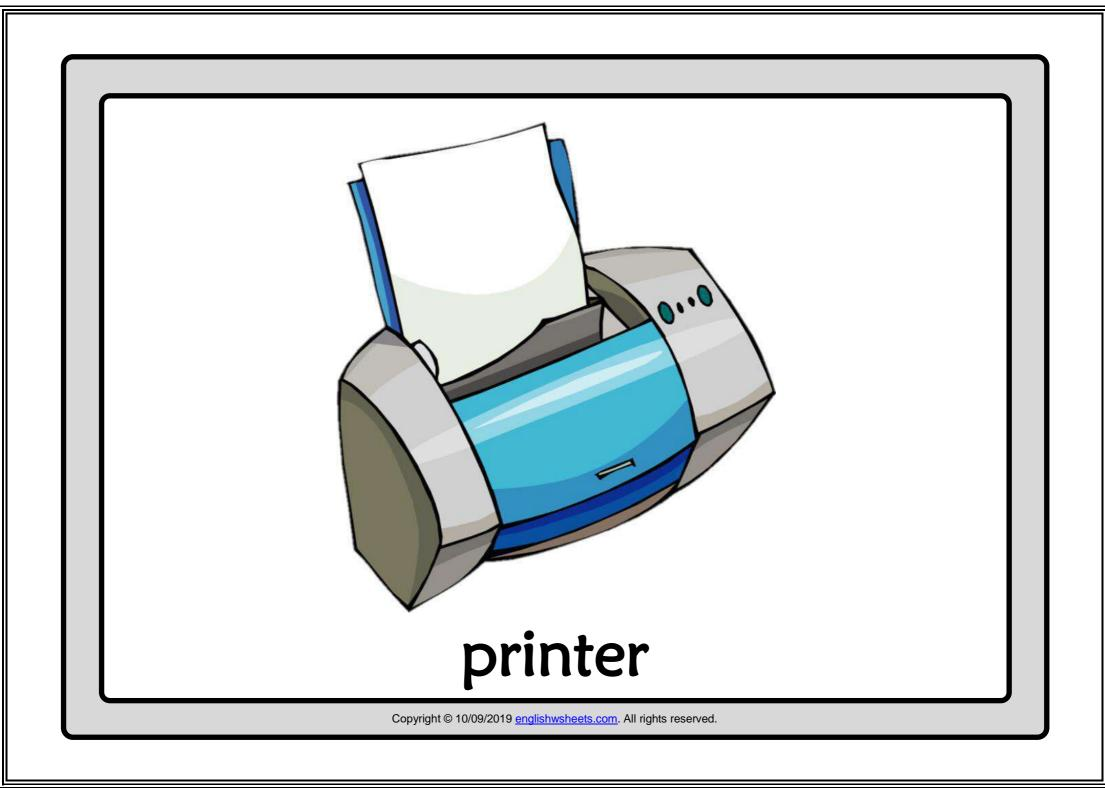



Copyright © 10/09/2019 englishwsheets.com. All rights reserved.














flash drive

Copyright © 10/09/2019 englishwsheets.com. All rights reserved.



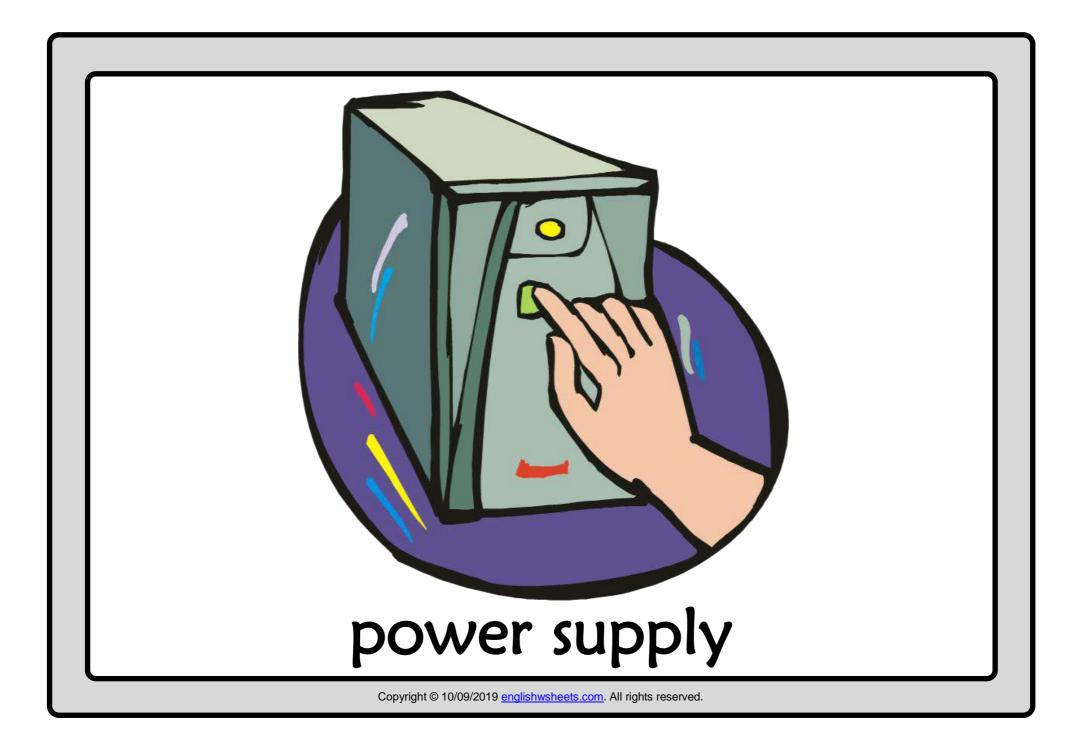




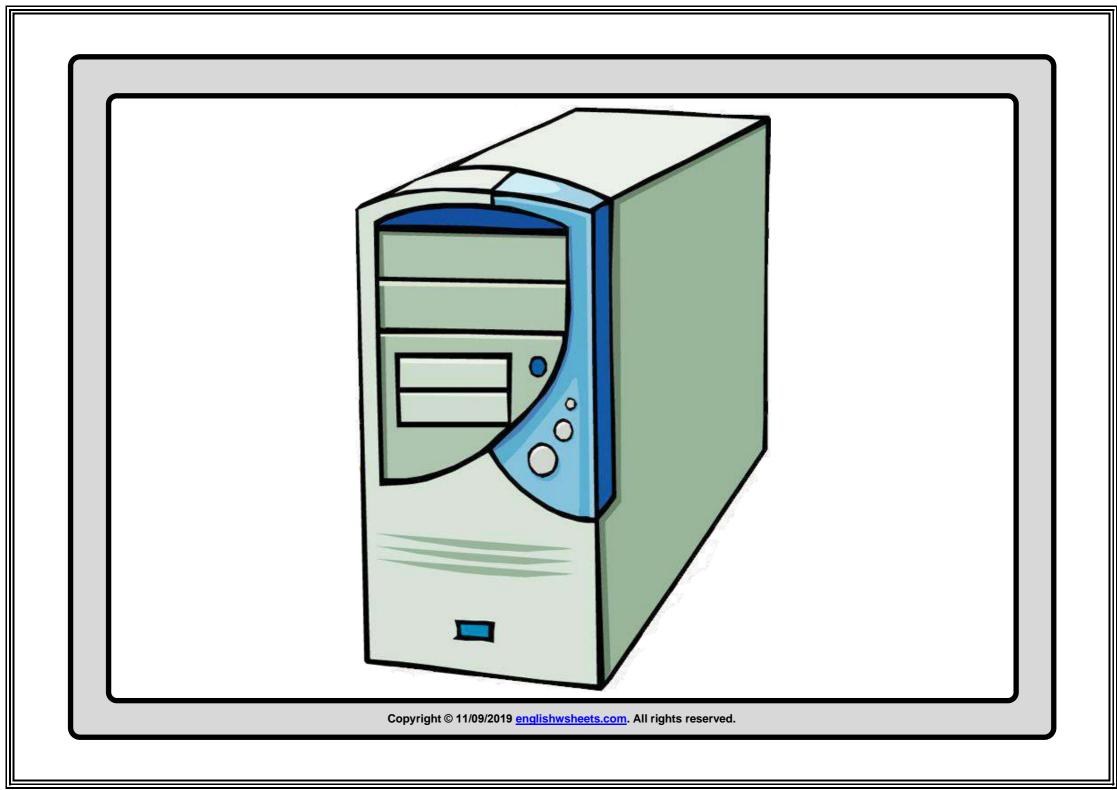
DVD


Copyright © 10/09/2019 englishwsheets.com. All rights reserved.

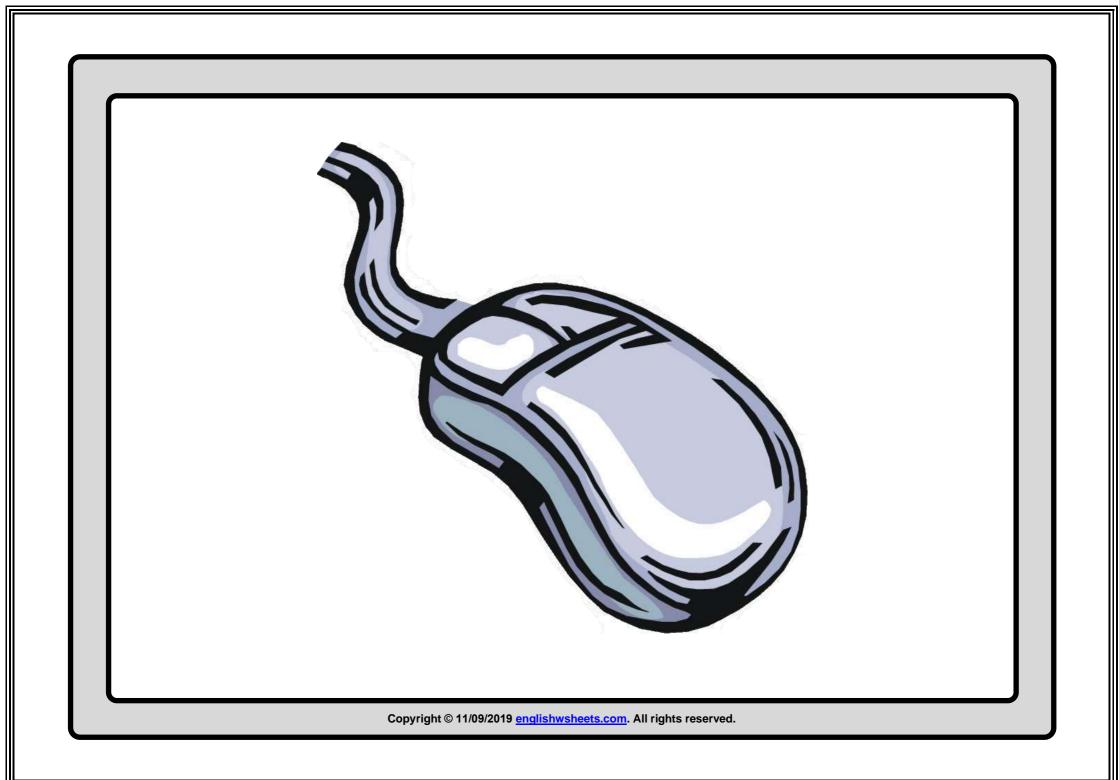







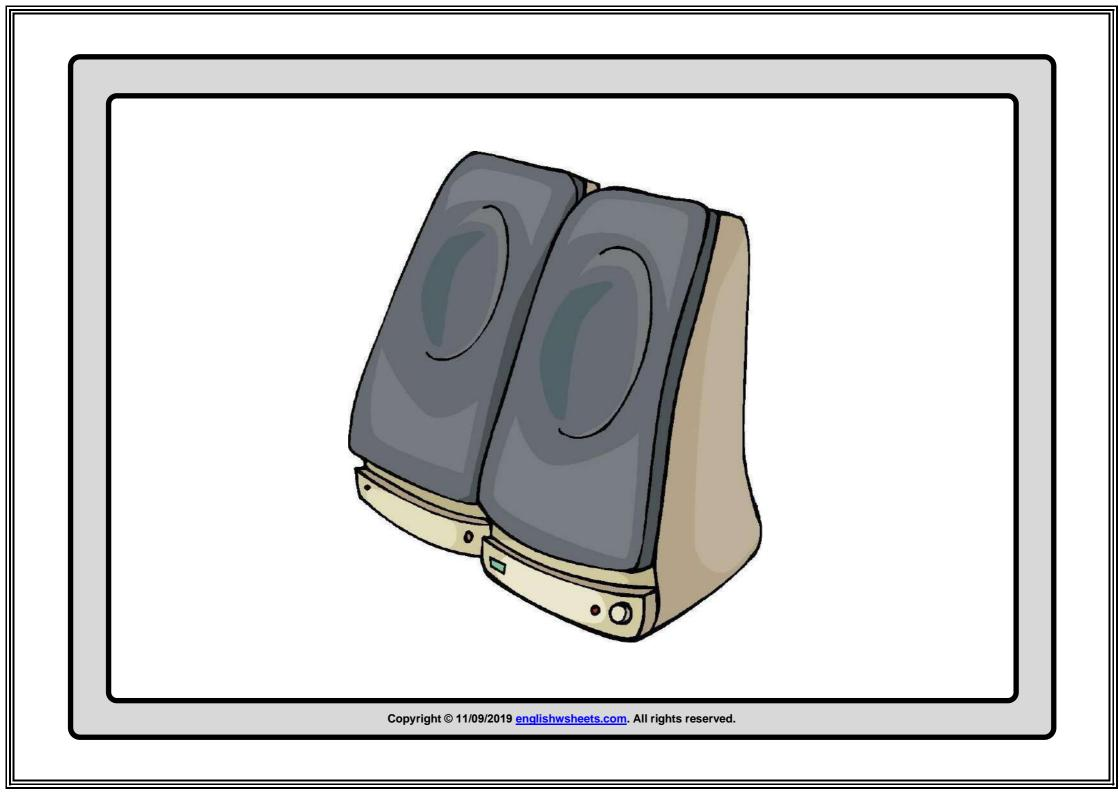





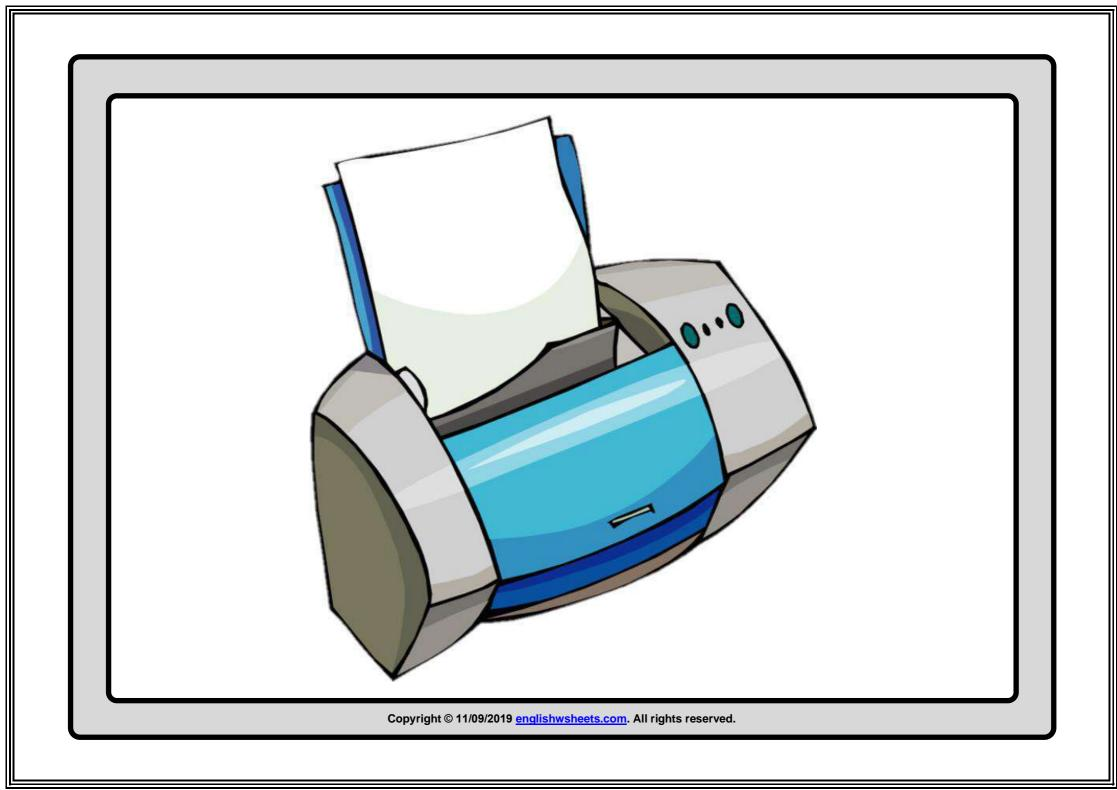























































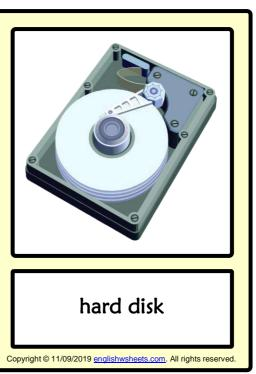










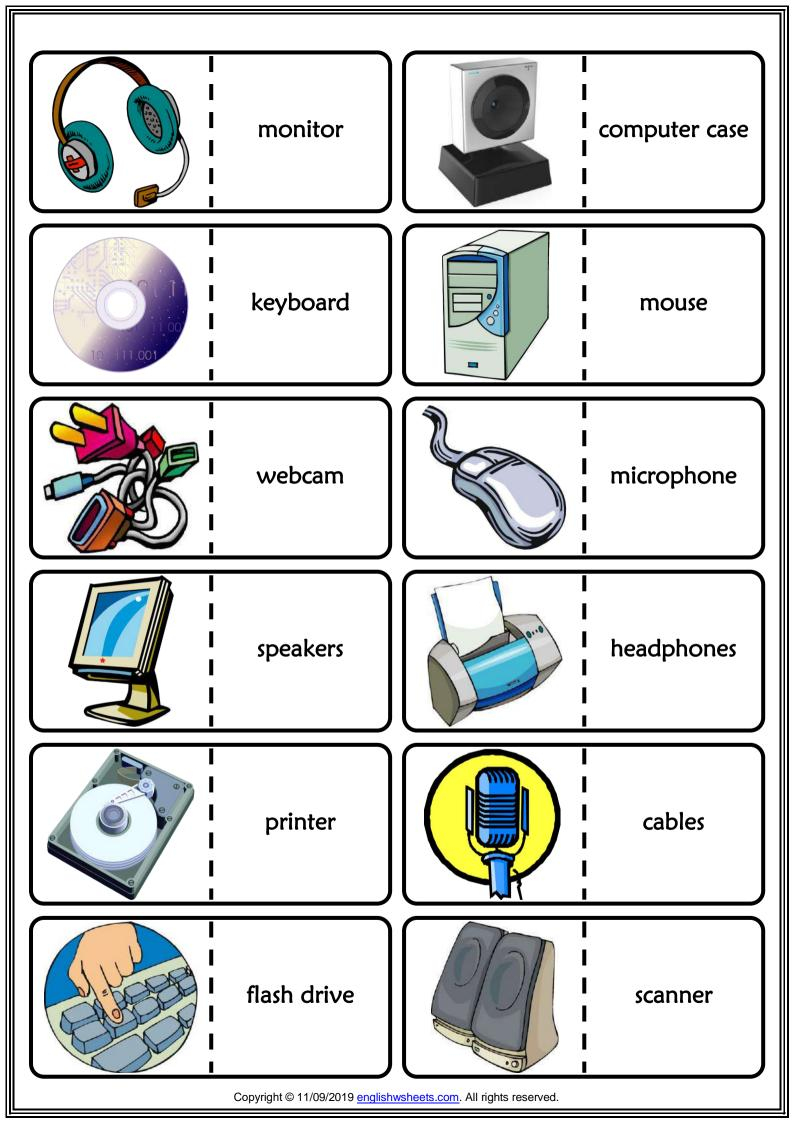


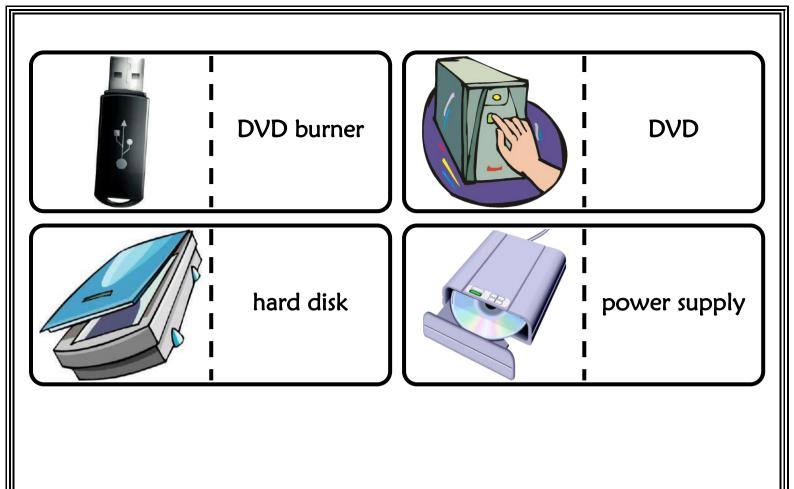


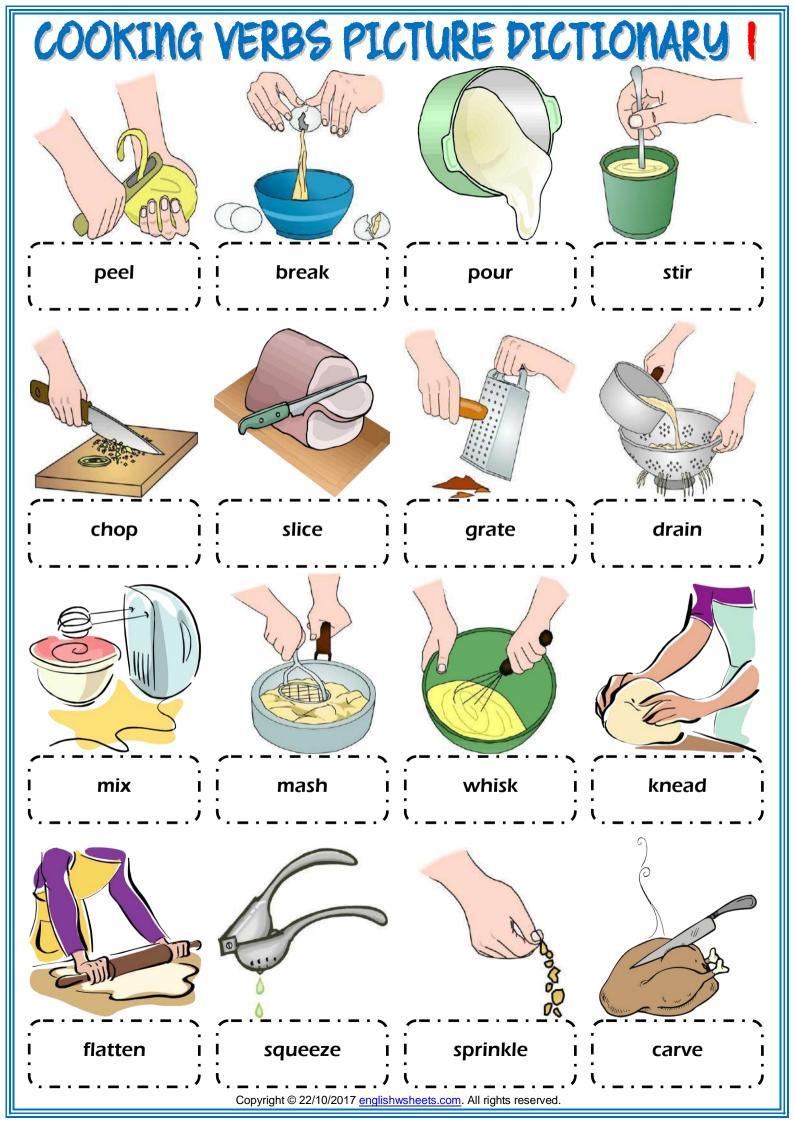
COMPUTER PARTS FIDGET SPINNER GAME Cut a small arrow from paper or craft foam and stick it onto the


- fidget spinner as your pointer.
- Place the fidget spinner in the middle of the vocabulary circle.
- Spin it and say the word quickly!

COMPUTER PARTS FIDGET SPINNER GAME Cut a small arrow from paper or craft foam and stick it onto the fidget spinner as your pointer. Place the fidget spinner in the middle of the vocabulary circle. Spin it and say the word quickly!










COOKING VERBS PICTURE DICTIONARY peel break stir pour chop slice grate drain whisk mix mash knead flatten squeeze i I sprinkle carve

COOKING VERBS PICTURE DICTIONARY 2







boil



roast



bake



toast



grill



steam



taste



serve




add



blend



crush



clean



open

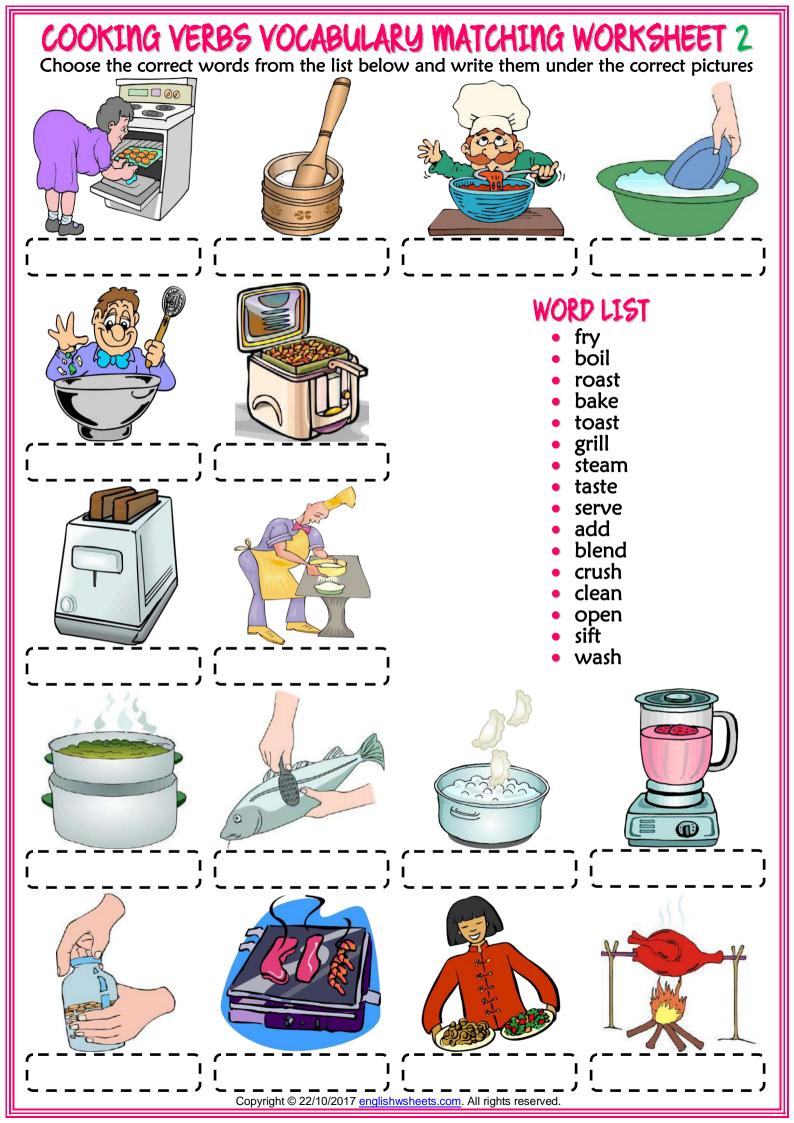


sift

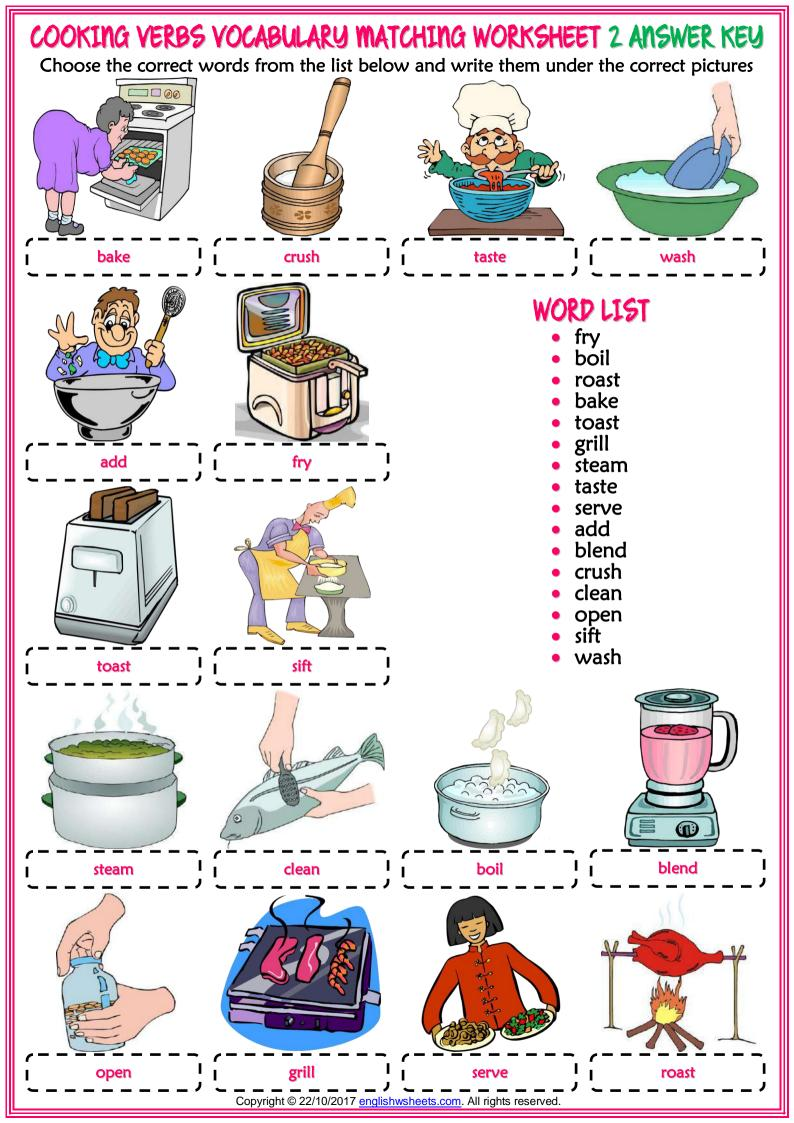


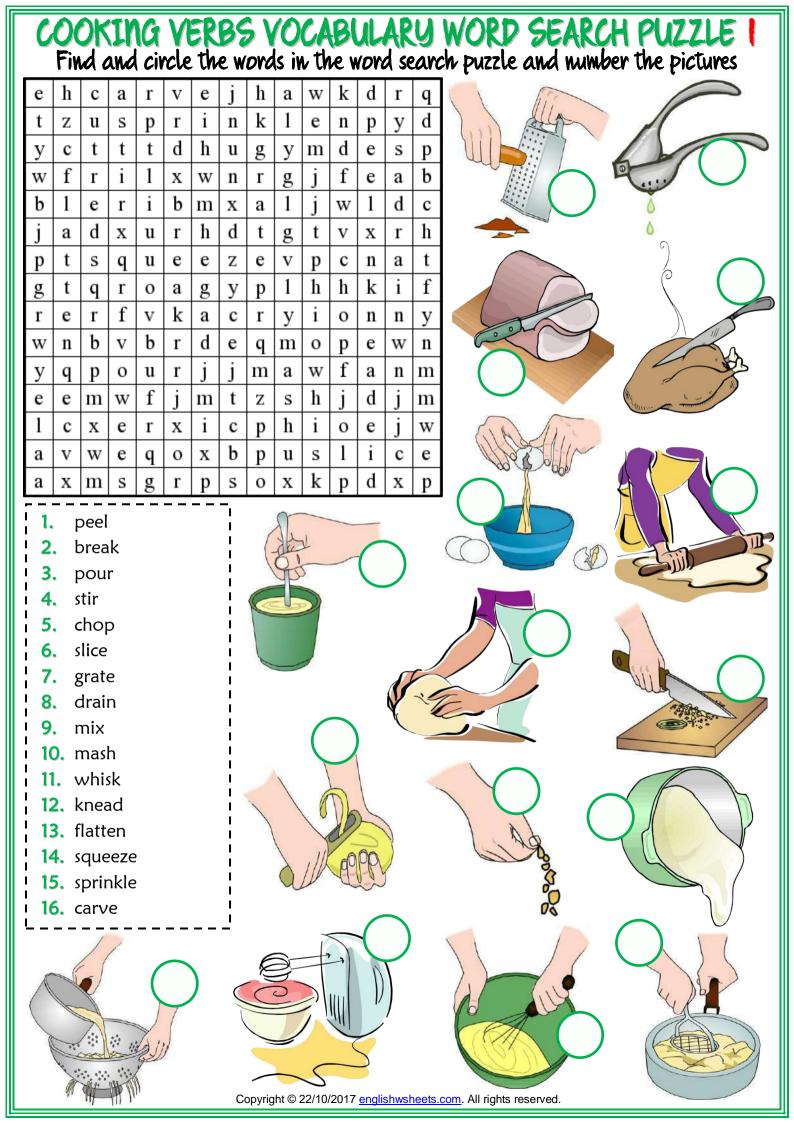
wash

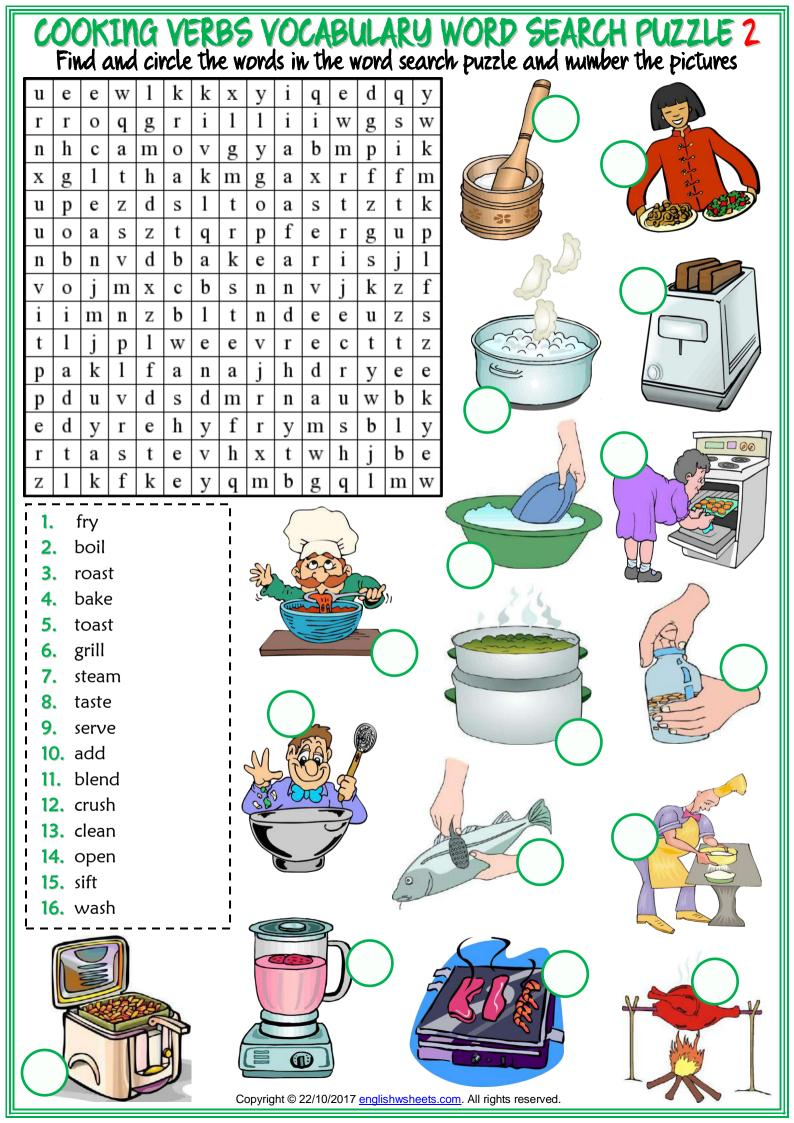


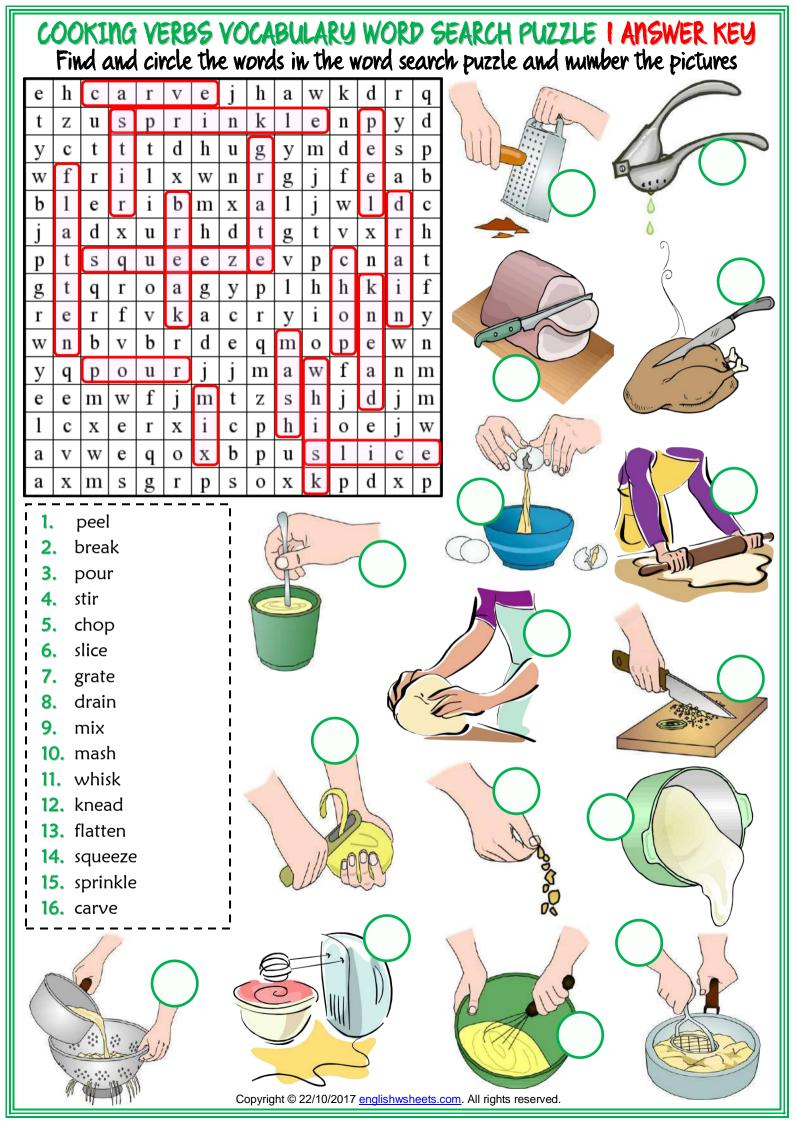


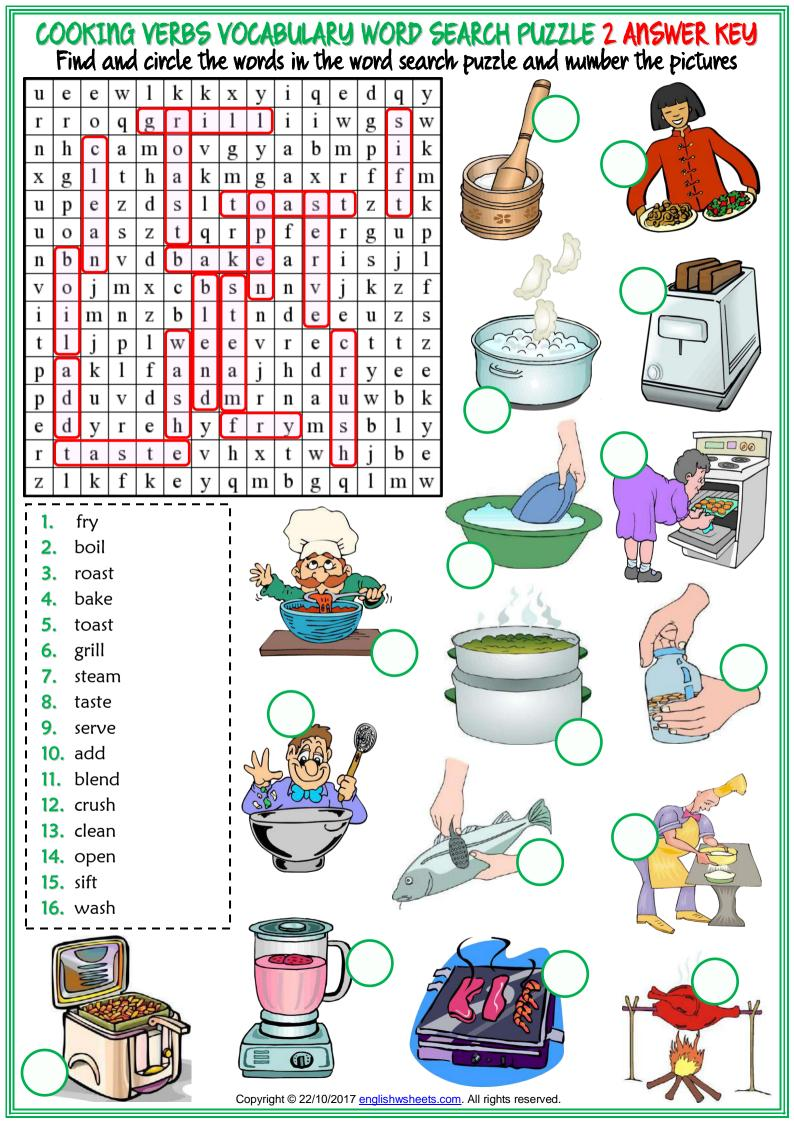


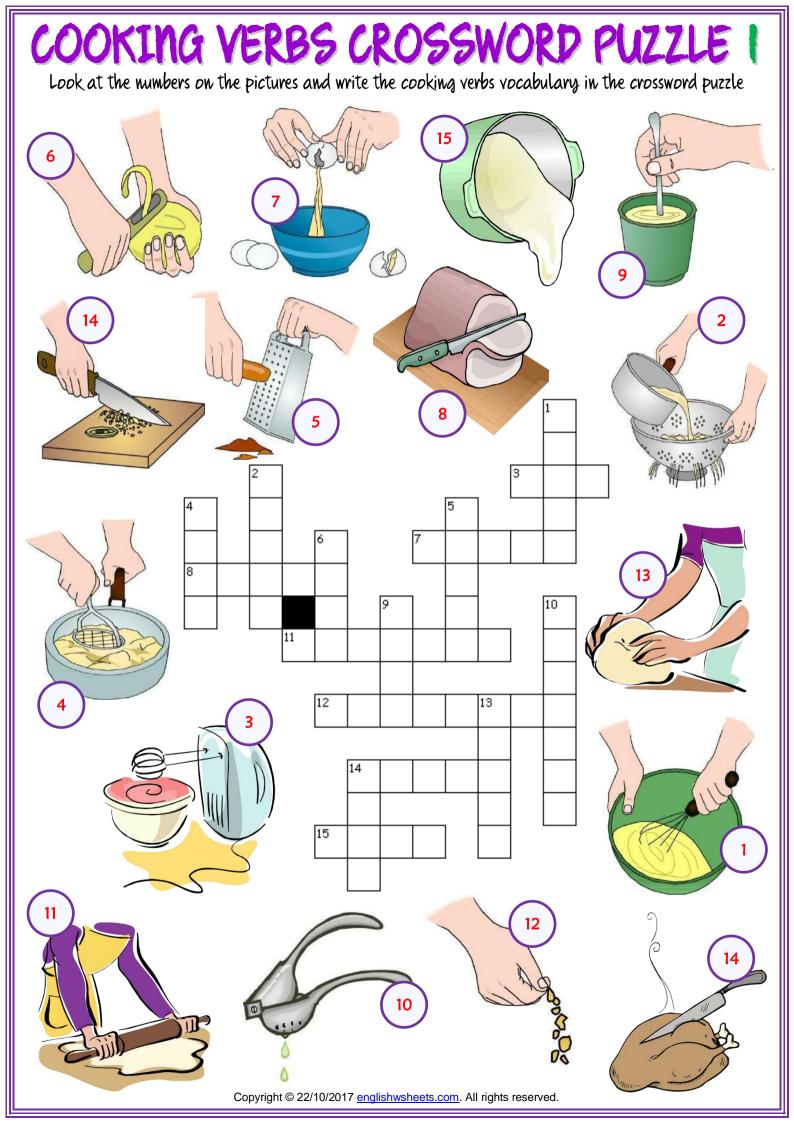













ANSWER KEY

Across

- 3. wix
- 7. break
- 8. slice
- 11. flatten
- 12. sprinkle
- 14. carve
- 15. pour

DOWN

- 1. whisk
- 2. drain
- 4. mash
- 5. grate
- 6. peel
- 9. stir
- 10. squeeze
- 13. knead
- 14. chop



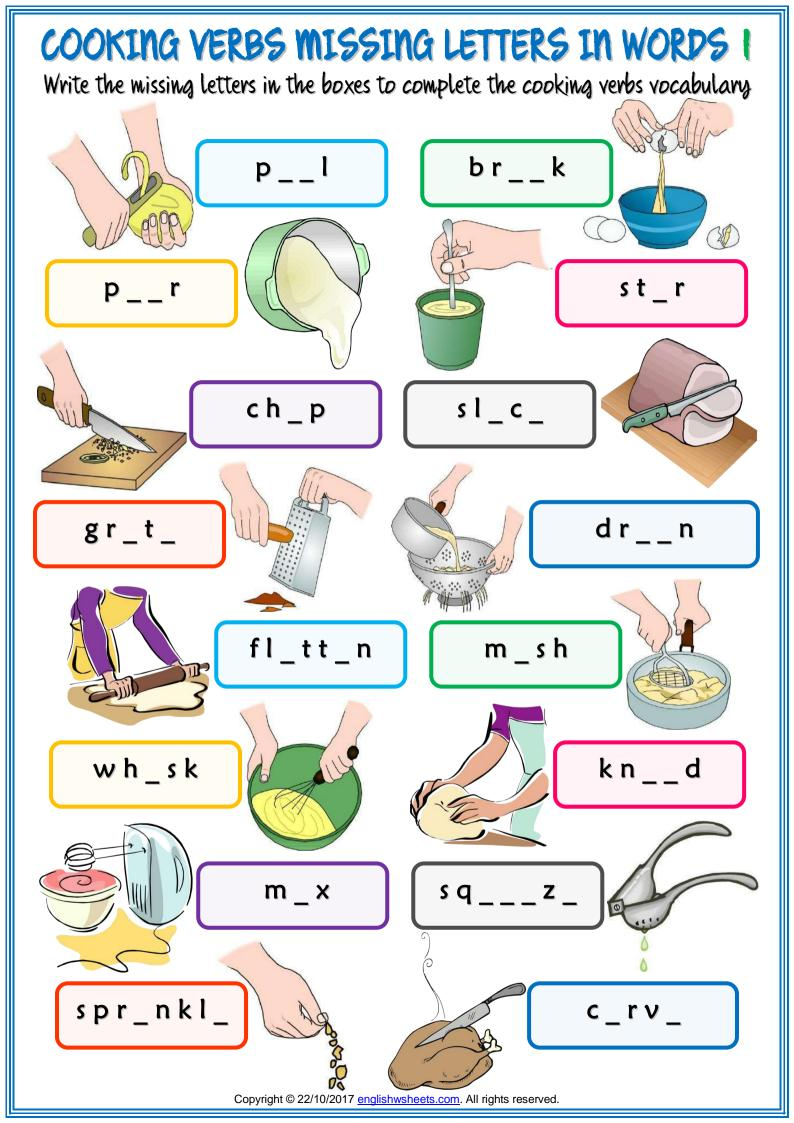
ANSWER KEY

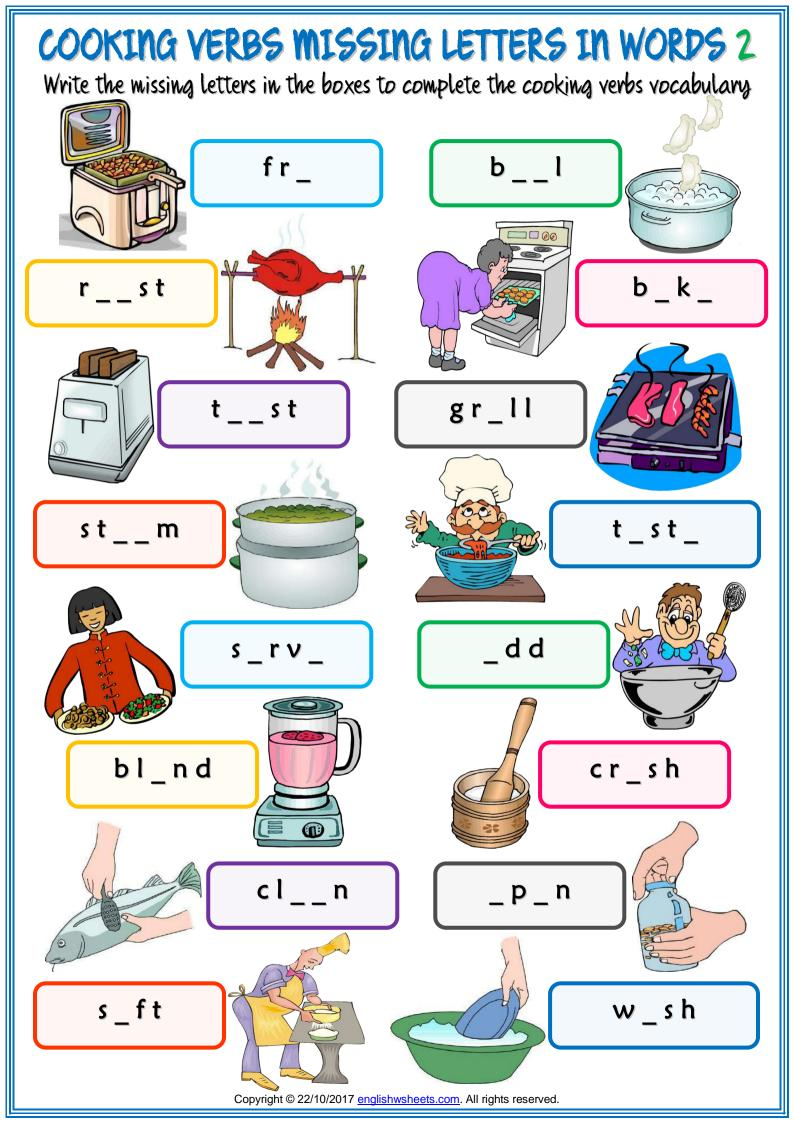
Across

- 2. steam
- 4. crush
- 6. bake
- 7. sift
- 9. add
- 11. roast
- 12. boil
- 15. serve

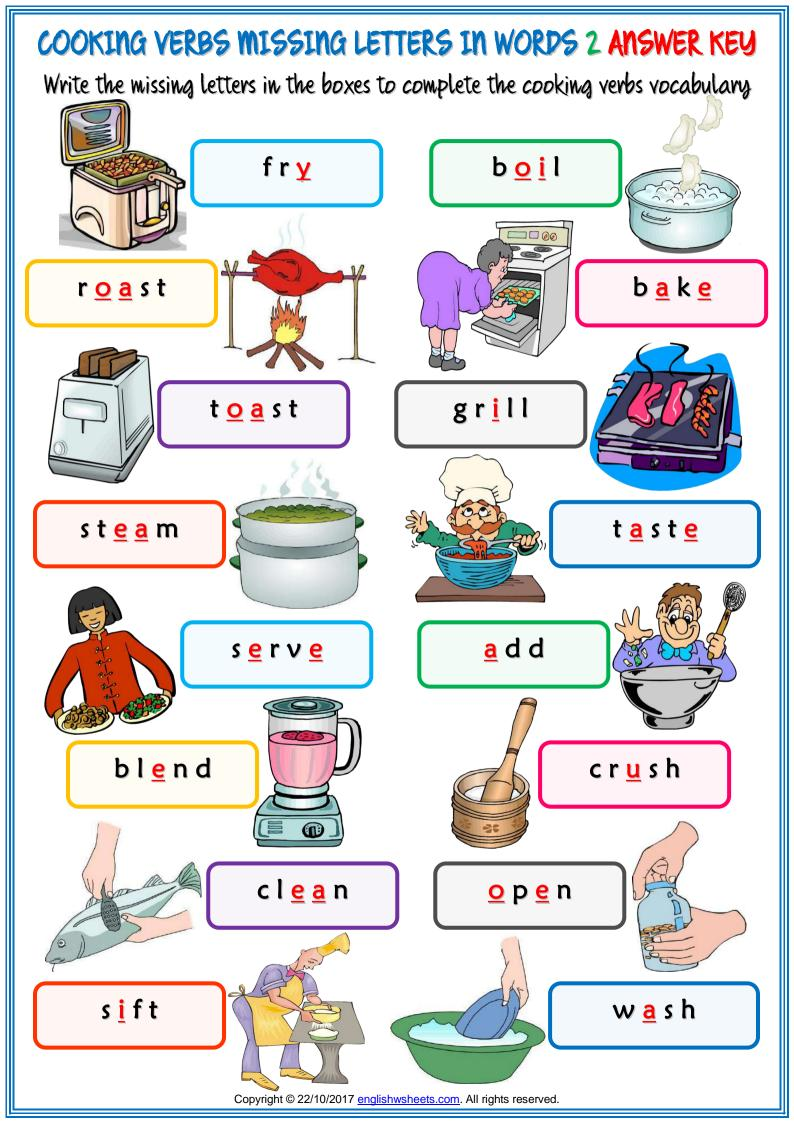
Down

- 1. clean
- 3. taste
- 5. wash
- 6. blend
- 8. toast
- 10. grill
- 13. open
- 14. fry









COOKING VERBS UNSCRAMBLE THE WORDS

Unscramble the cooking verbs vocabulary and number the pictures



Copyright © 22/10/2017 englishwsheets.com. All rights reserved.

COOKING VERBS UNSCRAMBLE THE WORDS 2

Unscramble the cooking verbs vocabulary and number the pictures





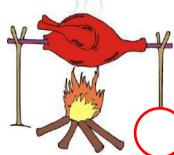
















2. ibol

3. orsta

4. bkea

5. oatst

6. ilrgl

7. eamts

8. tstea

9. eervs

10. dad

11. nledb

12. crhus

13. lenca

14. npoe

15. tisf

16. hwas





















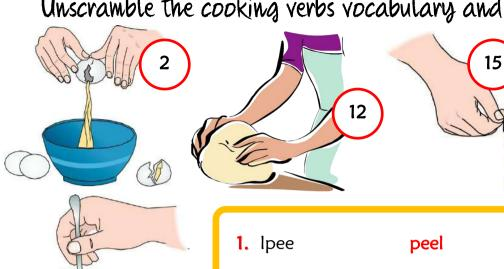




Copyright © 22/10/2017 englishwsheets.com. All rights reserved.

COOKING VERBS UNSCRAMBLE THE WORDS I ANSWER KEY

Unscramble the cooking verbs vocabulary and number the pictures



2. ebark break

3. uopr pour

4. tsir stir

5. opch chop

6. liecs slice

7. regat grate

8. rdian drain

9. ixm mix

10. ahsm mash

11. wkish whisk

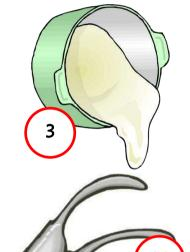
12. nkead knead

13. etnlaft flatten

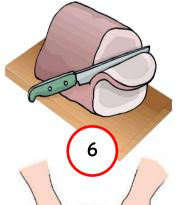
14. queeezs squeeze

15. nlkirspe sprinkle

16. carev carve







11



16







COOKING VERBS UNSCRAMBLE THE WORDS 2 ANSWER KEY

Unscramble the cooking verbs vocabulary and number the pictures











13





3. orsta roast



15

5. oatst toast



4. bkea

grill

7. eamts

steam

bake

8. tstea

taste

9. eervs

serve

10. dad

add

11. nledb

blend

12. crhus

crush

13. lenca

clean

14. npoe

open

15. tisf

sift

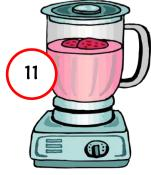
16. hwas

wash











COOKING VERBS MULTIPLE CHOICE TEST Look at the pictures, choose and circle the correct option.









a) grate

b) peel

c) knead

d) squeeze

- a) chop
- b) whisk
- c) break
- d) flatten

- a) slice
- b) mix
- c) carve
- d) pour

- a) slice
- b) mash
- stir
- d) sprinkle









a) pour

b) chop

c) whisk

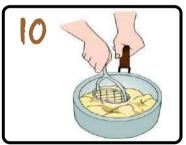
d) carve

- a) stir
- b) knead
- c) flatten
- d) slice

- a) break
- b) grate
- c) mix
- d) squeeze

- a) peel
- b) sprinkle
- c) drain
- d) mash









- a) break
- b) mix
- c) grate
- d) sprinkle
- a) mash
- b) peel
- c) drain d) flatten

- a) pour
- b) chop
- c) whisk
- d) carve

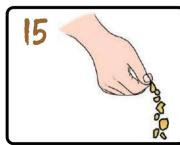
- stir
- c) slice

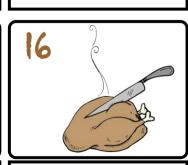
b) knead

d) squeeze









a) stir

b) flatten

- c) chop
- d) whisk

- a) squeeze
- b) peel
- c) drain
- d) mix

- a) break
- b) slice
- c) sprinkle
- d) mash

- a) carve
- b) pour
- c) grate
- d) knead
- Copyright © 22/10/2017 englishwsheets.com. All rights reserved.

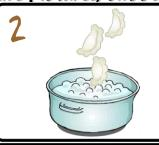
COOKING VERBS MULTIPLE CHOICE TEST 2 Look at the pictures, choose and circle the correct option.






b) crush c) open

d) fry



- a) toast
- b) boil
- c) blend

d) wash



- a) taste
- b) add
- c) roast

d) clean

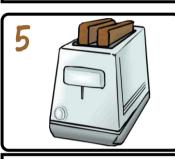


a) bake

b) grill

c) serve

d) sift



a) roast

b) blend

c) toast

d) open



a) bake

b) grill

c) crush

d) clean



a) fry

b) serve

c) steam

d) sift



a) taste

b) roast

add

d) wash



a) roast

b) grill

c) wash

d) serve



add

b) bake

c) taste

d) wash



a) fry

b) blend

c) toast

d) clean




a) boil

b) crush

c) steam

d) sift



a) bake

b) steam

c) clean

d) add




a) taste

b) fry

c) open

d) serve



a) sift

b) boil

c) grill

d) crush



a) roast

b) toast

c) blend


d) wash

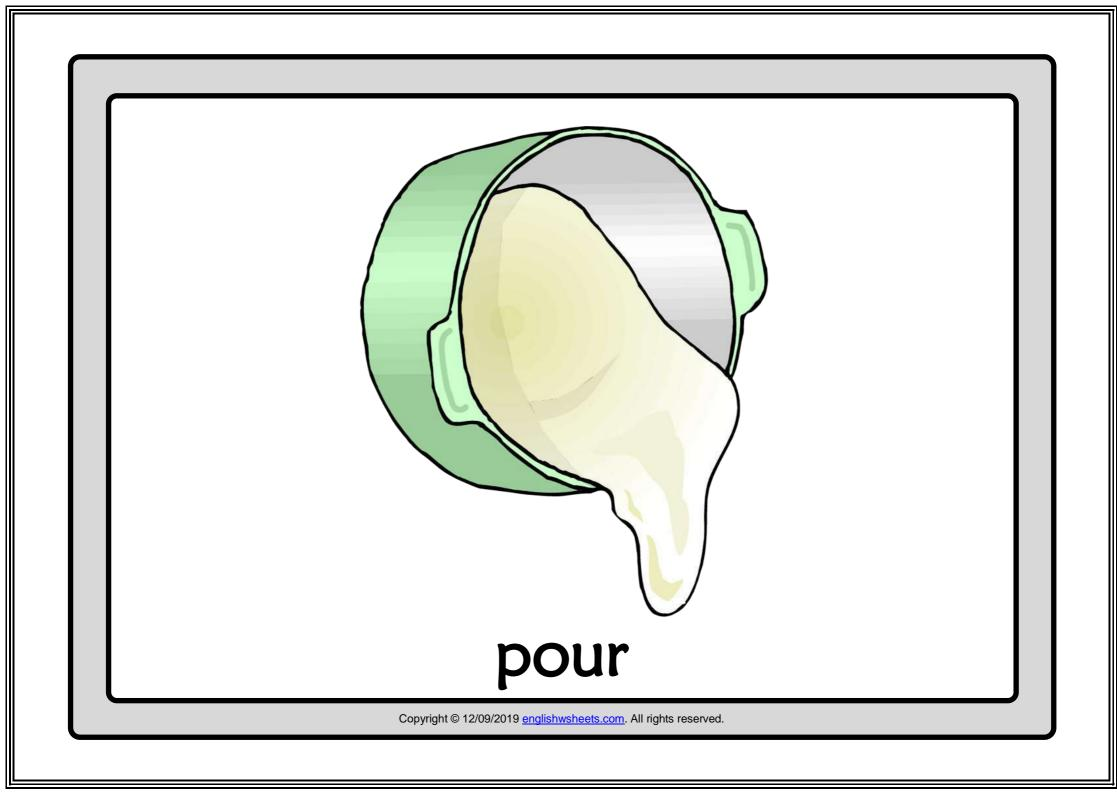
Copyright © 22/10/2017 englishwsheets.com. All rights reserved.

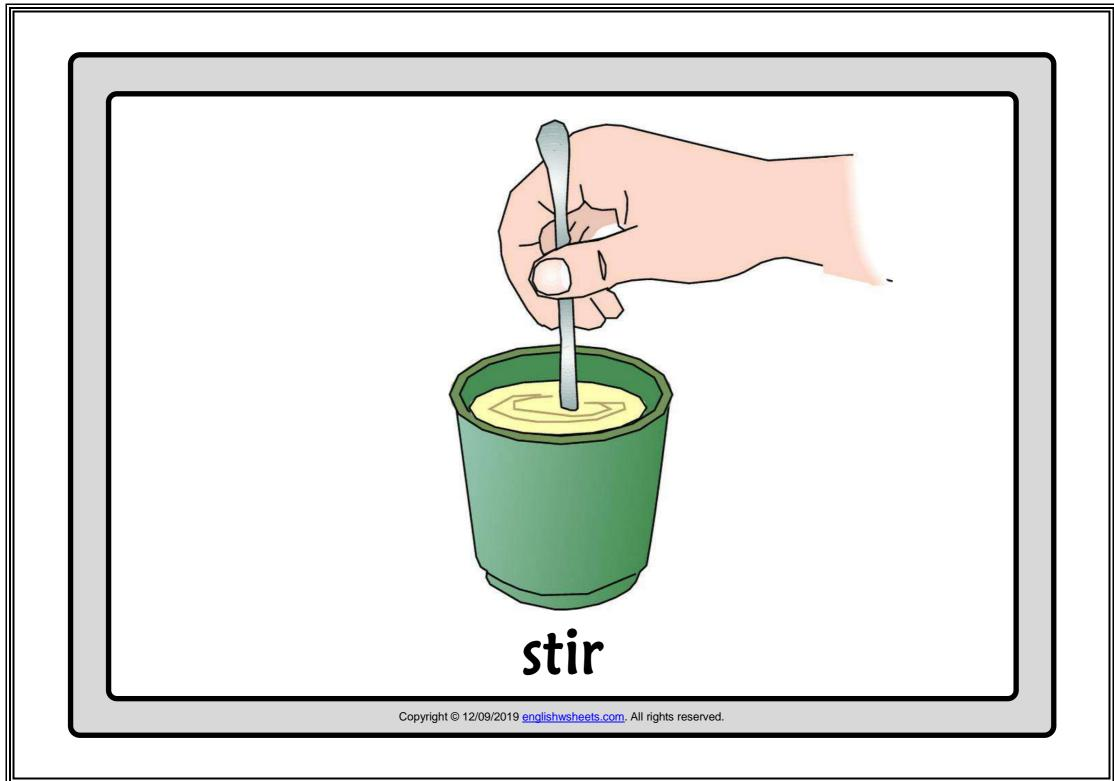
COOKING VERBS MULTIPLE CHOICE TESTS ANSWER KEY

TEST 1	
1) b	1 1) d
2) c	2) b
3) d	3) c
4) c	1 4) a
5) b	5) c
6) d	6) b
7) b	7) c
8) c	8) a
9) b	9) d
10) a	10) a
11) c	11) b
<mark>12)</mark> b	i 12) b
13) b	13) c
14) a	14) c
15) c	1 1 15) a
16) a	16) d

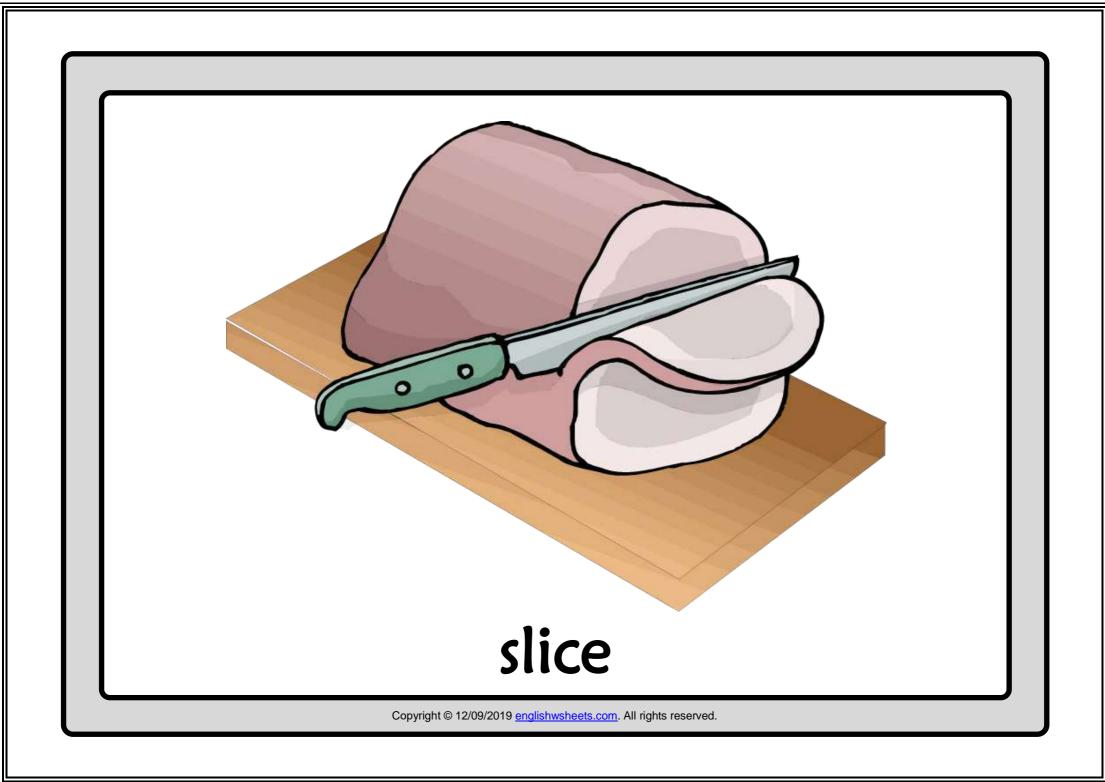


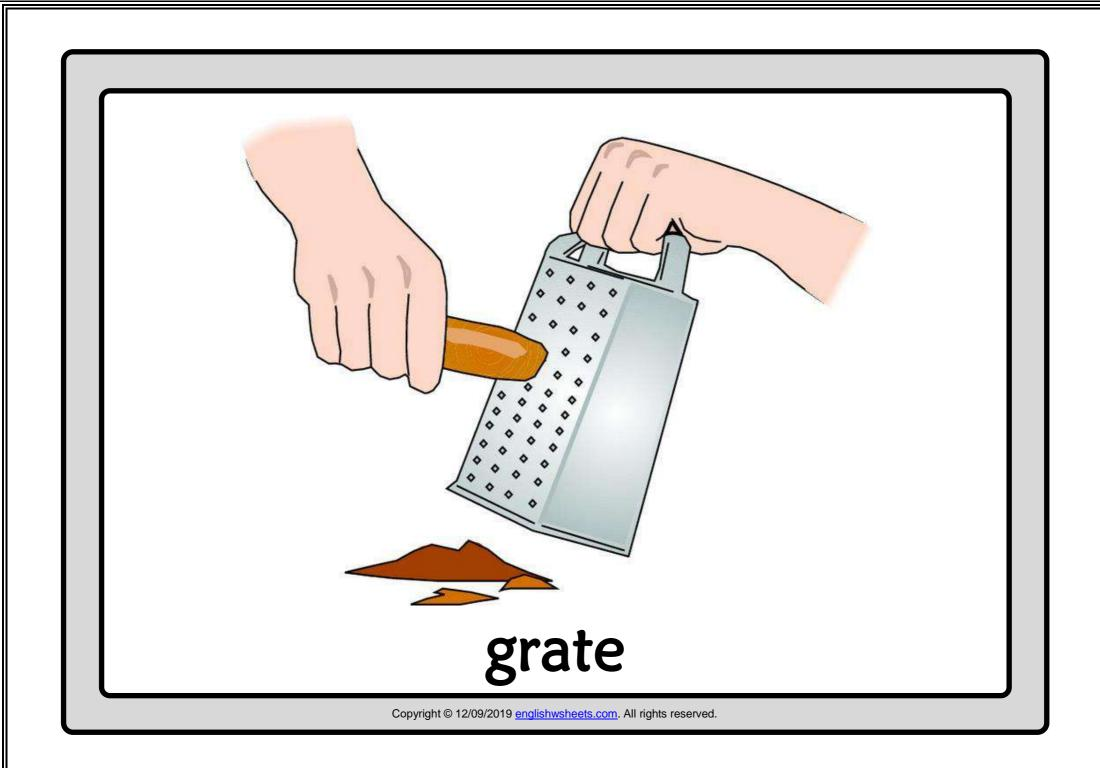


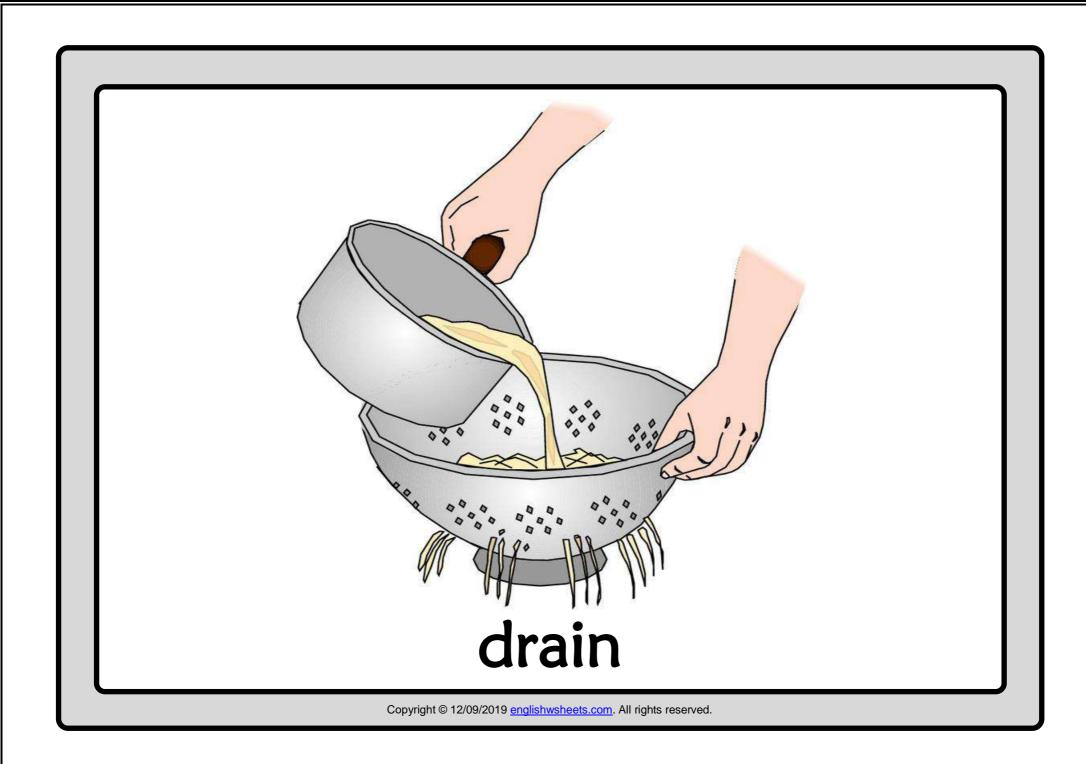




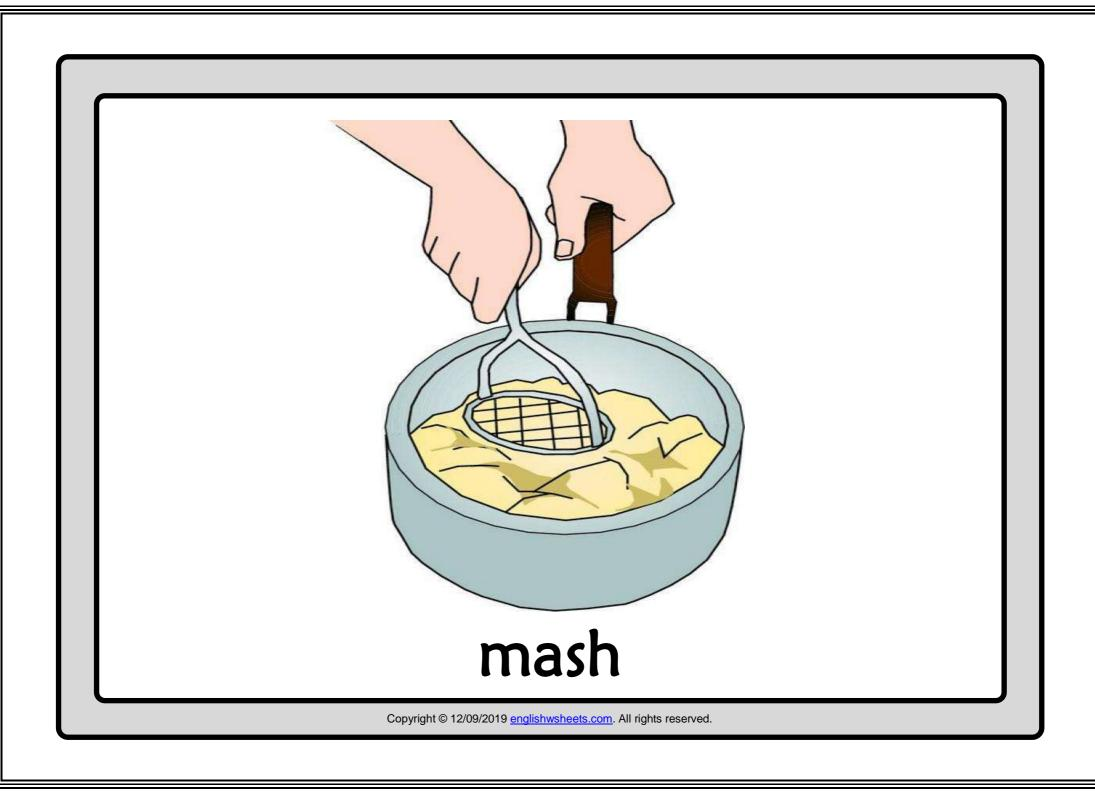




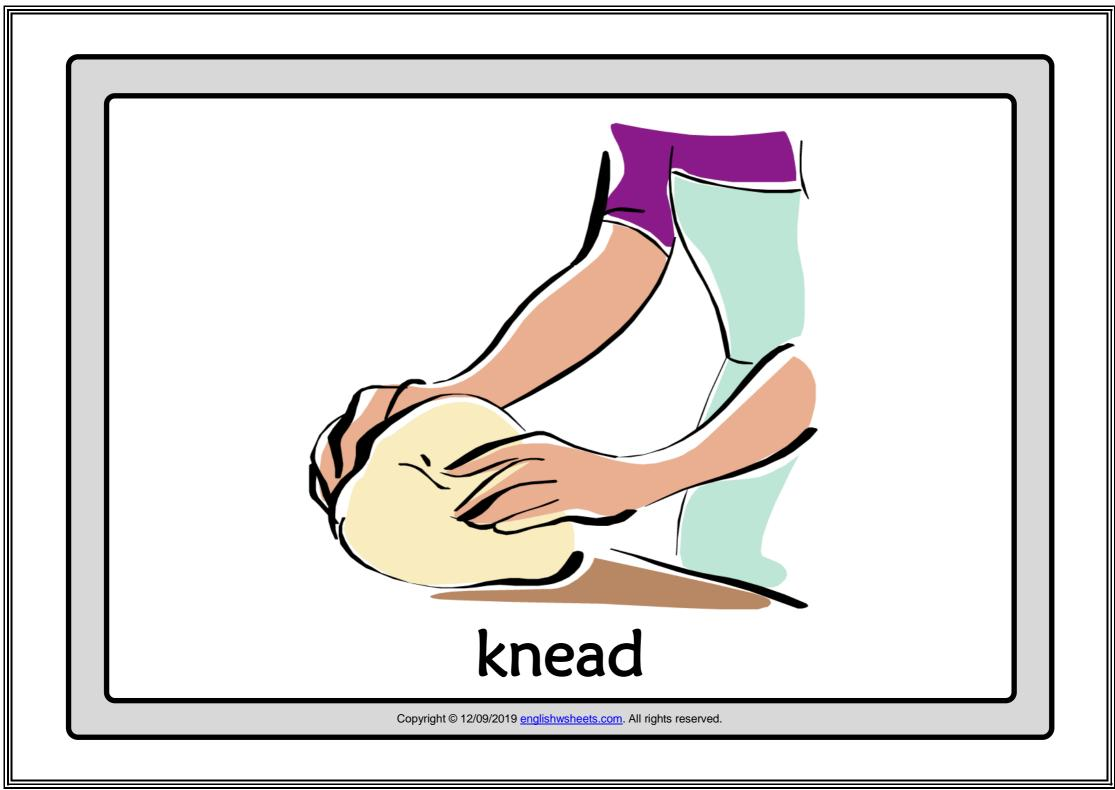





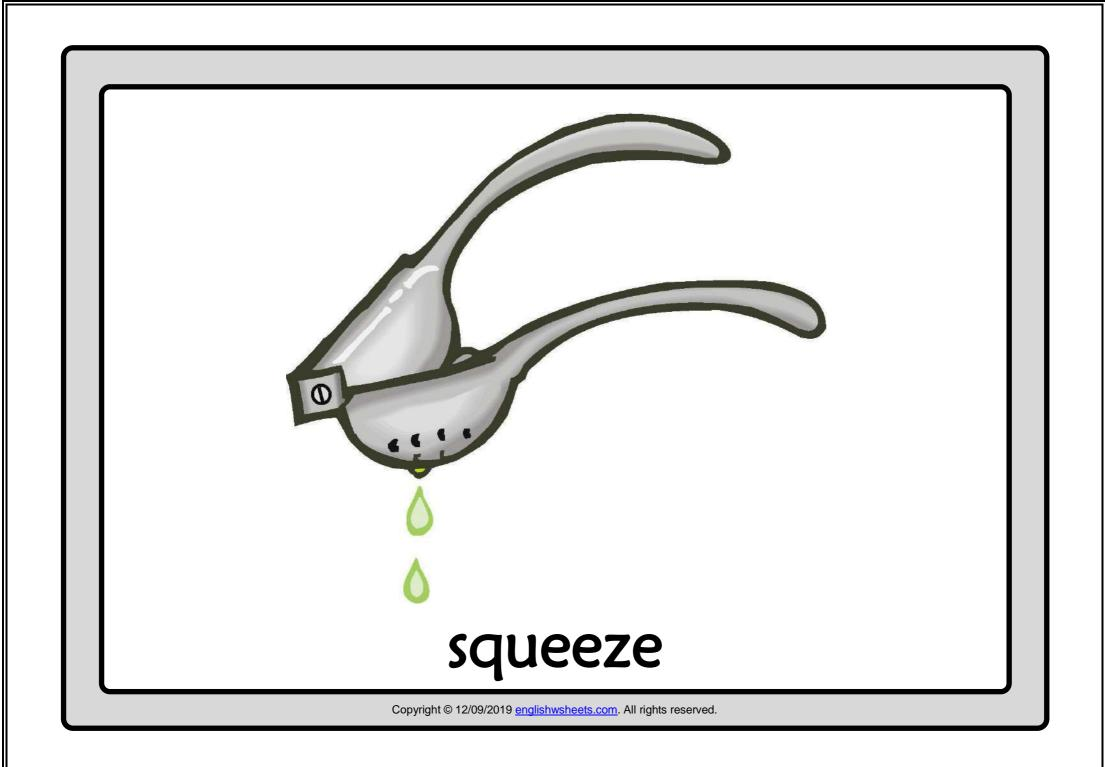





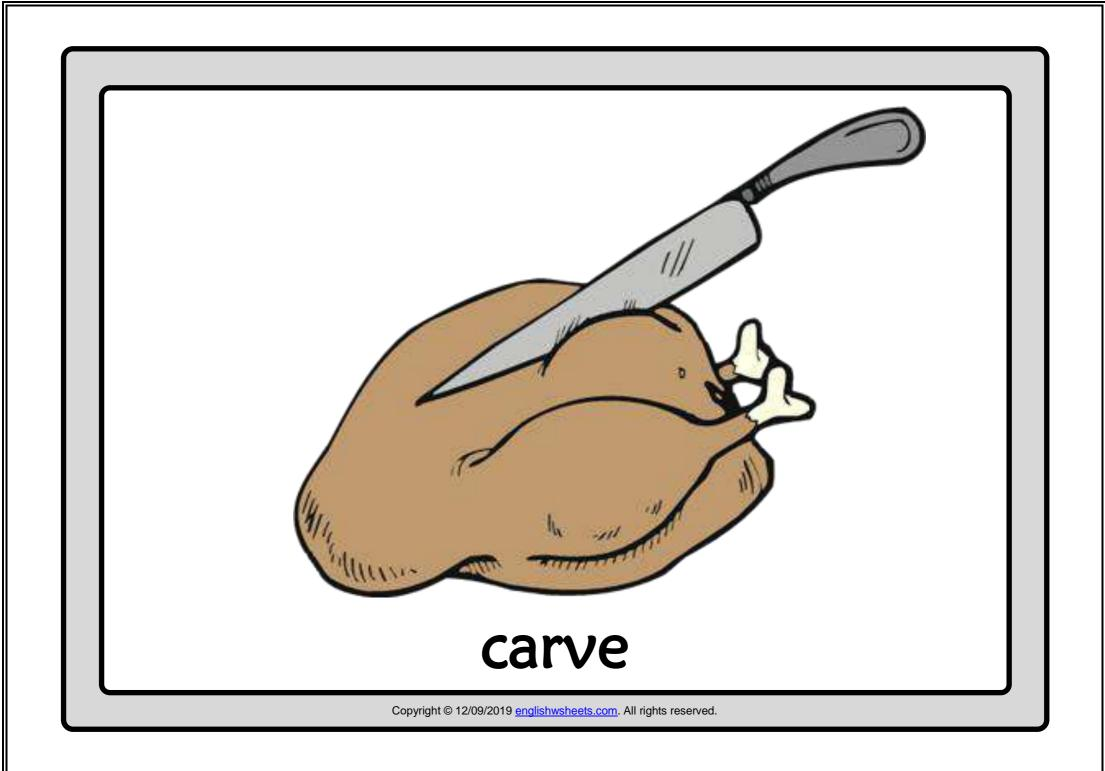



















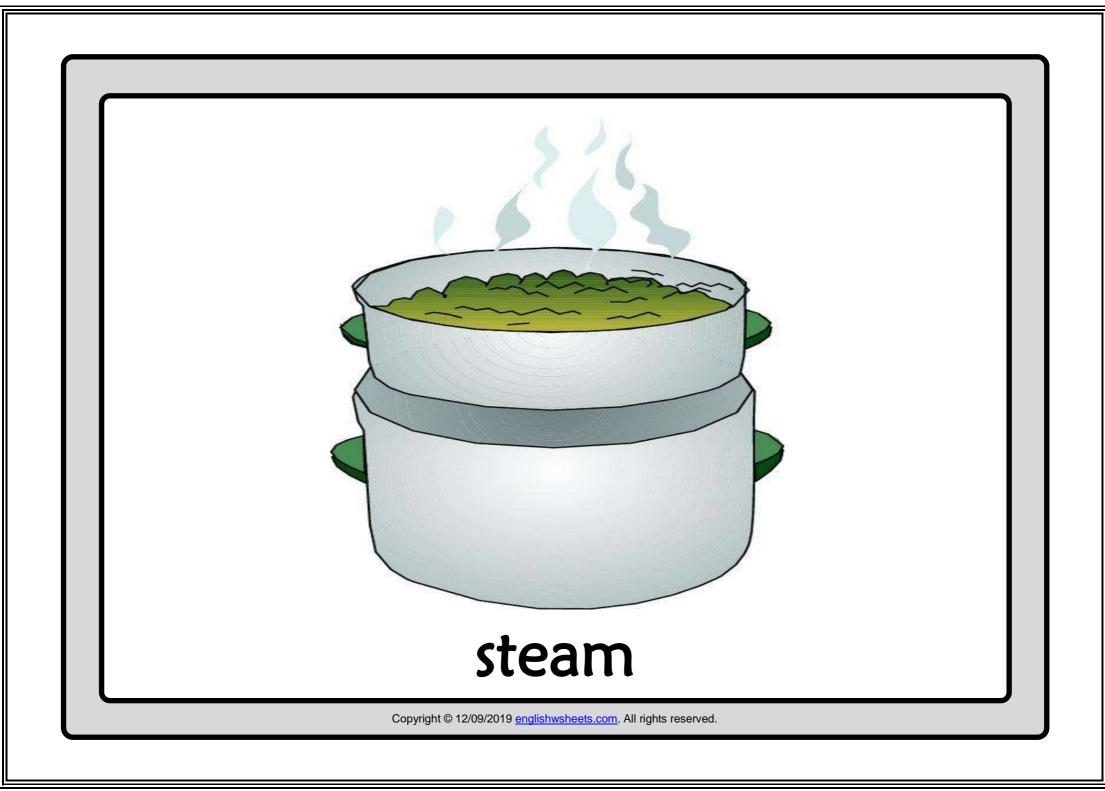













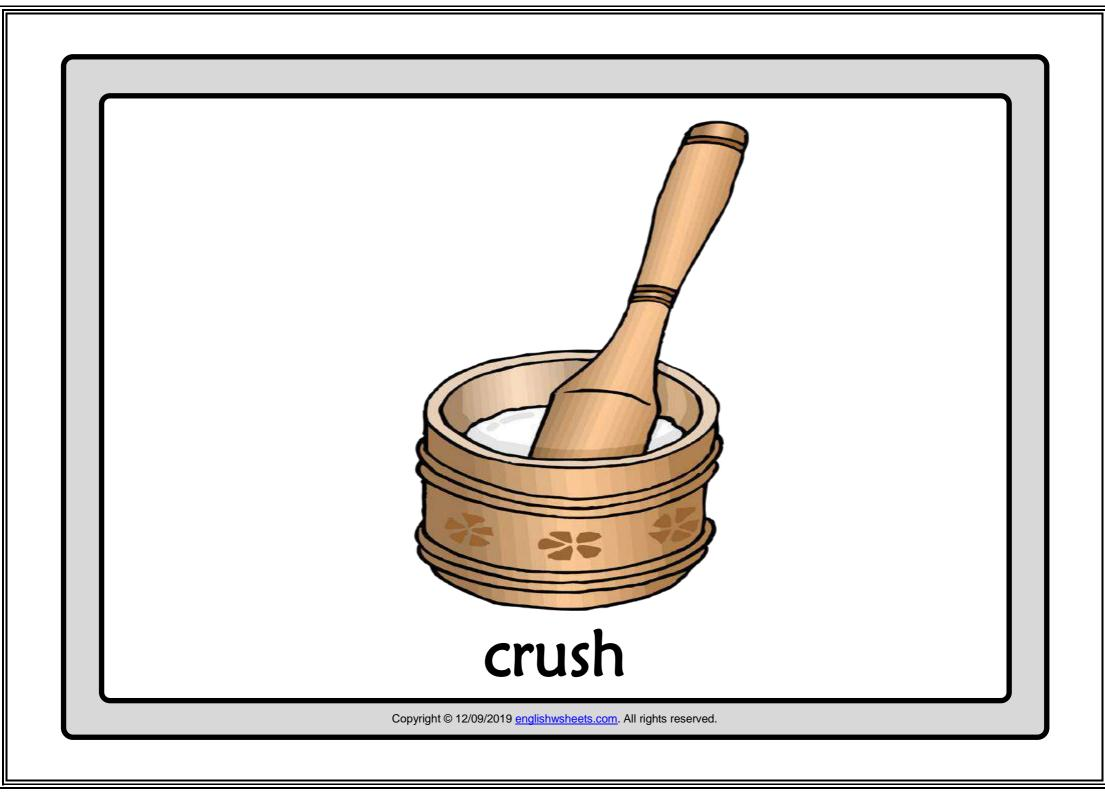


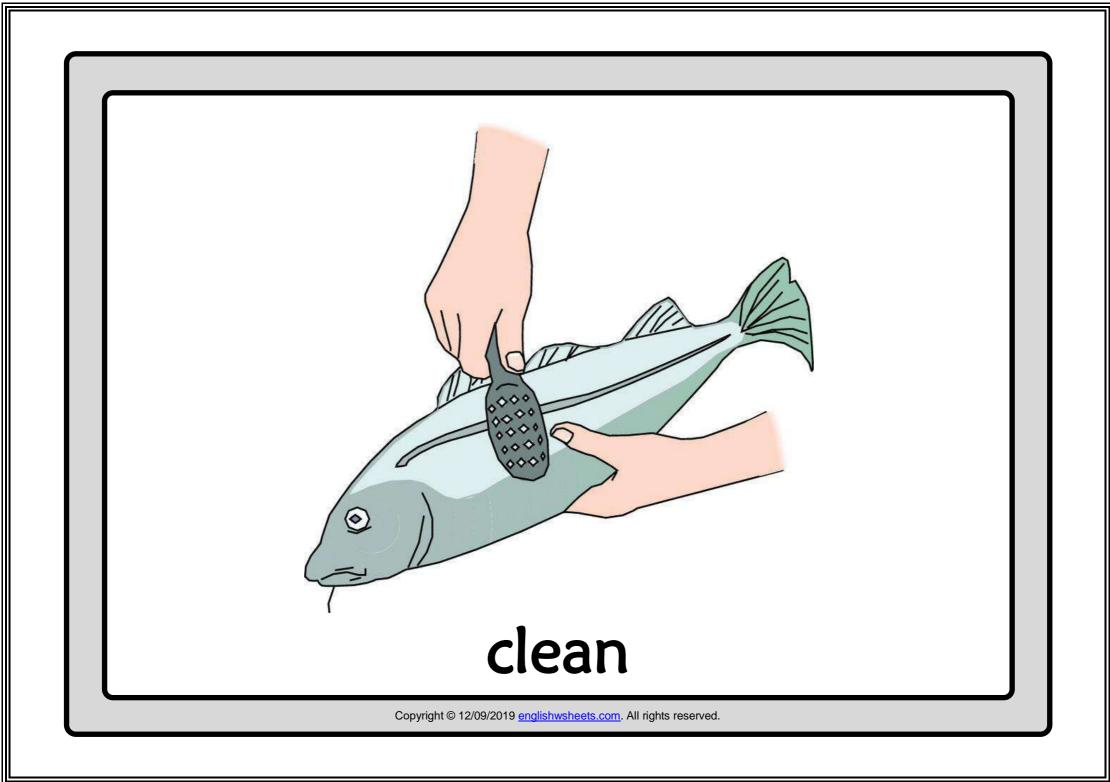


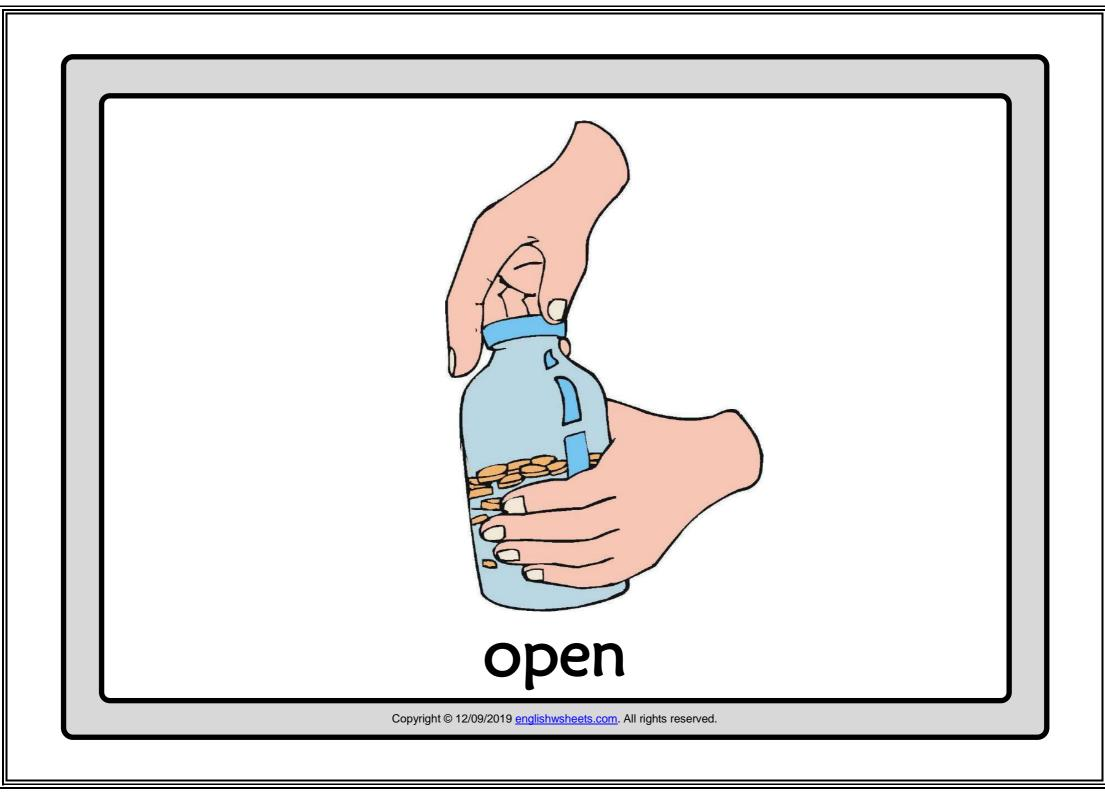








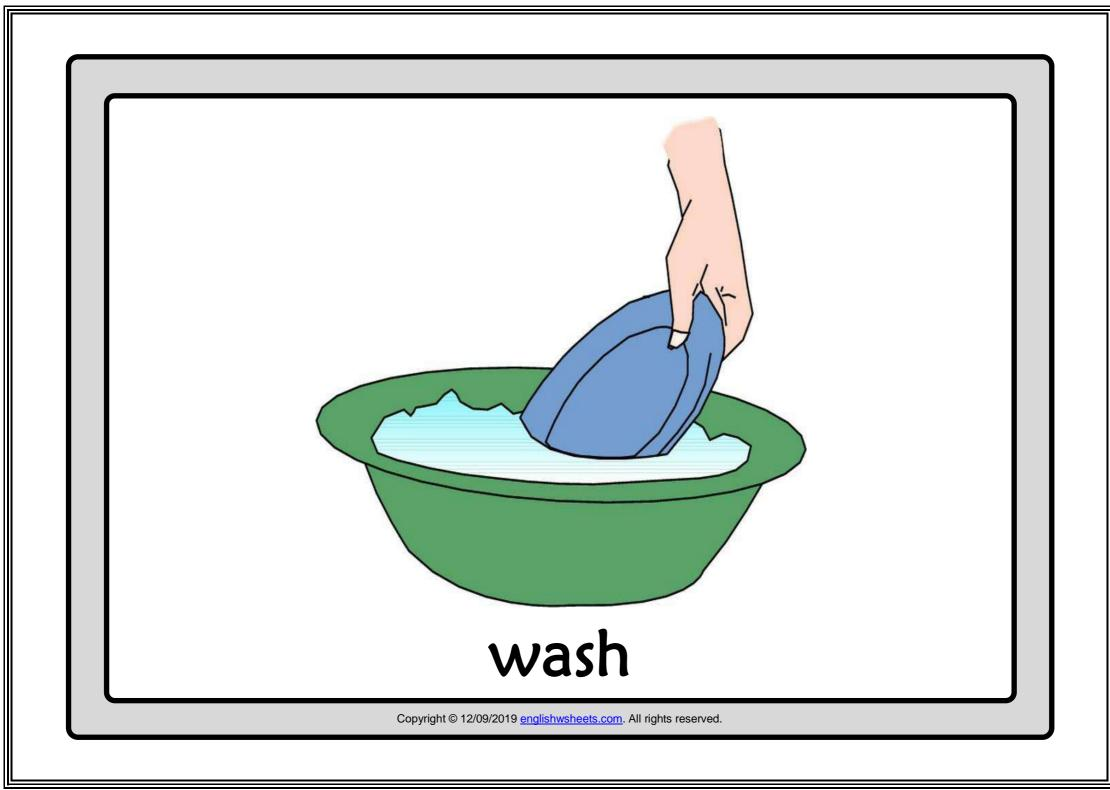


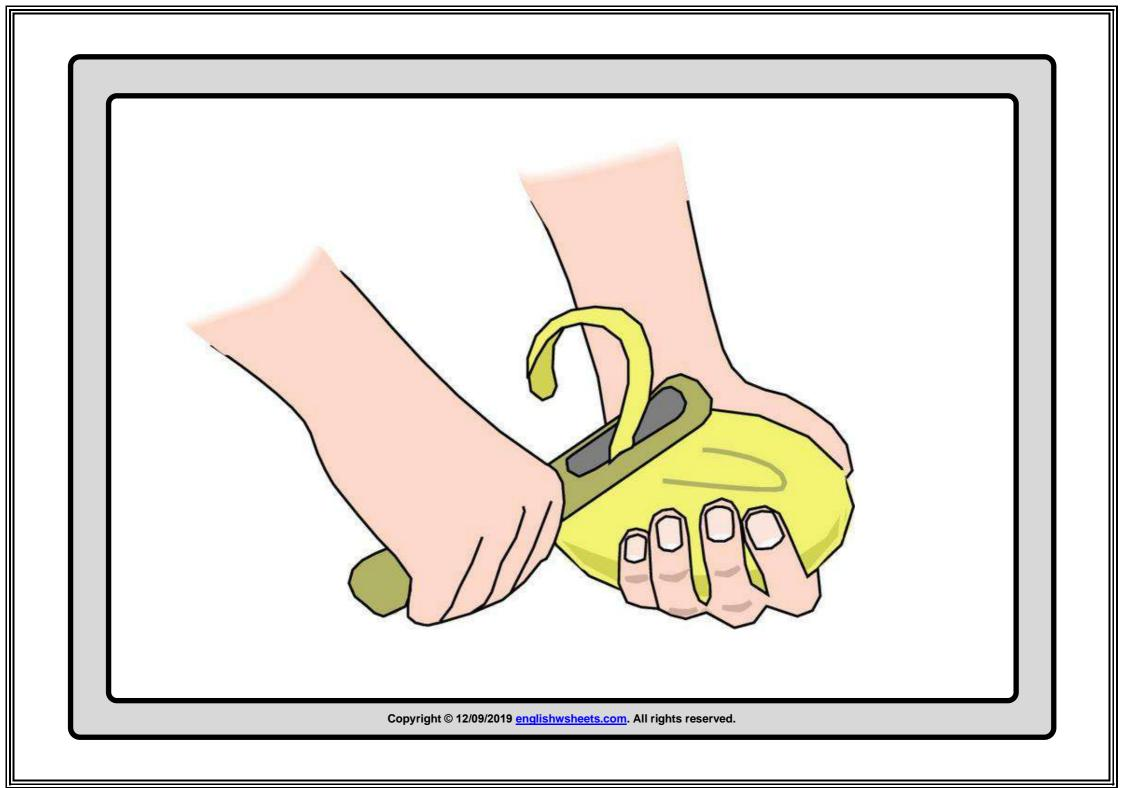


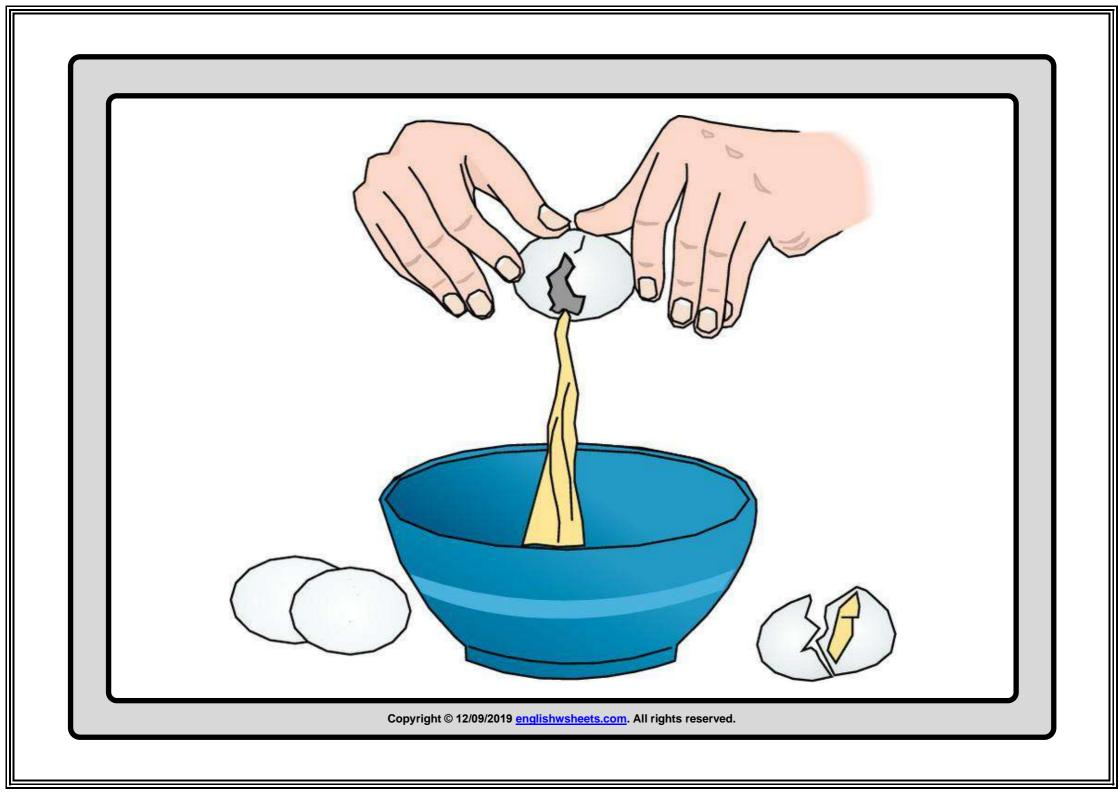


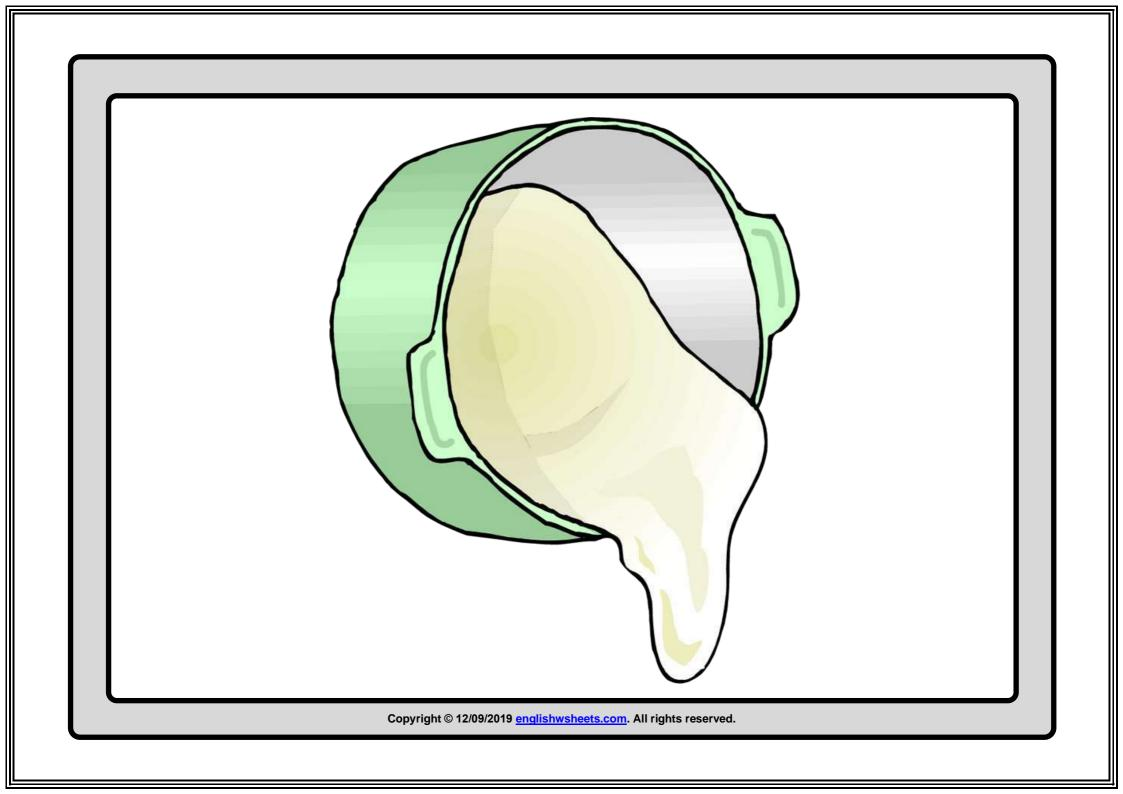
sift

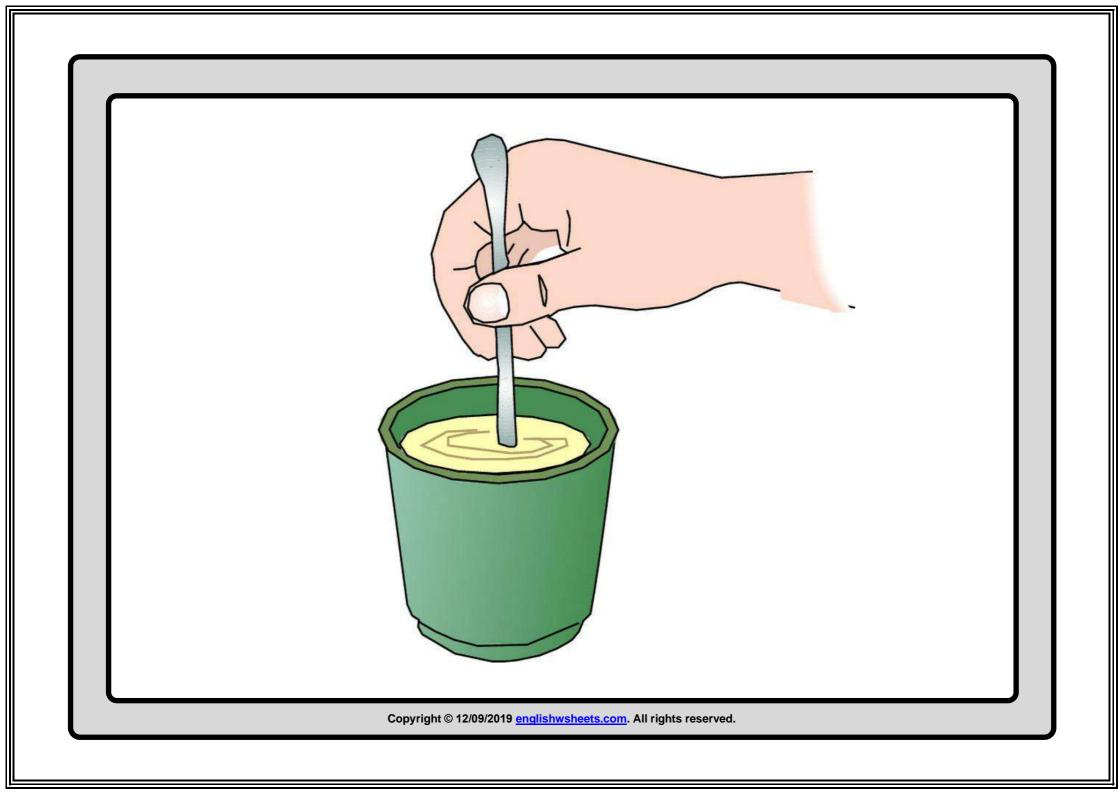
Copyright © 12/09/2019 englishwsheets.com. All rights reserved.



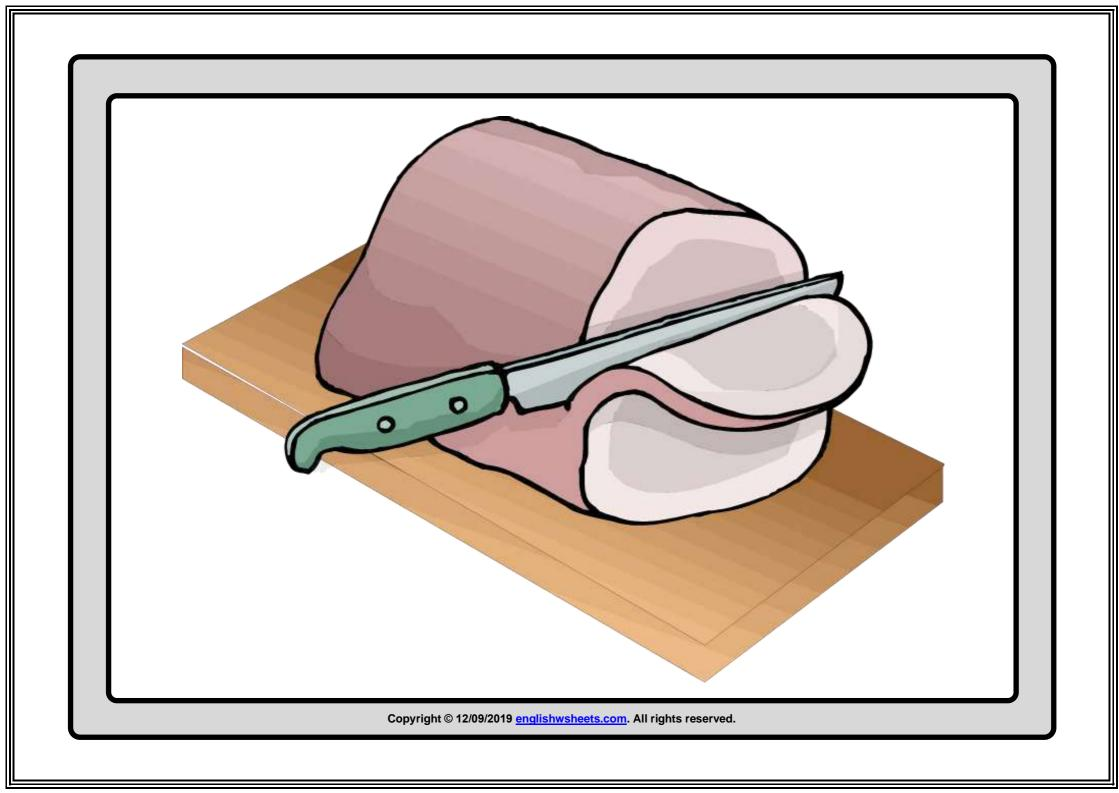





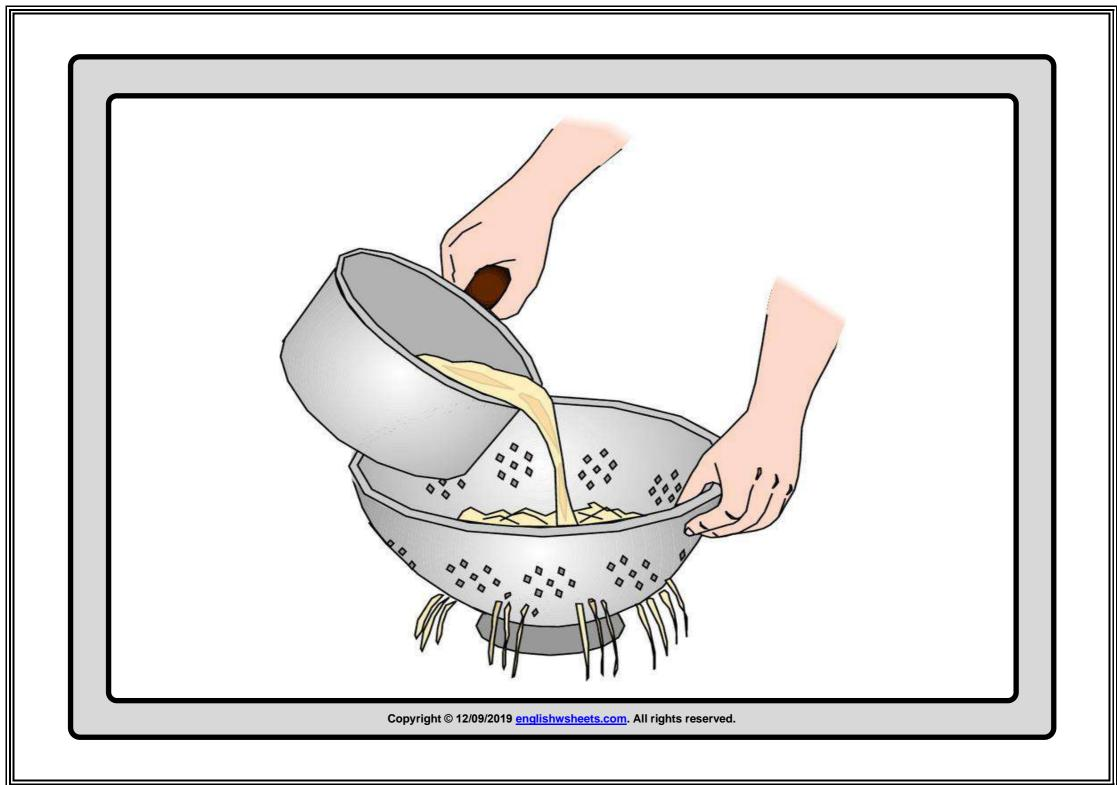


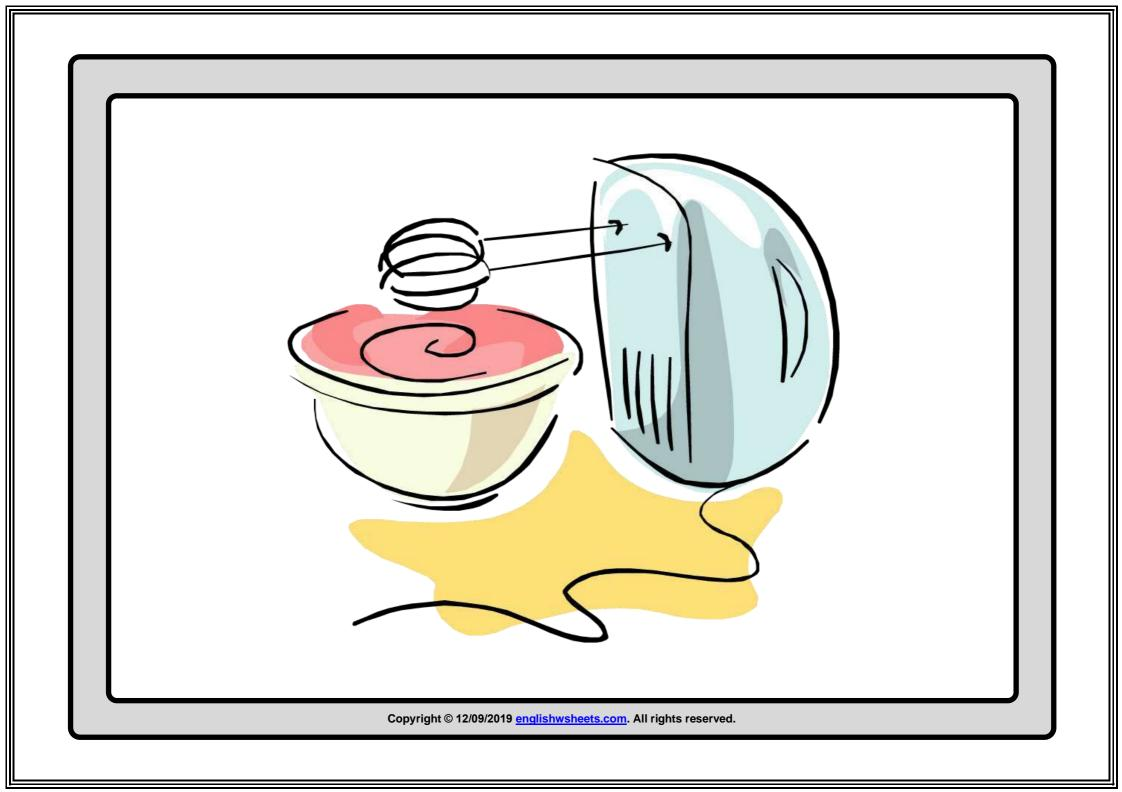


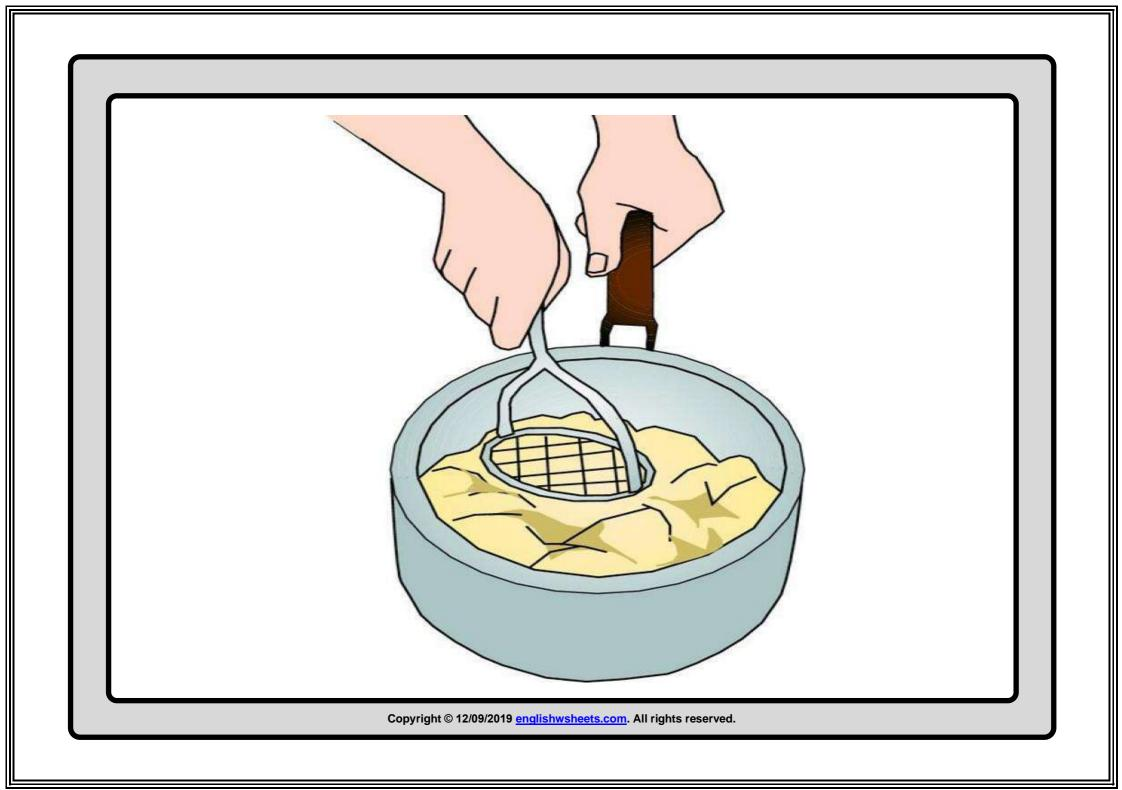


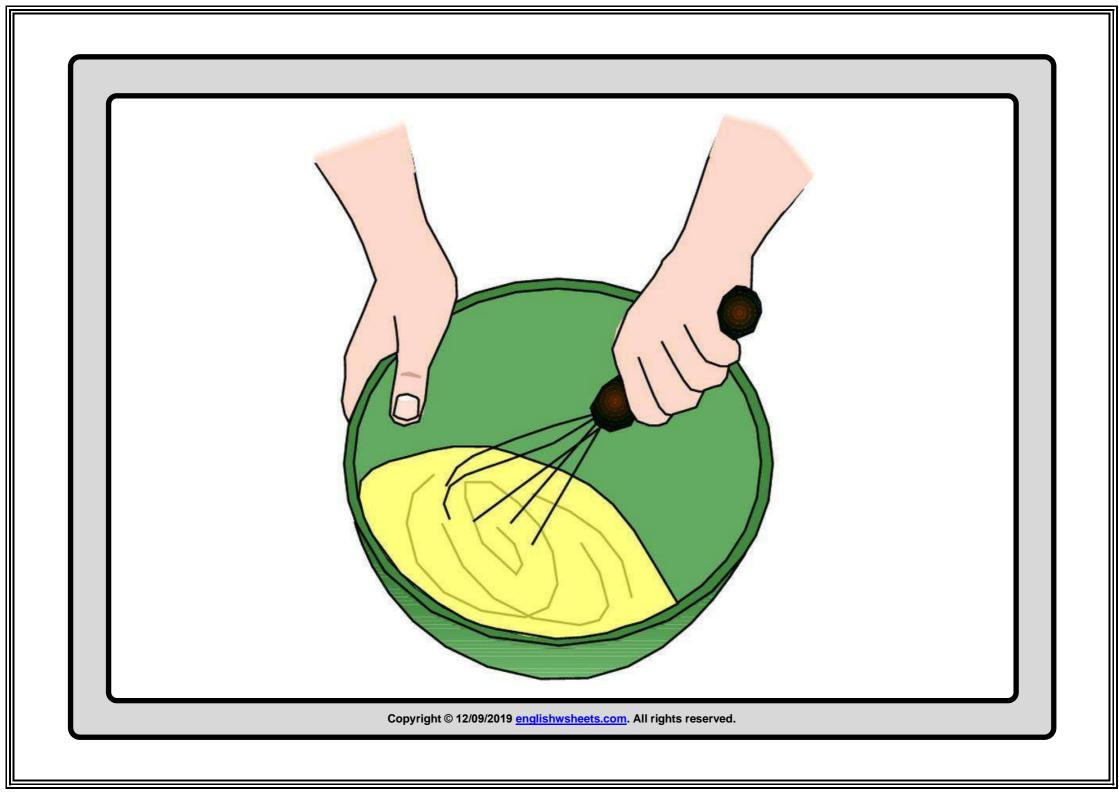


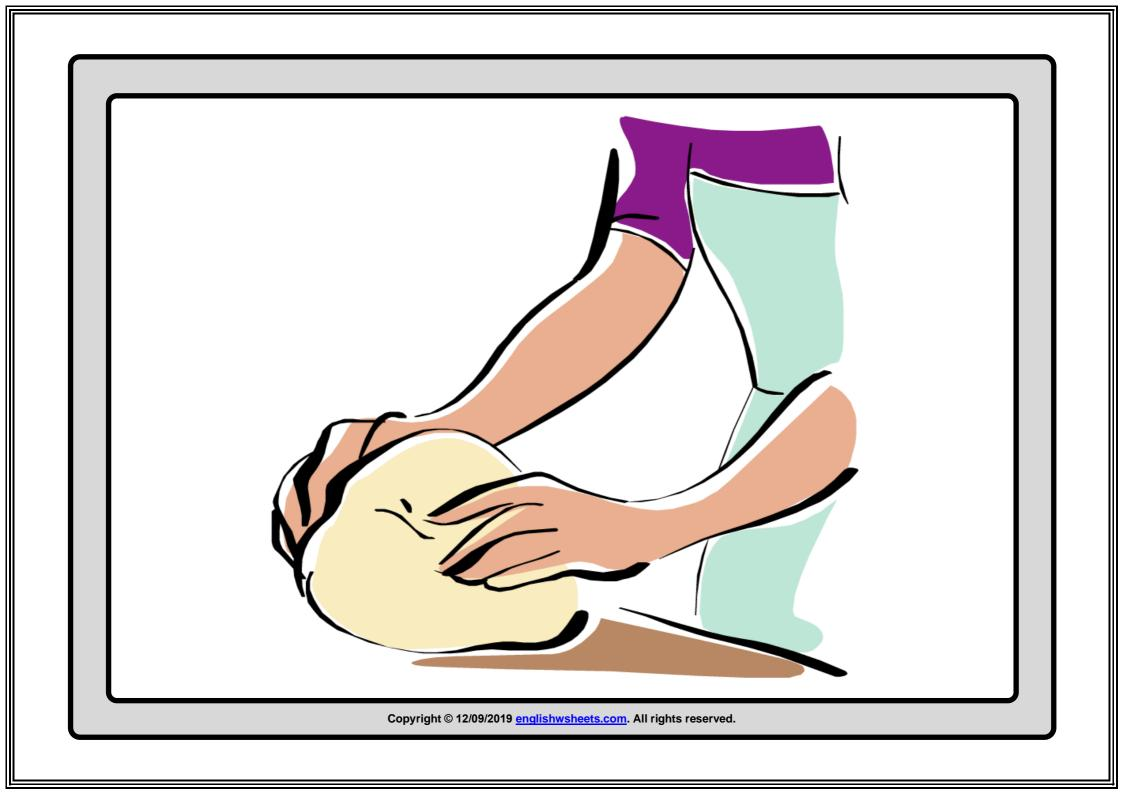




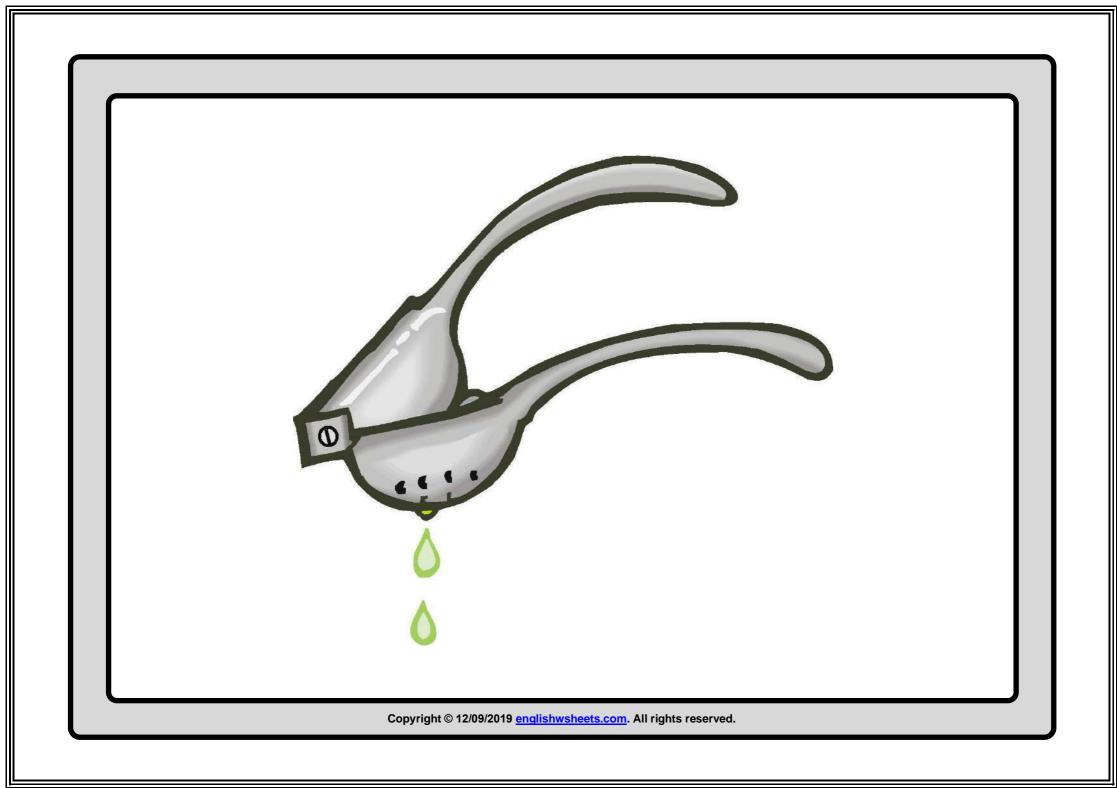





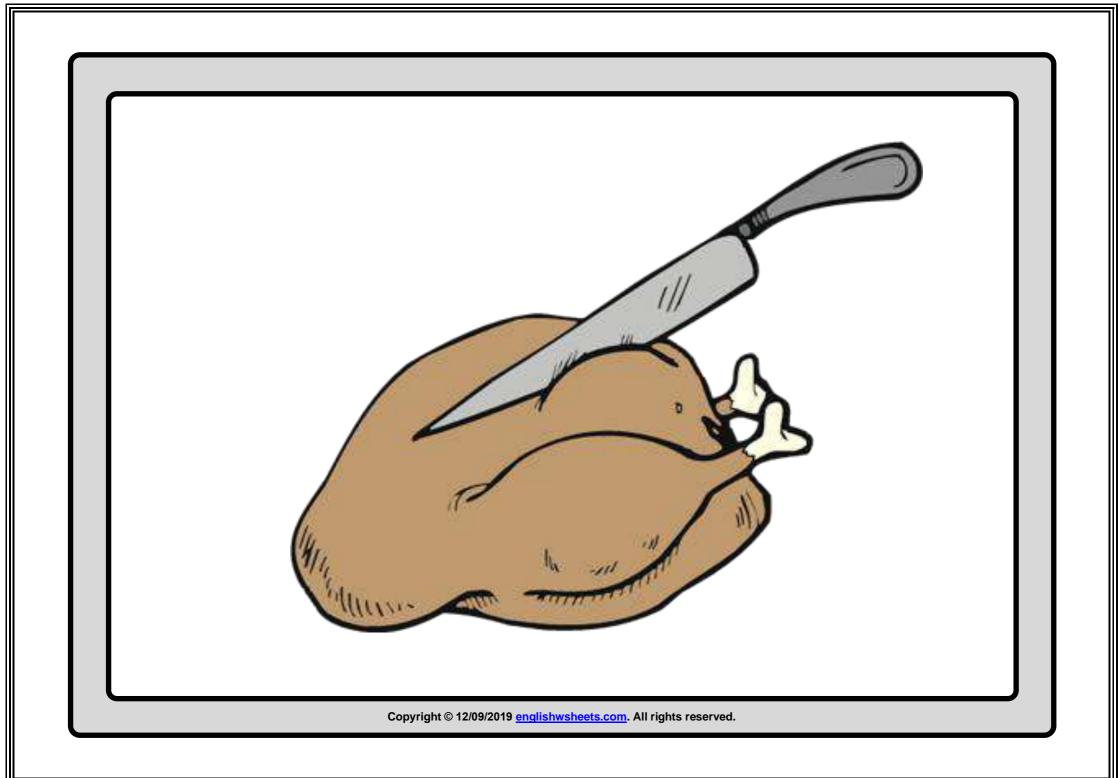






























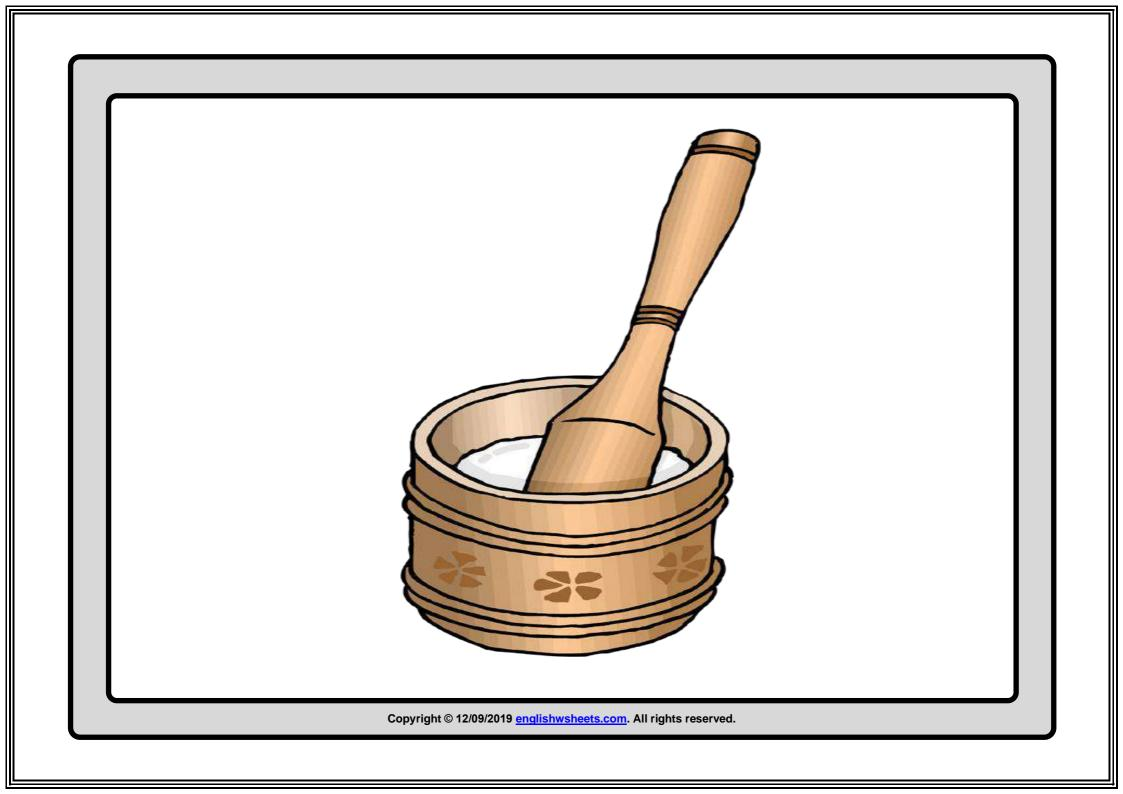


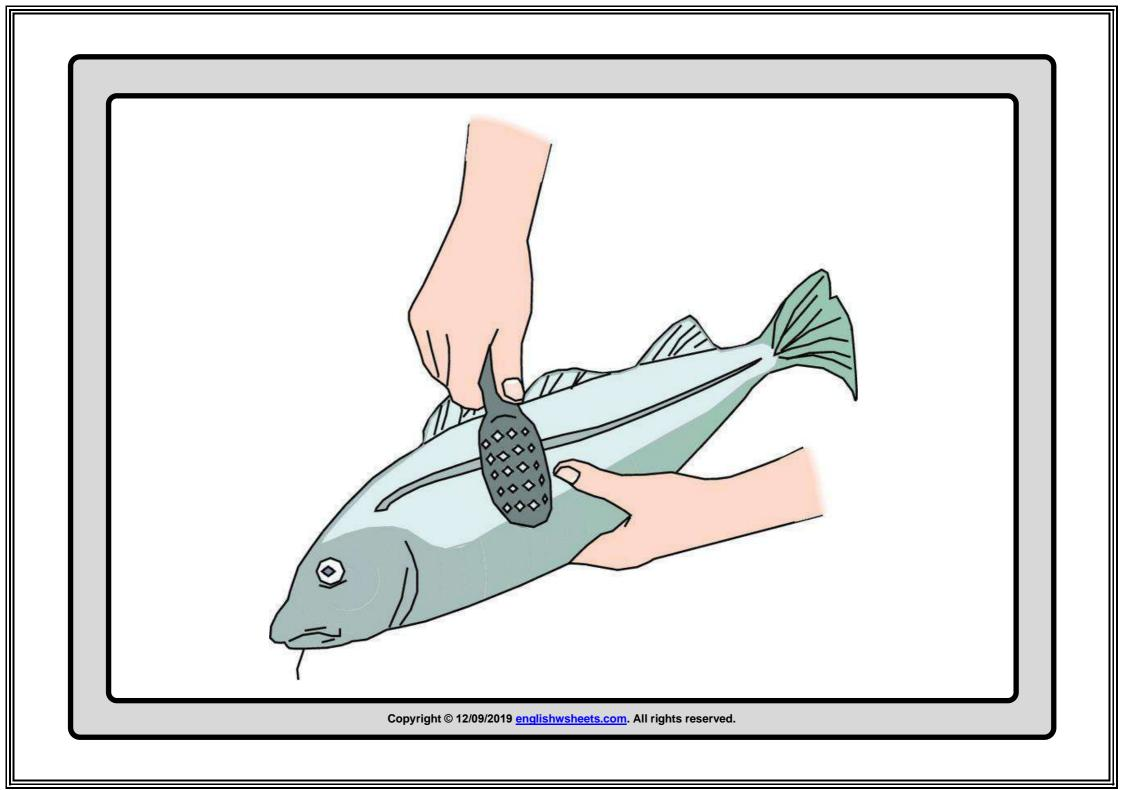


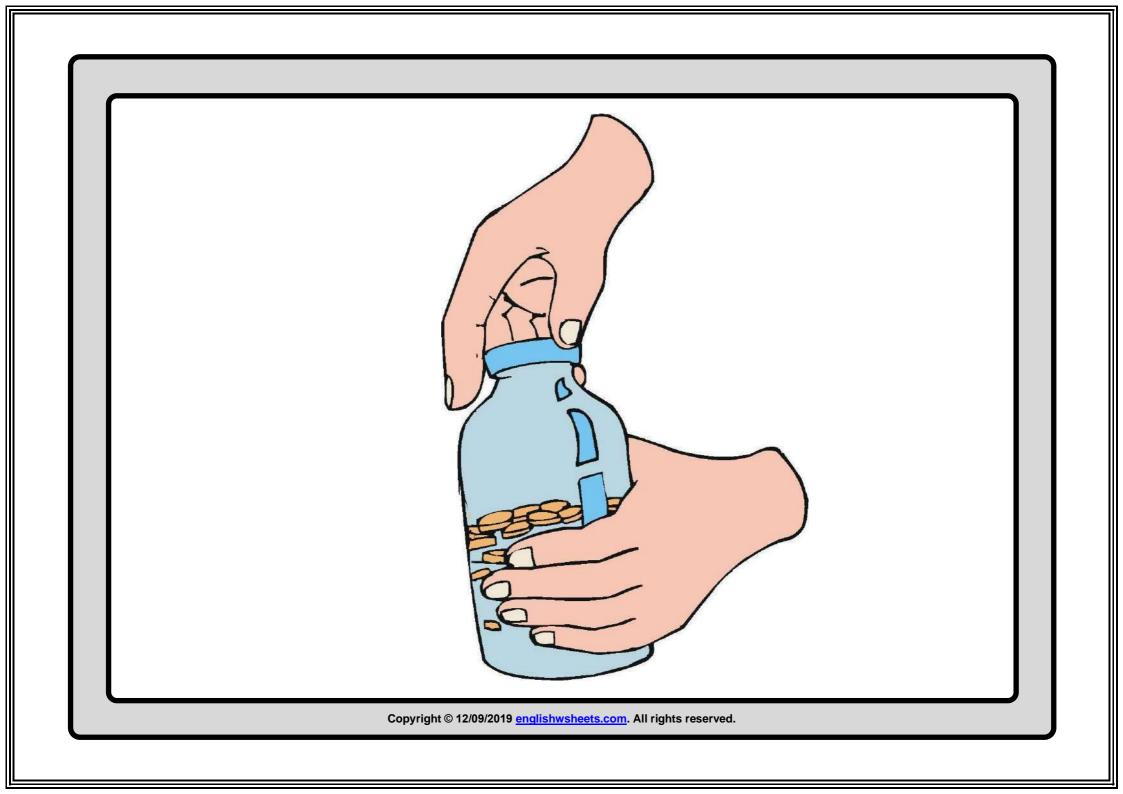




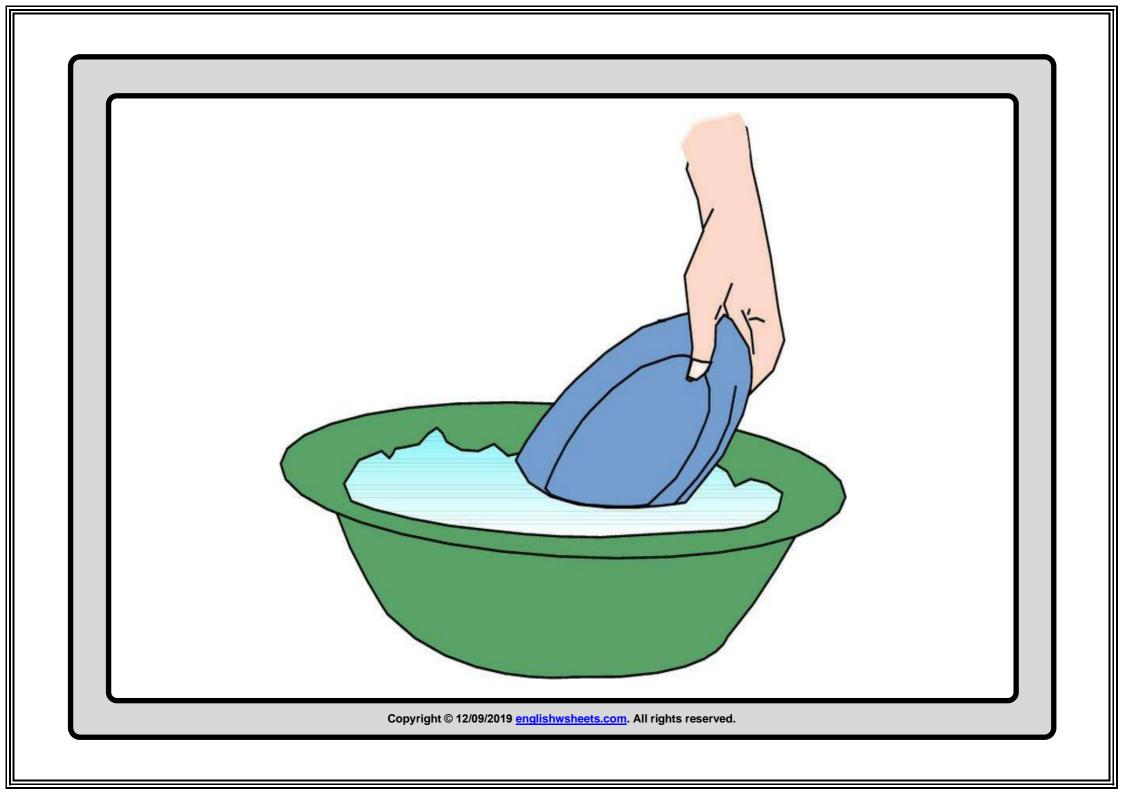





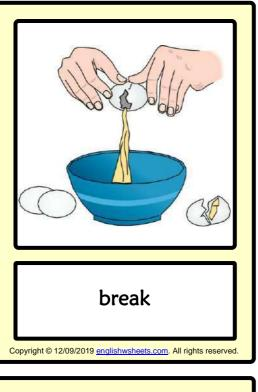


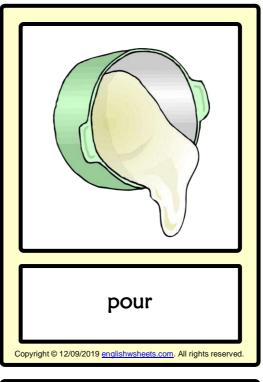


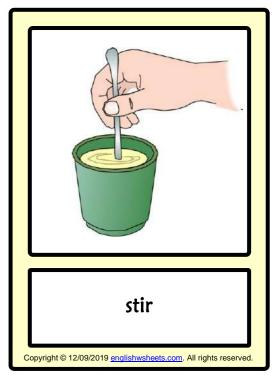





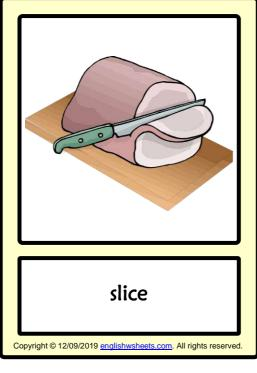















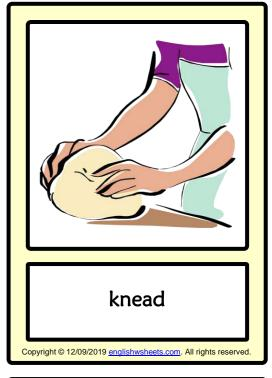




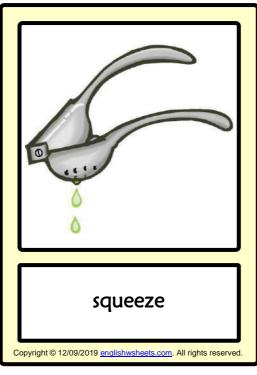





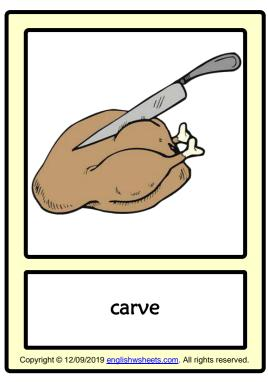































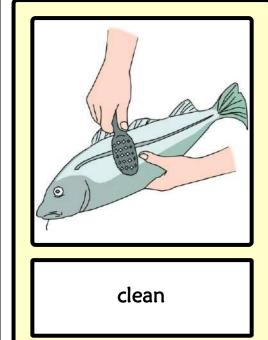


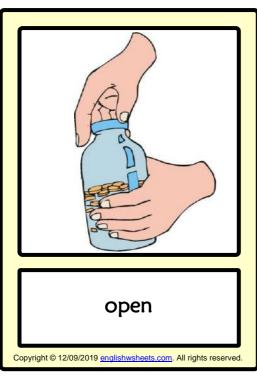









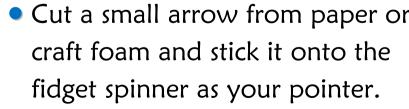






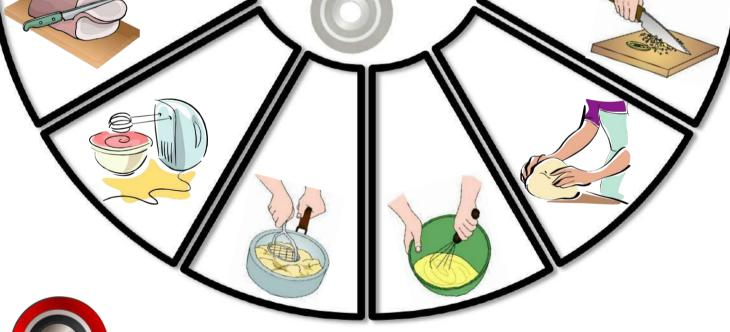


COOKING VERBS FIDGET SPINNER GAME Cut a small arrow from paper or



- Place the fidget spinner in the middle of the vocabulary circle.
- Spin it and say the word quickly!

COOKING VERBS FIDGET SPINNER GAME



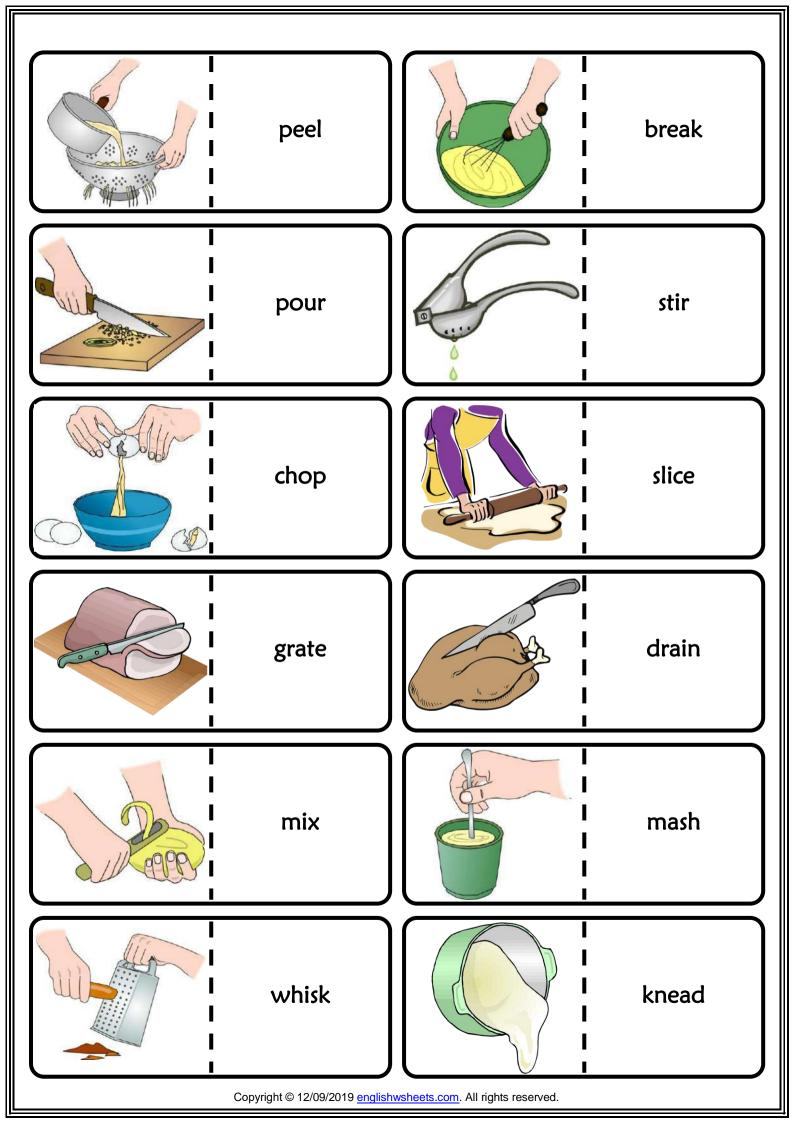
- Cut a small arrow from paper or craft foam and stick it onto the fidget spinner as your pointer.
- Place the fidget spinner in the middle of the vocabulary circle.
- Spin it and say the word quickly!

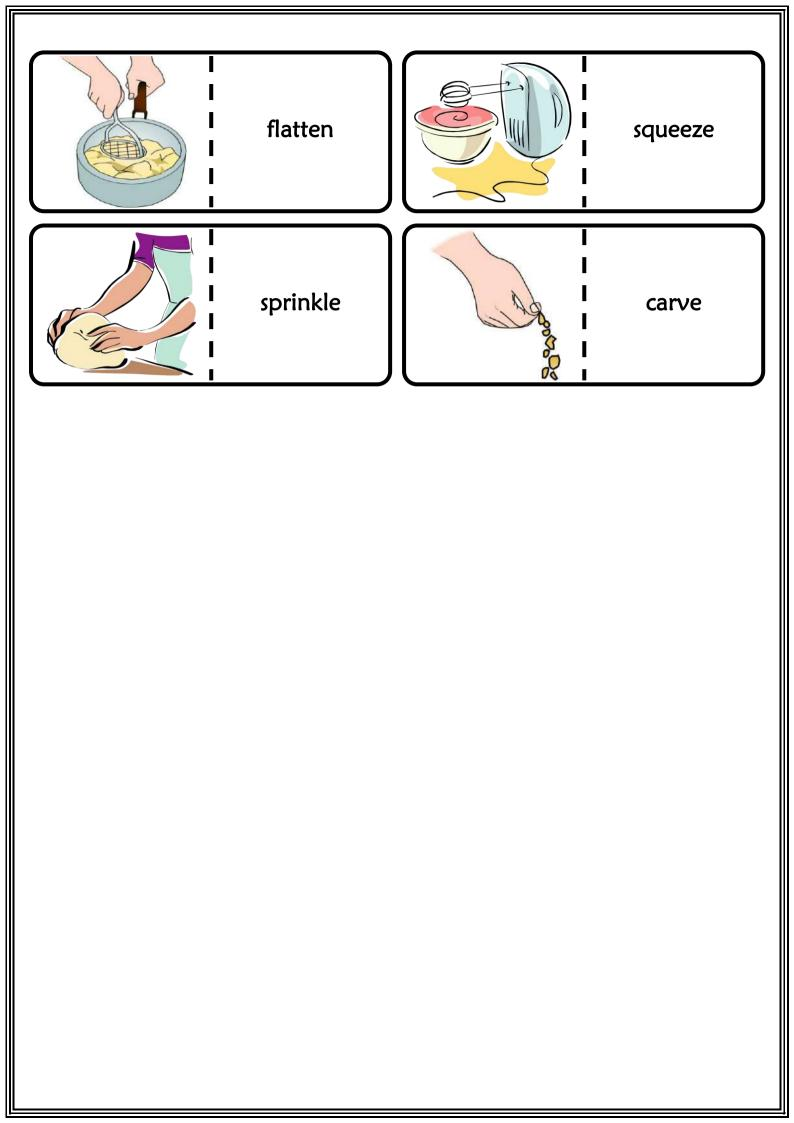
COOKING VERBS FIDGET SPINNER GAME Cut a small arrow from paper or

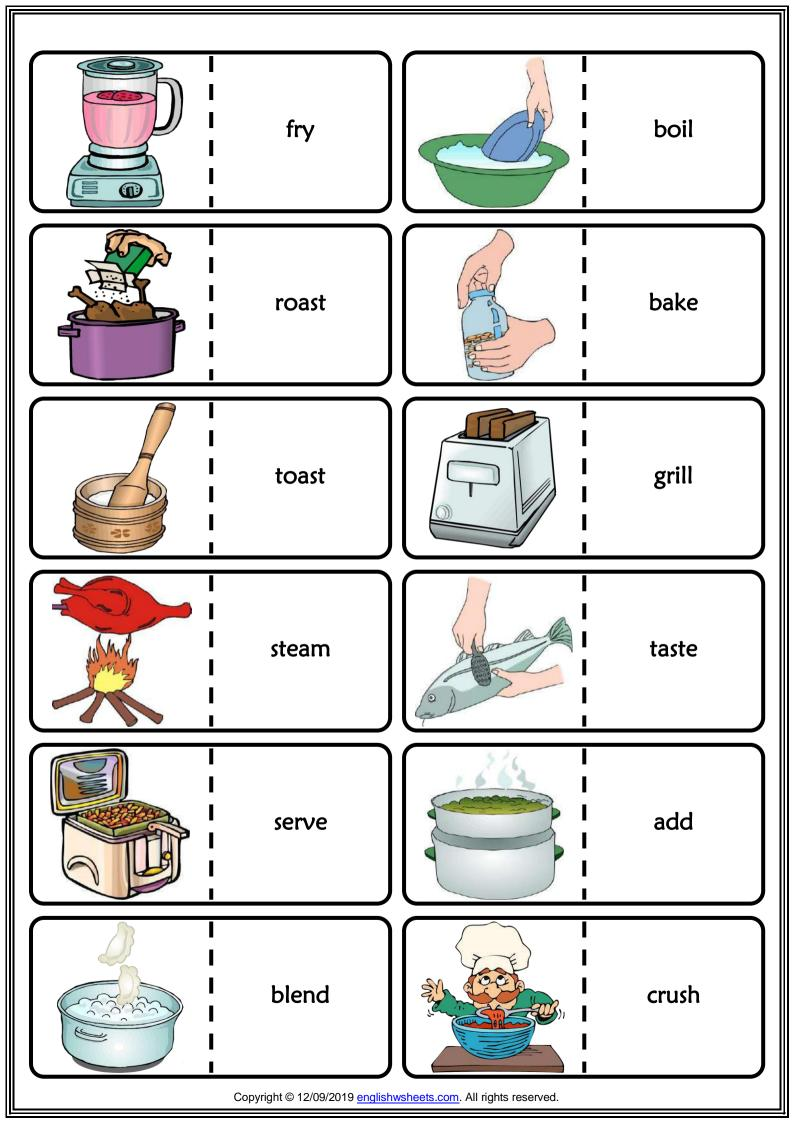
- Cut a small arrow from paper or craft foam and stick it onto the fidget spinner as your pointer.
- Place the fidget spinner in the middle of the vocabulary circle.
- Spin it and say the word quickly!

COOKING VERBS FIDGET SPINNER GAME Cut a small arrow from paper or craft foam and stick it onto the fidget spinner as your pointer. Place the fidget spinner in the middle of the vocabulary circle.

Spin it and say the word quickly!



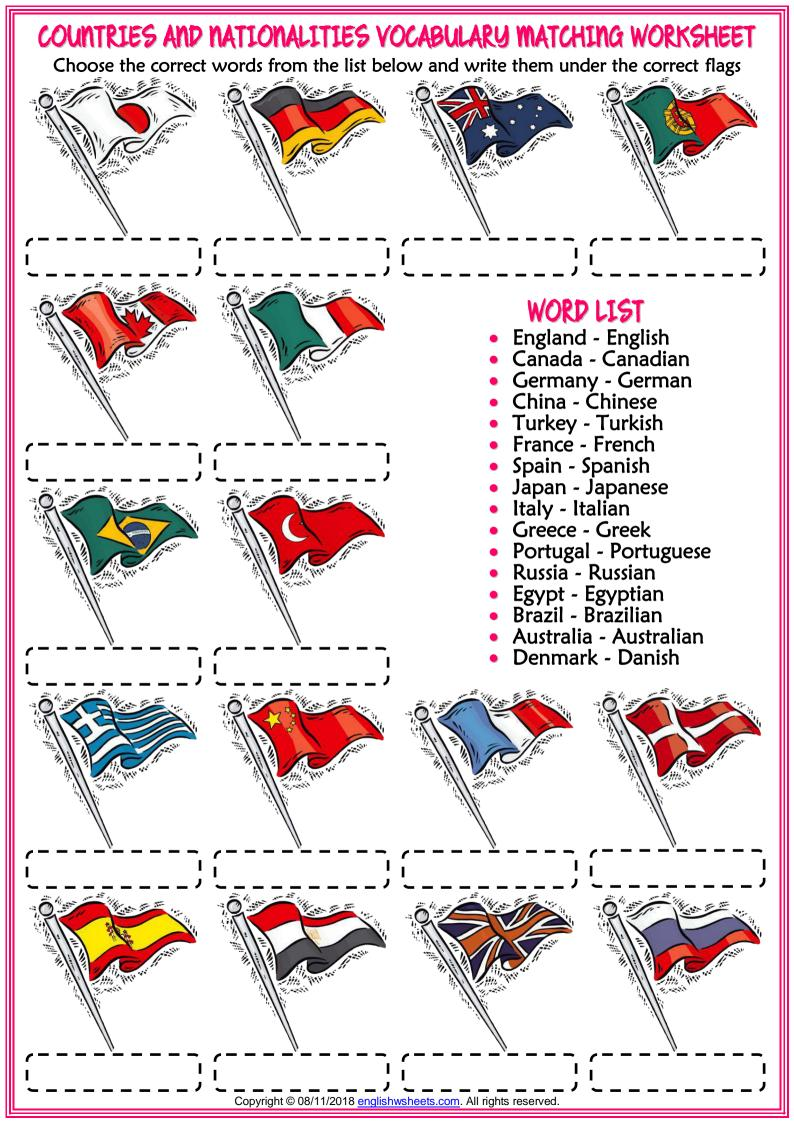


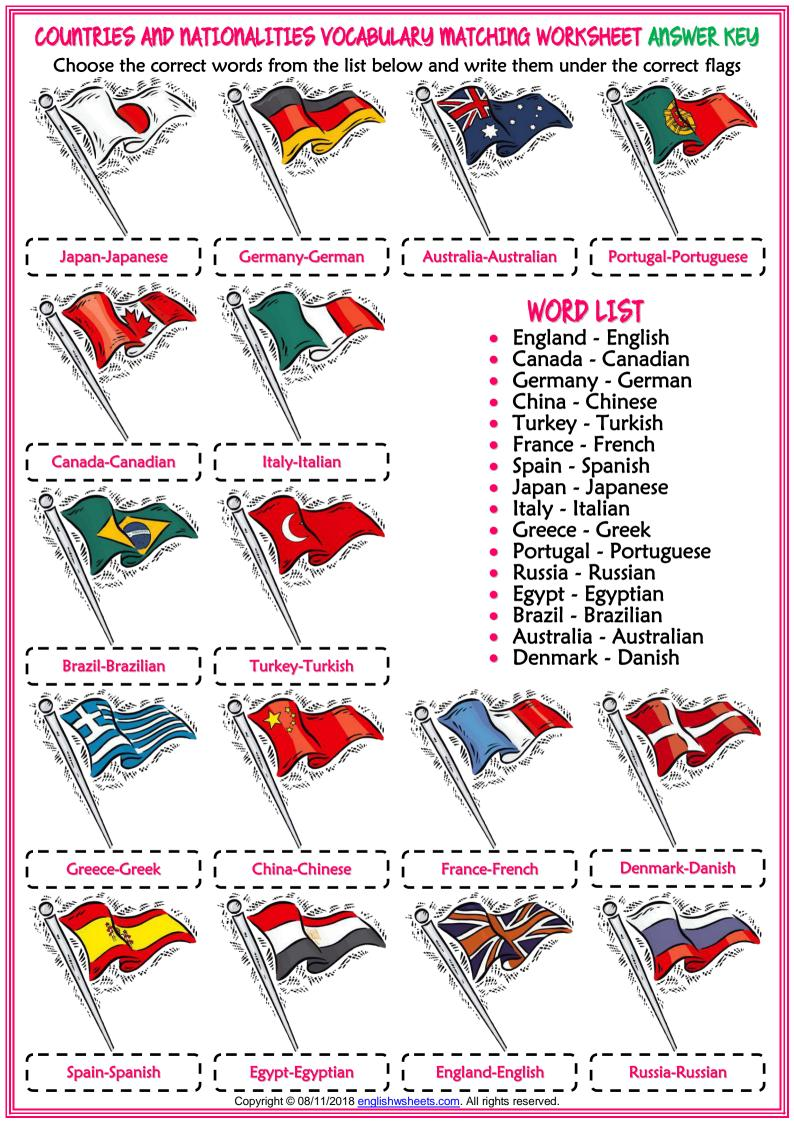


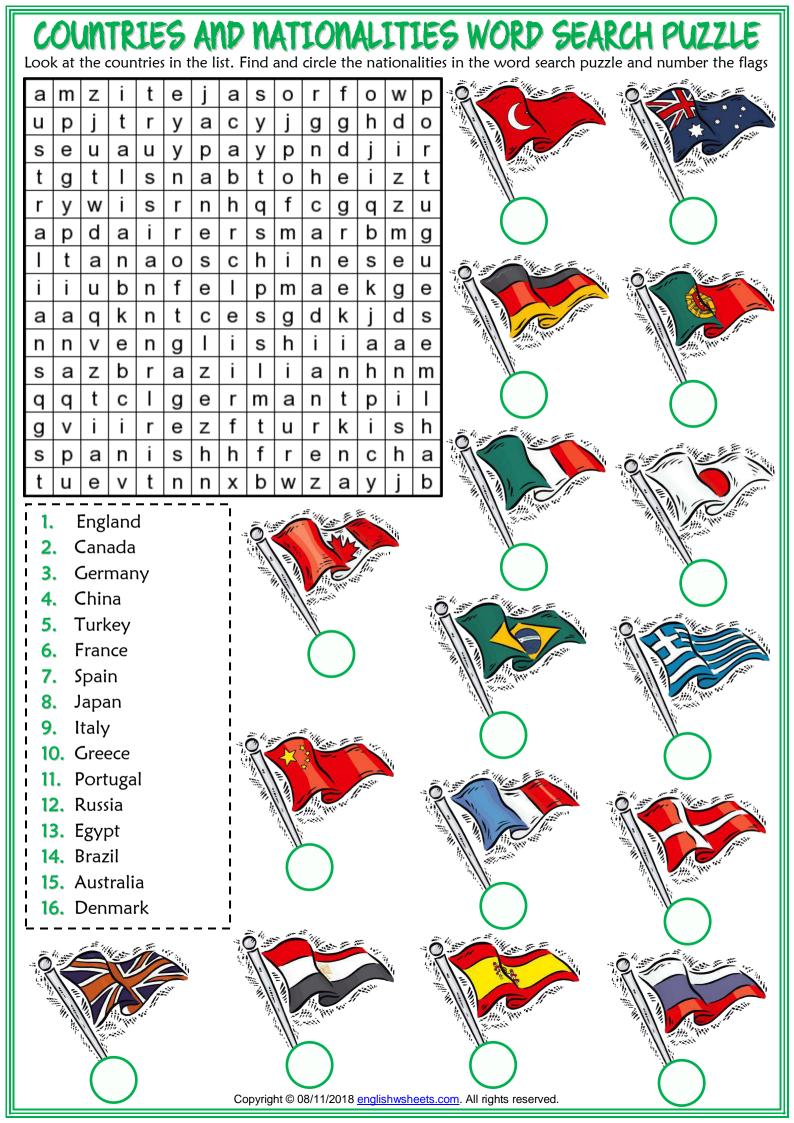


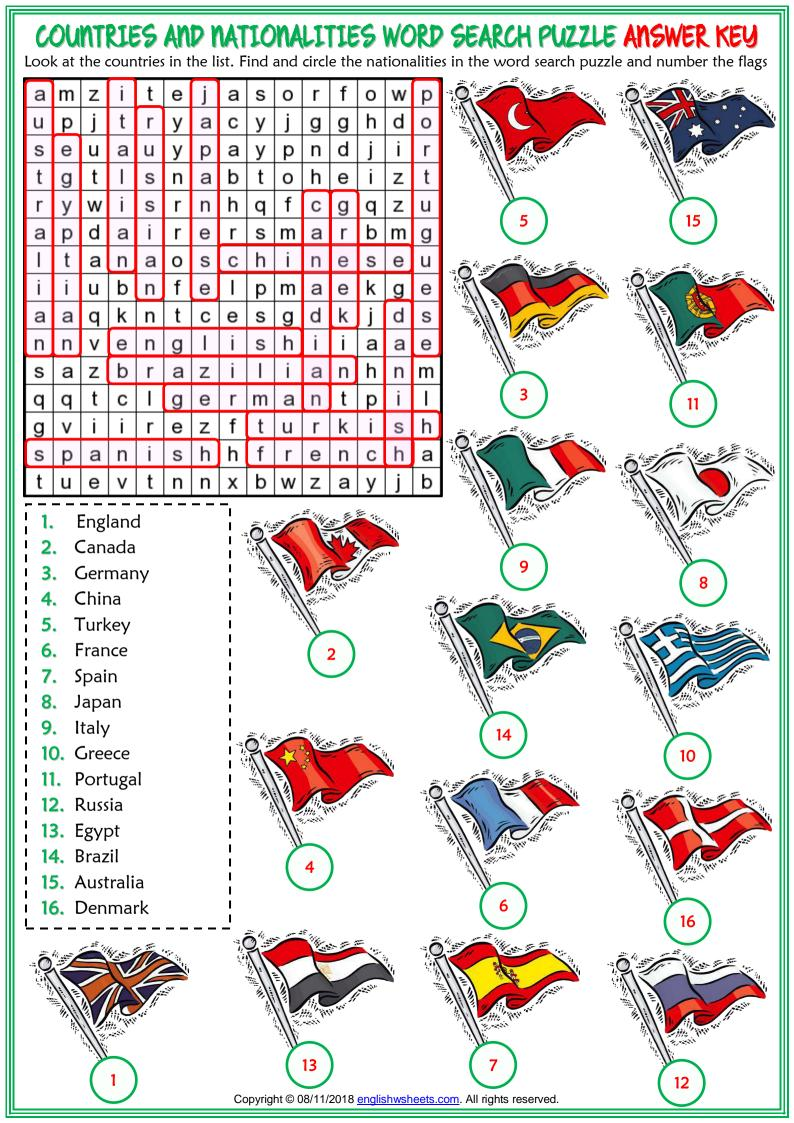
COUNTRIES AND NATIONALITIES PICTURE DICTIONARY **England** Canada **Germany** China **English** Canadian German Chinese Turkey Spain **France** Japan Spanish **Turkish Japanese French** Russia Italy Greece **Portugal** Italian **Portuguese** Greek Russian **Denmark Brazil Australia Egypt Egyptian Brazilian Australian**

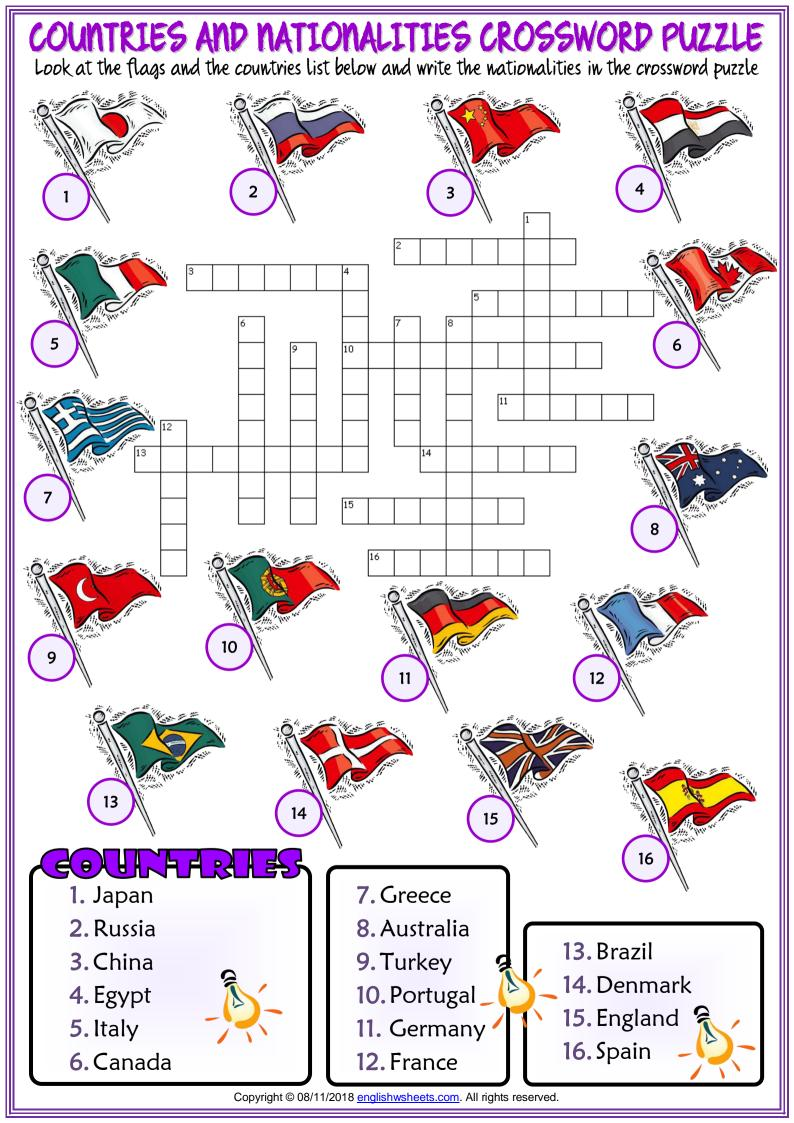
Copyright © 08/11/2018 englishwsheets.com. All rights reserved.











ANSWER KEY

Across

- 2. Russian
- 3. Chinese
- 5. Italian
- 10. Portuguese
- 11. German
- 13. Brazilian
- 14. Danish
- 15. English
- 16. Spanish

DOWN

- 1. Japanese
- 4. Egyptian
- 6. Canadian
- 7. Greek
- 8. Australian
- 9. Turkish
- 12. French

COUNTRIES AND NATIONALITIES MISSING LETTERS IN WORDS

Write the missing letters in the boxes to complete the countries and nationalities vocabulary



_ngl_nd - _ngl_sh | G_rm_ny - G_rm_n



Fr_nc_ - Fr_nch





Ch_n_ - Ch_n_s_



C_n_d_ - C_n_d_ _n





D_nm_rk - D_n_sh





J_p_n - J_p_n_s_



Gr__c_ - Gr__k









_gypt - _g_pt__n | Br_z_l - Br_z_l _n



A_str_l_ _ - A_str_l_ _n



COUNTRIES AND NATIONALITIES MISSING LETTERS IN WORDS Write the missing letters in the boxes to complete the countries and nationalities vocabulary England - English Germany - German







China - Chinese



Canada - Canadian





Denmark - Danish



J<u>apa</u>n - J<u>apa</u>n<u>ese</u>



<u>ltaly - ltalian</u>

Gr<u>ee</u>ce - Gr<u>ee</u>k



Portugal - Portuguese



Russia - Russian



Egypt - Egyptian

Br<u>azi</u>l - Br<u>azilia</u>n



A<u>u</u>str<u>a</u>l<u>ia</u> - A<u>u</u>str<u>a</u>l<u>ia</u>n



Turkey - Turkish

COUNTRIES AND NATIONALITIES UNSCRAMBLE THE WORDS

Unscramble the countries and nationalities vocabulary and number the pictures

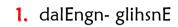












2. aaCdna - dnainCaa

3. remnGya - arGemn _____

4. ahniC - seihneC

5. uyTrek - rhskiuT

6. naFrec - nerFhc

7. pniSa - npSihas _____

8. napJa - naasepJe

9. aytll - Inatali

10. Grecee - reGke

11. oaurPglt - ugsoePrute

12. iRauss - sRuinas

13. Eygpt - pynagEti _____

14. aizrBl - zrnaBiail

15. isAuarlat - isnAltarua

16. ekmranD - shaniD

















COUNTRIES AND NATIONALITIES UNSCRAMBLE THE WORDS ANSWER KEY

Unscramble the countries and nationalities vocabulary and number the pictures



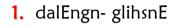








16



2. aaCdna - dnainCaa

3. remnGya - arGemn

4. ahniC - seihneC

5. uyTrek - rhskiuT

6. naFrec - nerFhc

7. pniSa - npSihas

8. napJa - naasepJe

9. aytll - Inatali

10. Grecee - reGke

11. oaurPglt - ugsoePrute

12. iRauss - sRuinas

13. Eygpt - pynagEti

14. aizrBl - zrnaBiail

15. isAuarlat - isnAltarua

16. ekmranD - shaniD

England - English

Canada - Canadian

Germany - German

China - Chinese

Turkey - Turkish

France - French

Spain - Spanish

Japan - Japanese

Italy - Italian

Greece - Greek

Portugal - Portuguese

Russia - Russian

Egypt - Egyptian

Brazil - Brazilian

Australia - Australian

Denmark - Danish

















COUNTRIES AND NATIONALITIES !

Country or Nationality? Circle the correct words in bold to complete the sentences correctly







Alain is a **France/French** artist. He is from **France/French**. There is a **France/French** flag in his new painting. Carmelo is from Italy/Italian. He is a famous Italy/Italian cook. Rome is the capital city of Italy/Italian.

Yarah is a Brazil/Brazilian dancer. She likes Brazil/Brazilian very much. Brazil/Brazilian is famous for its carnivals.











Greece/Greek is a European country. Kalyca is a Greece/Greek musician. She is in her Greece/Greek costume.

Egypt/Egyptian is in Africa. Cairo is the capital city of Egypt/Egyptian. Gyasi is an Egypt/Egyptian boy.

Han is a **Germany/German** man. He likes **Germany/German** folk songs. **Germany/German** is famous for its cars.









London is the capital city of **Britain/British**. Walton is a **Britain/British** author. He is from **Britain/British**.

Ottawa is a big city in Canada /Canadian. Russel is a Canada /Canadian student. He loves winter in Canada /Canadian.

Liang is from China/Chinese. He is a China/Chinese samurai. He likes teaching China/Chinese martial arts.

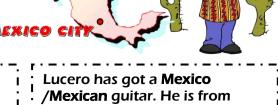




the capital city of Ireland/Irish.



Naoki is a Japan/Japanese housewife. She is from Tokyo, Japan/Japanese. She likes Japan /Japanese traditional costumes.



MEXIGO

/Mexican guitar. He is from
Mexico/Mexican. He likes
playing Mexico/Mexican music.

COUNTRIES AND NATIONALITIES ANSWER KEY

Country or Nationality? Circle the correct words in bold to complete the sentences correctly







Alain is a **France/French** artist. He is from **France/French**. There is a **France/French** flag in his new painting. Carmelo is from Italy/Italian. He is a famous Italy/Italian cook. Rome is the capital city of Italy/Italian.

Yarah is a Brazil/Brazilian dancer. She likes Brazil/Brazilian very much. Brazil/Brazilian is famous for its carnivals.













Greece/Greek is a European country. Kalyca is a Greece/Greek musician. She is in her Greece/Greek costume.

Egypt/Egyptian is in Africa. Cairo is the capital city of Egypt/Egyptian. Gyasi is an Egypt/Egyptian boy.

Han is a **Germany/German** man. He likes **Germany/German** folk songs. **Germany/German** is famous for its cars.









London is the capital city of **Britain/British**. Walton is a **Britain/British** author. He is from **Britain/British**.

Ottawa is a big city in Canada /Canadian. Russel is a Canada /Canadian student. He loves winter in Canada /Canadian. Liang is from China/Chinese. He is a China/Chinese samurai. He likes teaching China/Chinese martial arts.

MEXIGO







Naoki is a Japan/Japanese housewife. She is from Tokyo, Japan/Japanese. She likes Japan/Japanese traditional costumes.

Lucero has got a Mexico
/Mexican guitar. He is from
Mexico/Mexican. He likes
playing Mexico/Mexican music.







Canada-Canadian

Copyright © 13/09/2019 englishwsheets.com. All rights reserved.

































Australia-Australian















































England-English

Convright © 13/09/2019 englishwsheets com. All rights reserved



Canada-Canadian

Copyright © 13/09/2019 englishwsheets.com. All rights reserved.



Germany-German

Copyright © 13/09/2019 englishwsheets.com. All rights reserved.




China-Chinese

Copyright © 13/09/2019 englishwsheets.com. All rights reserved




Turkey-Turkish

Copyright © 13/09/2019 englishwsheets.com. All rights reserved



France-French

opyright © 13/09/2019 englishwsheets.com. All rights reserved.



Spain-Spanish

Copyright © 13/09/2019 englishwsheets.com. All rights reserved.



Japan-Japanese



Italy-Italian

Canuminat @ 13/00/2010 and inhumbrate and All rights recogned



Greece-Greek

Copyright © 13/09/2019 englishwsheets.com, All rights reserved.



Portugal-Portuguese

Copyright © 13/09/2019 englishwsheets.com. All rights reserved.



Russia-Russian

Copyright © 13/09/2019 englishwsheets.com. All rights reserved



Egypt-Egyptian

Copyright © 13/09/2019 englishwsheets.com. All rights reserved



Brazil-Brazilian

opyright © 13/09/2019 englishwsheets.com. All rights reserved.





Australia-Australian

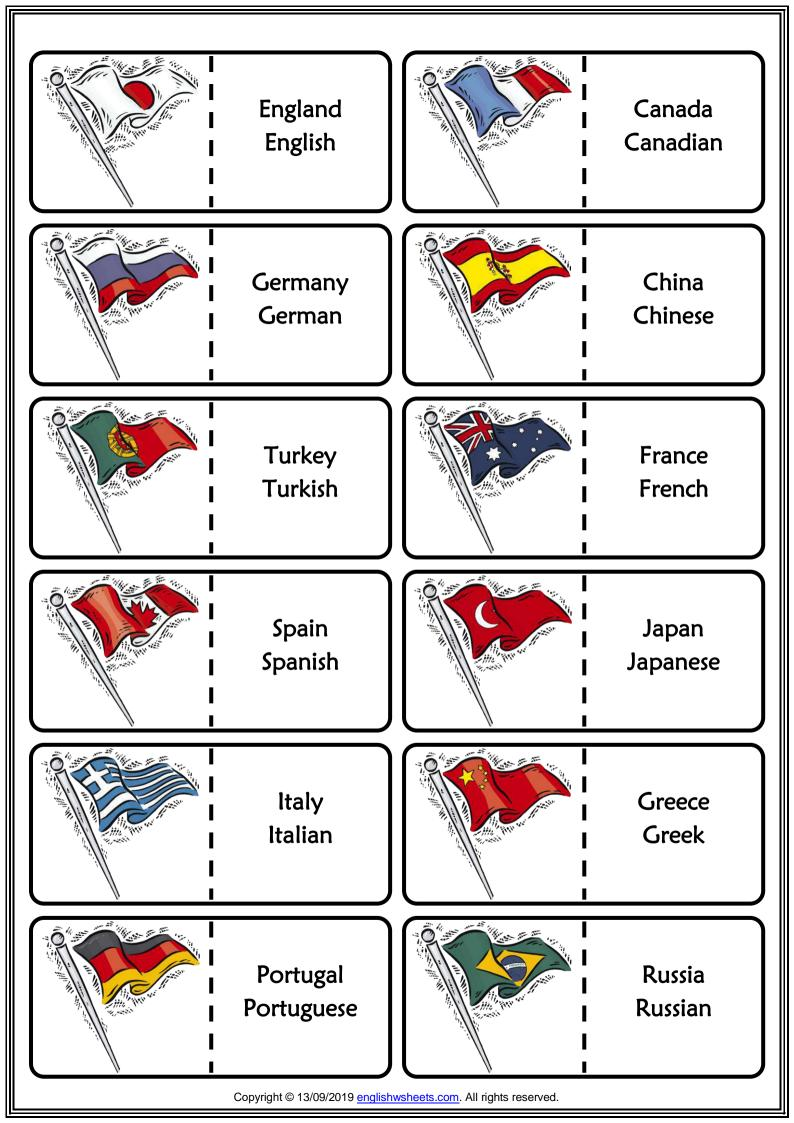
Copyright © 13/09/2019 englishwsheets.com. All rights reserved

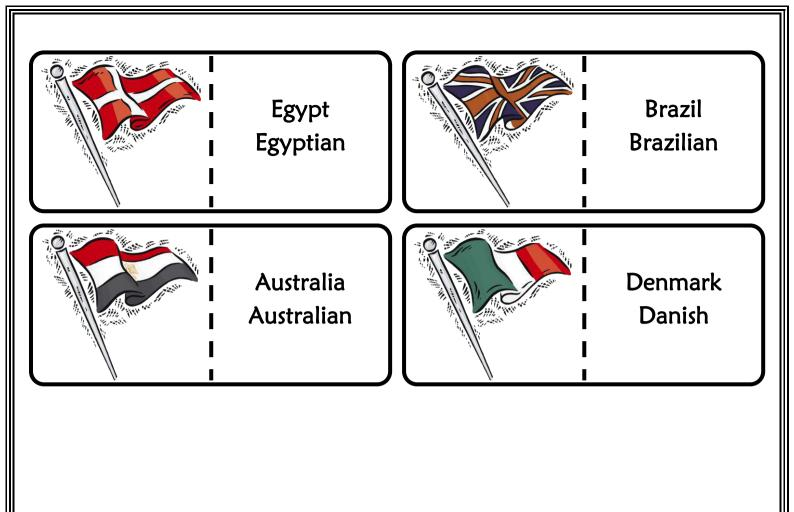


Denmark-Danish










daily routines picture dictionary get up shave put on get dressed brush hair makeup make make the bed | | have a bath I I have breakfast breakfast ı 」 go to school go to bed go to work sleep Copyright © 13/03/2017 englishwsheets.com. All rights reserved.

DAILY ROUTINES PICTURE DICTIONARY









have lessons

ı ı read a book ı ı play games

I draw pictures










do exercises

1 go online

I I do homework I I listen to music









ride a bicycle | | drive a car | | watch TV | | drink water









walk the dog I

I feed the fish I I do housework I I cook dinner

PAILY ROUTINES PICTURE DICTIONARY









get up

shave









get dressed

put on makeup

brush hair









make the bed

have a bath

make breakfast

I I have breakfast









go to work

I go to school

go to bed

sleep

Copyright © 13/03/2017 englishwsheets.com. All rights reserved.

DAILY ROUTINES PICTURE DICTIONARY









have lessons

ı ı read a book ı ı play games

I draw pictures









do exercises

go online

I I do homework I I listen to music









ride a bicycle । I drive a car



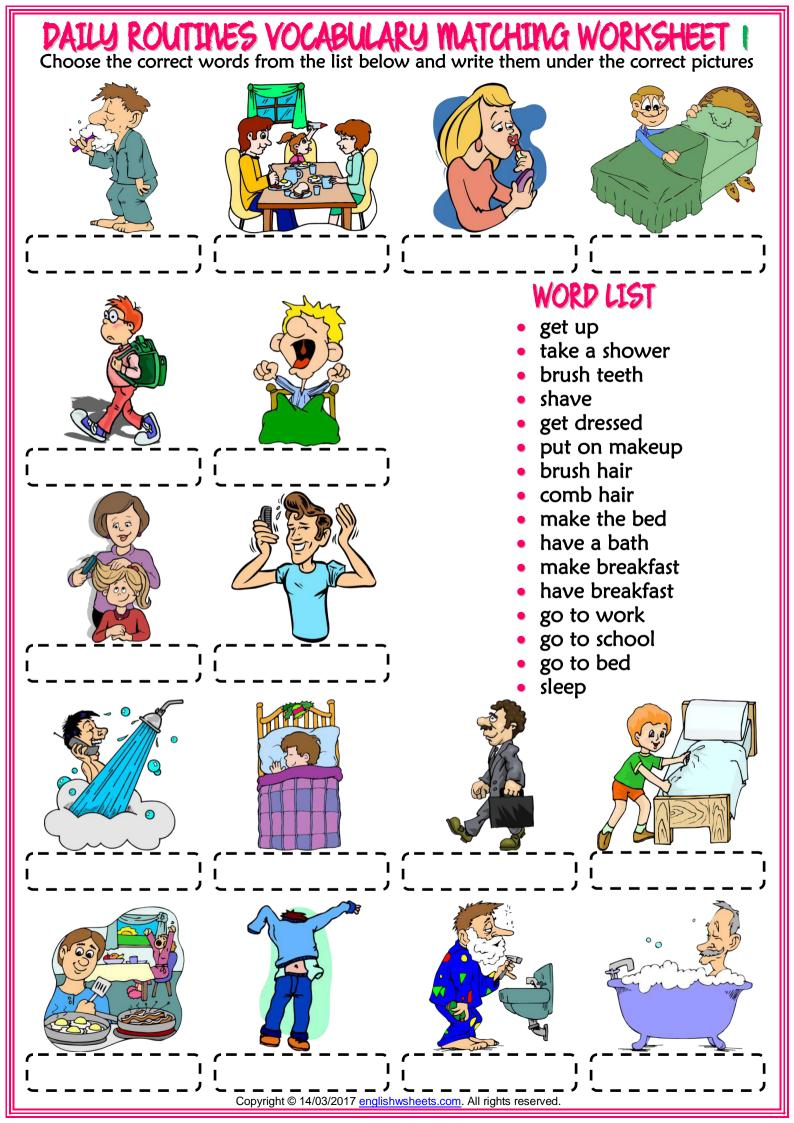


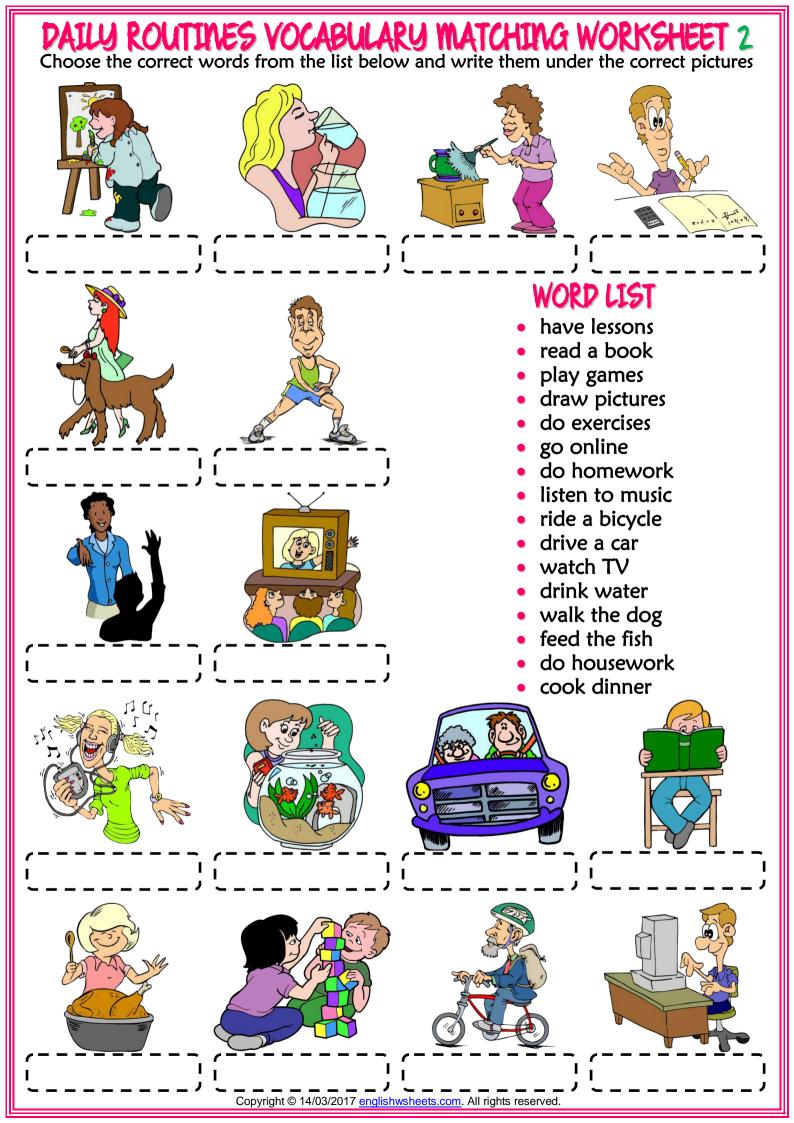


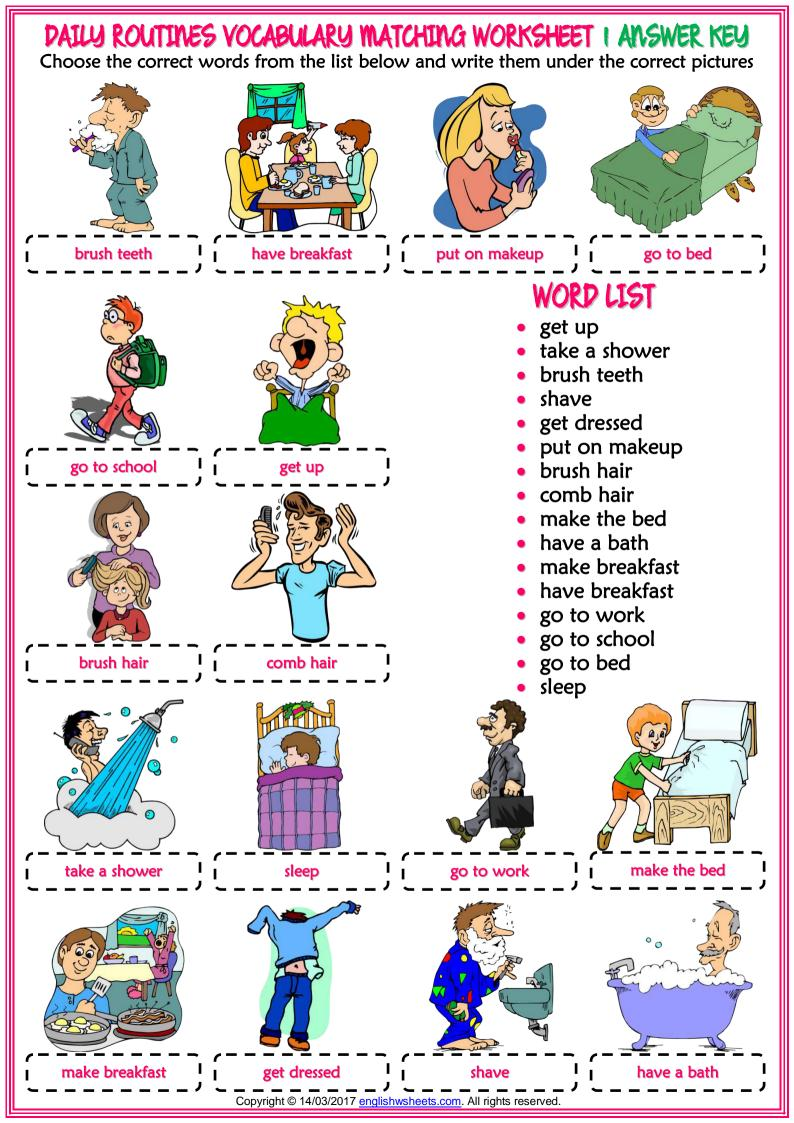


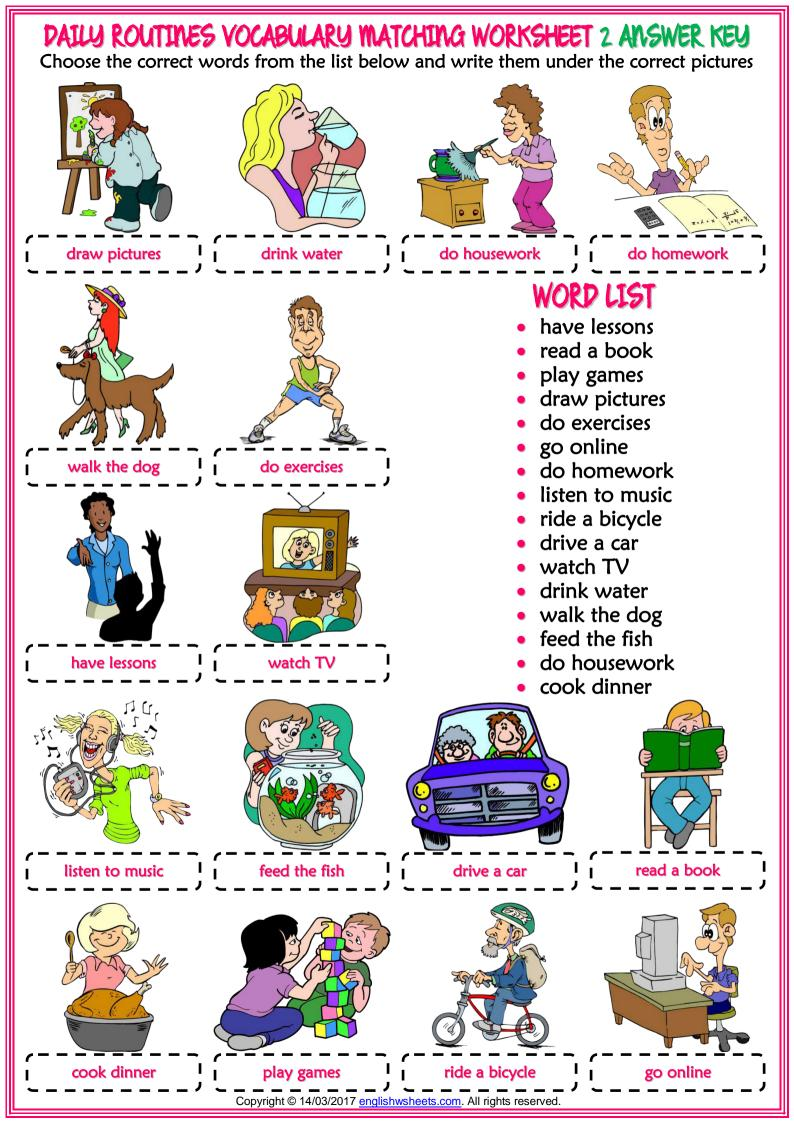
walk the dog

feed the fish I I do housework I I cook dinner




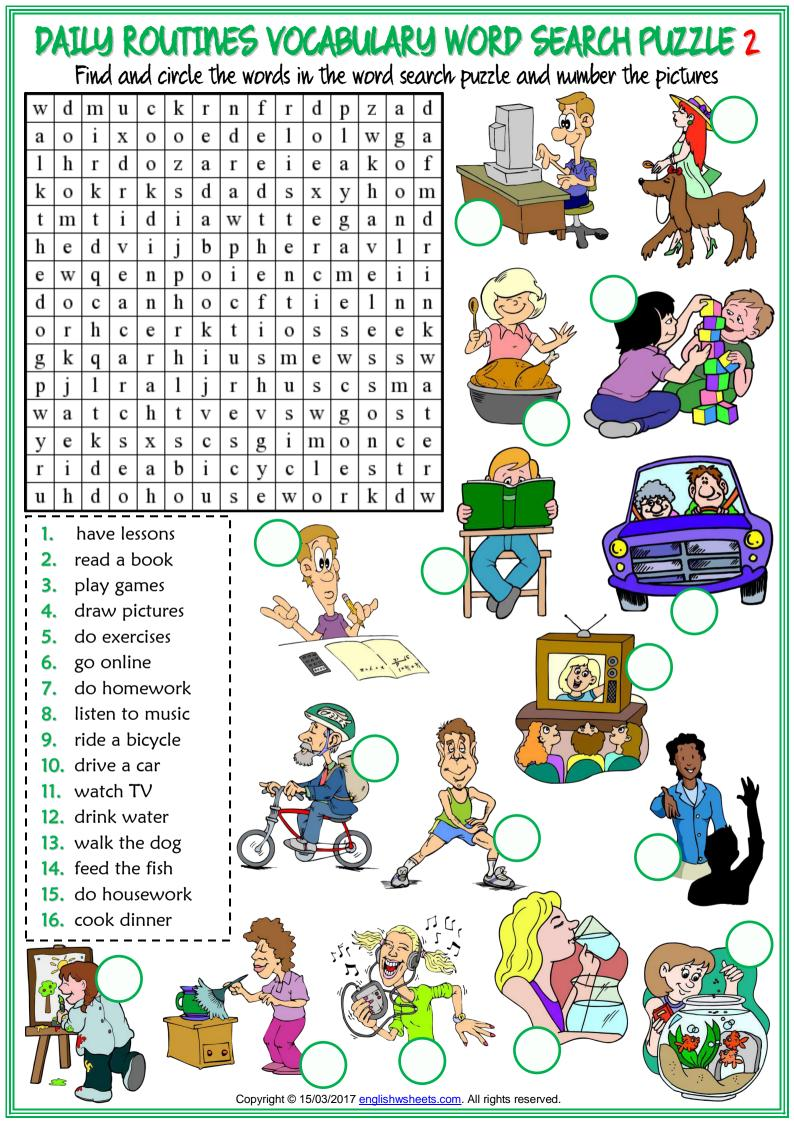


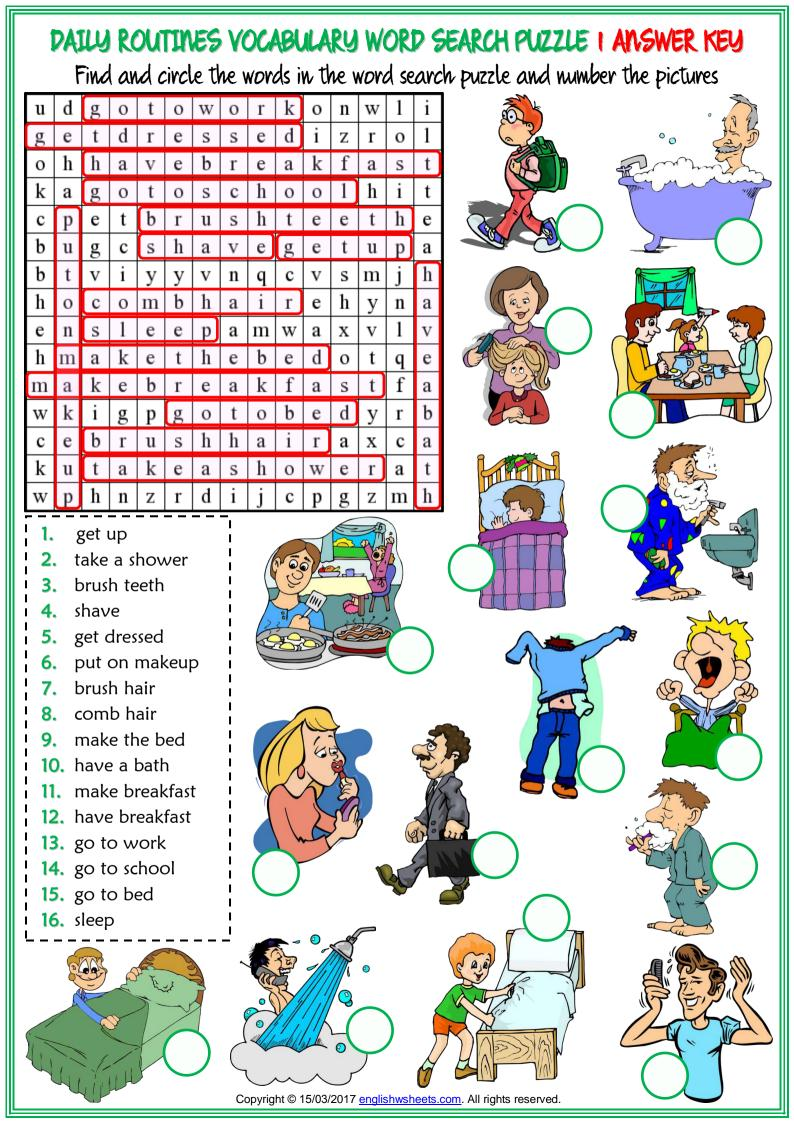


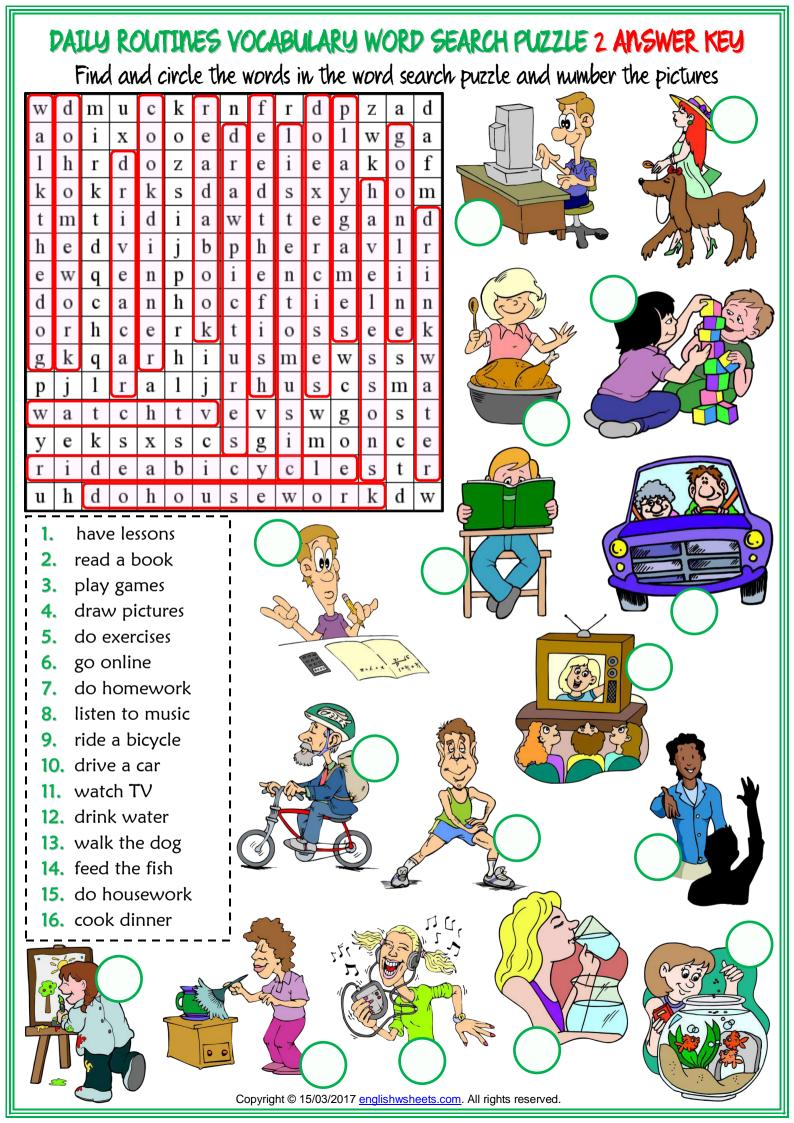


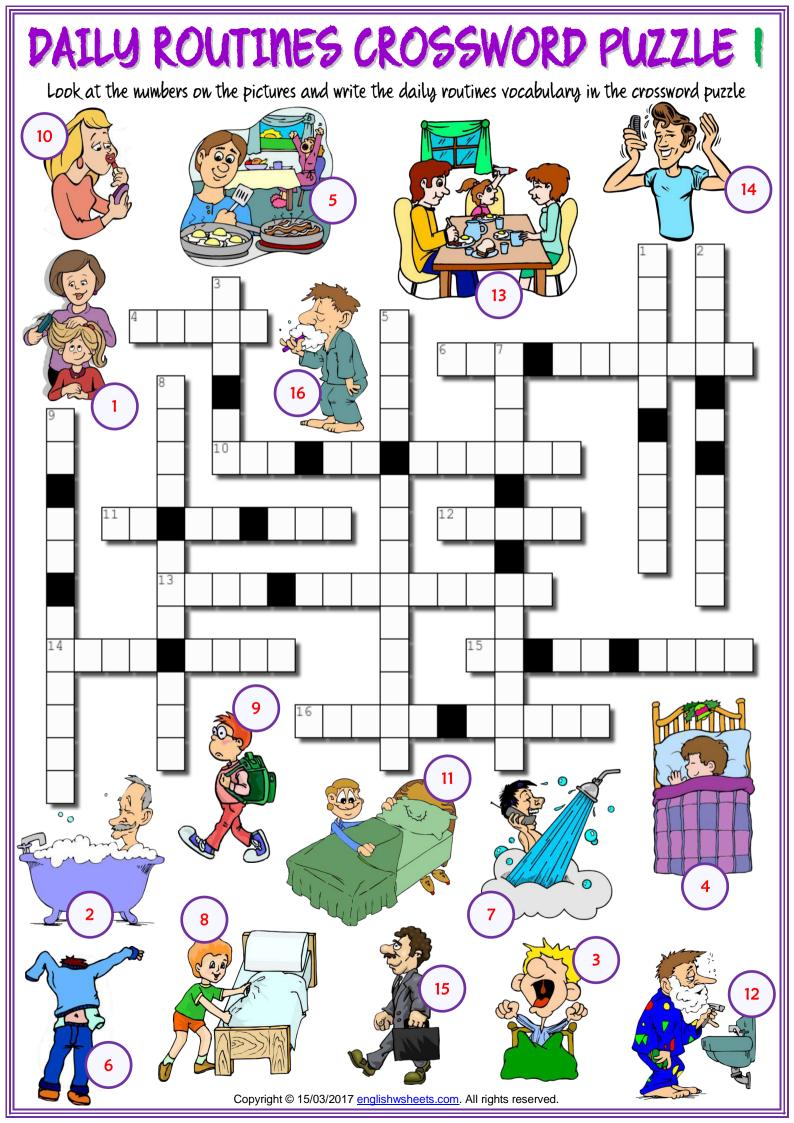
DAILY ROUTINES VOCABULARY WORD SEARCH PUZZLE I Find and circle the words in the word search puzzle and number the pictures d k W n W d d t r i r e e S S e Z 0 k f h h b t a i t h o h t 0 o a b h t h t t e r u S e e e p g h v t S a g e u a u p b i v c v h t v n m b h h c 0 m a r e v n 0 a 1 1 e v v n S e р a m w a х h b d a k e t e e 0 t q e m f f k b k a r a a t a m i b k d b g g t e w 0 0 y r p b S h h e u r a h t k k e S 0 W e r t u a a a d h Z c m Z p get up take a shower 2. brush teeth 3. 4. shave 5. get dressed put on makeup 6. 7. brush hair











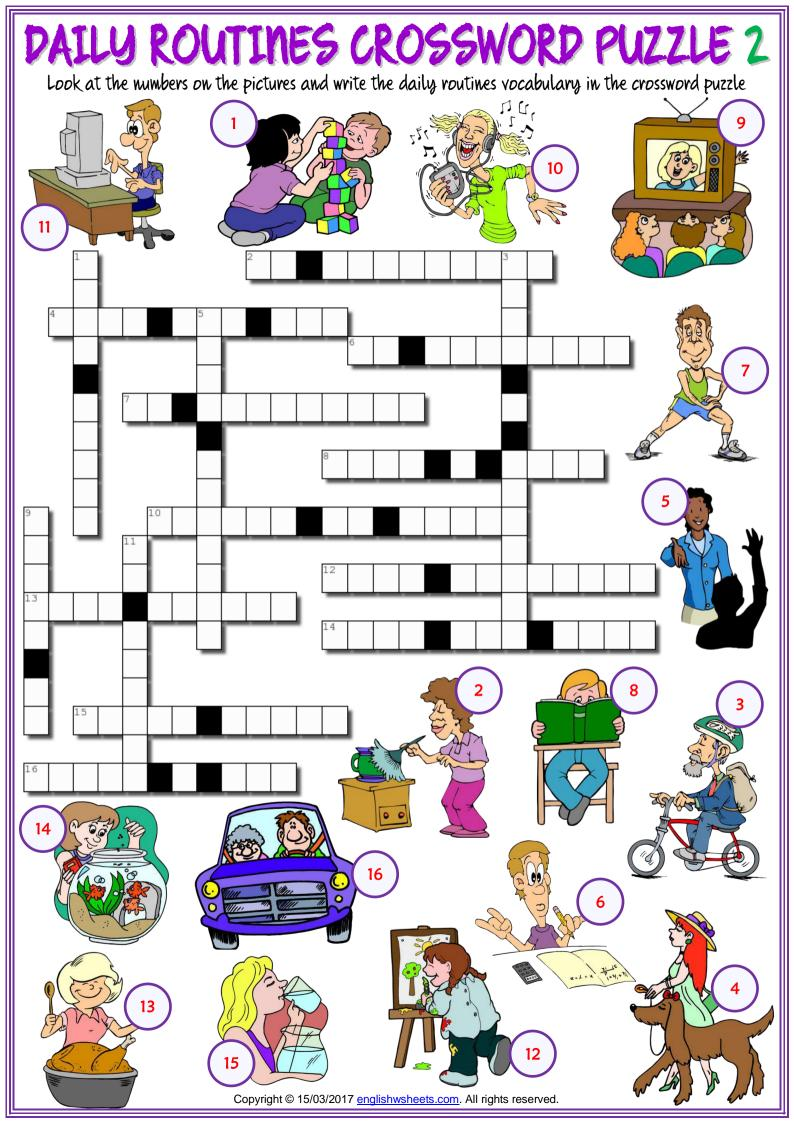
ANSWER KEY

Across

- 4. sleep
- 6. get dressed
- 10. put on makeup
- 11. go to bed
- 12. shave
- 13. have breakfast
- 14. comb hair
- 15. go to work
- 16. brush teeth

Down

- 1. brush hair
- 2. have a bath
- 3. get up
- 5. make breakfast
- 7. take a shower
- 8. make the bed
- 9. go to school



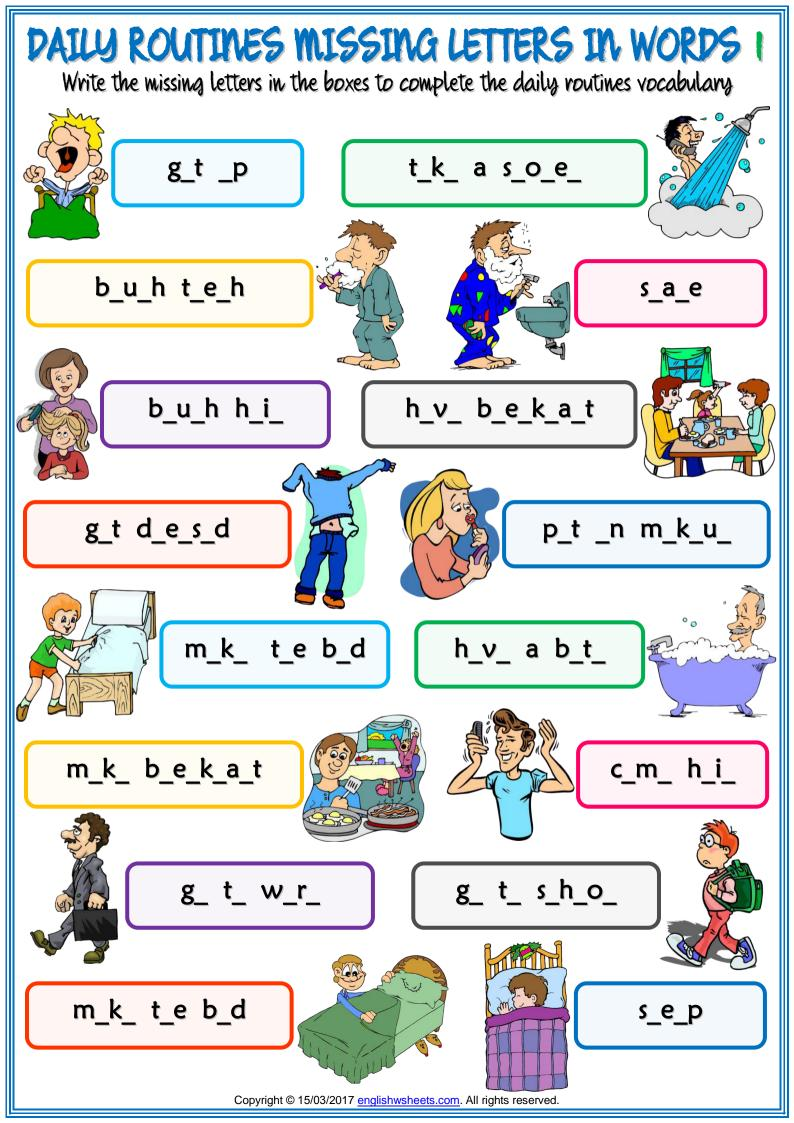
ANSWER KEY

Across

- 2. do housework
- 4. walk the dog
- 6. do homework
- 7. do exercises
- 8. read a book
- 10. listen to music
- 12. draw pictures
- 13. cook dinner
- 14. feed the fish
- 15. drink water
- 16. drive a car

Down

- 1. play games
- 3. ride a bicycle
- 5. have lessons
- 9. watch TV
- 11. go online





DAILY ROUTINES MISSING LETTERS IN WORDS I ANSWER KEY Write the missing letters in the boxes to complete the daily routines vocabulary take a shower get up brush teeth shave brush hair have breakfast get dressed put on makeup make the bed have a bath comb hair make breakfast go to school go to work make the bed s<u>l</u>eep

Copyright © 15/03/2017 englishwsheets.com. All rights reserved.

DAILY ROUTINES MISSING LETTERS IN WORDS 2 ANSWER KEY

Write the missing letters in the boxes to complete the daily routines vocabulary



have lessons

read a book



p<u>lay</u> games



draw pictures



do exercises

go online



do homework



listen to music




ride a bicycle

d<u>r</u>ive a car



watch TV



drink water



w<u>a</u>l<u>k</u> t<u>h</u>e d<u>o</u>g

feed the fish




do housework



c<u>o</u>o<u>k</u> d<u>i</u>n<u>n</u>e<u>r</u>

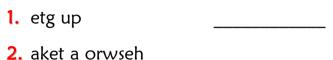
Copyright © 15/03/2017 englishwsheets.com. All rights reserved.

DAILY ROUTINES UNSCRAMBLE THE WORDS Unscramble the daily routines vocabulary and number the pictures









3. rubsh eehtt

4. evhas

5. tge esdsdre

6. tup no akpume

7. rhusb ihra

8. ocmb hrai

9. kaem het edb

10. veah a baht

11. akem ferbtsaka

12. avhe fstkraabe

13. og ot owkr

14. og to csoohl

15. og to ebd

16. lepse





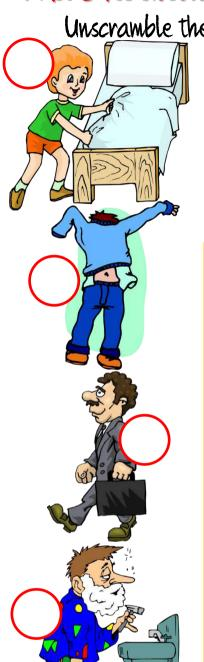




DAILY ROUTINES UNSCRAMBLE THE WORDS Unscramble the daily routines vocabulary and number the pictures 1. evah osessnl 2. drae a obko 3. alpy asegm 4. adrw cpiteusr 5. od eeesirxsc 6. og onnile 7. do rhookwem 8. esntli to cisum 9. ierd a bicelyc 10. vidre a rac 11. cathw VT 12. diknr aewrt 13. Ikwa the ogd 14. defe eth ishf 15. od shkuwreoo 16. okco ernidn Copyright © 15/03/2017 englishwsheets.com. All rights reserved.

DAILY ROUTINES UNSCRAMBLE THE WORDS I ANSWER KEY

Unscramble the daily routines vocabulary and number the pictures









2. aket a orwseh

3. rubsh eehtt

4. evhas

5. tge esdsdre

6. tup no akpume

7. rhusb ihra

8. ocmb hrai

9. kaem het edb

10. veah a baht

11. akem ferbtsaka

12. avhe fstkraabe

13. og ot owkr

14. og to csoohl

get up

take a shower

brush teeth

shave

get dressed

put on makeup

brush hair

comb hair

make the bed


have a bath


make breakfast

have breakfast

go to work

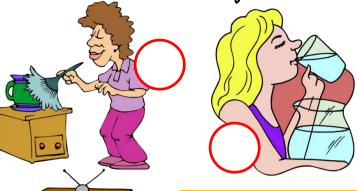
go to school





DAILY ROUTINES UNSCRAMBLE THE WORDS 2 ANSWER KEY

Unscramble the daily routines vocabulary and number the pictures





2. drae a obko

3. alpy asegm

4. adrw cpiteusr

5. od eeesirxsc

6. og onnile

7. do rhookwem

8. esntli to cisum

9. ierd a bicelyc

10. vidre a rac

11. cathw VT

12. diknr aewrt

13. Ikwa the ogd

14. defe eth ishf

15. od shkuwreoo

16. okco ernidn

have lessons

read a book

play games

draw pictures

do exercises

go online

do homework

listen to music

ride a bicycle

drive a car

watch TV


drink water

walk the dog

feed the fish

do housework

cook dinner









Copyright © 15/03/2017 englishwsheets.com. All rights reserved.

DAILY ROUTINES MULTIPLE CHOICE TEST I Look at the pictures, choose and circle the correct option.







- a) get dressed
- b) make the bed
- c) get up
- d) have a bath
- a) put on makeup
- b) have breakfast
- c) go to work
- d) take a shower
- a) brush hair
- b) sleep
- c) brush teeth
- d) shave

- a) comb hair
- b) shave
- brush hair
- d) sleep










- a) get dressed
- b) get up
- c) have a bath
- d) make the bed
- a) make breakfast
- b) go to bed
- c) go to school
- d) put on makeup
- a) take a shower
- b) brush hair
- c) go to work
- d) sleep

- brush teeth
- b) have breakfast
- comb hair
- d) shave










- sleep
- b) make the bed
- shave
- d) take a shower
- a) go to school
- b) put on makeup
- c) have a bath
- d) brush hair
- a) make breakfast
- b) get up
- c) have breakfast
- d) comb hair
- go to school
- b) make breakfast go to bed
- d) have breakfast





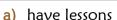




- a) go to work
- b) make breakfast
- c) go to school
- d) take a shower
- put on makeup
- b) have breakfast c) get dressed
- d) go to school
- a) go to work
- b) go to bed
- c) go to school
- d) get dressed
- a) sleep
- b) get dressed
- c) shave
- d) get up

DAILY ROUTINES MULTIPLE CHOICE TEST 2 Look at the pictures, choose and circle the correct option.





- go online
- watch TV
- d) cook dinner




- drive a car
- b) read a book
- c) walk the dog
- d) draw pictures



- do homework
- b) ride a bicycle
- do housework
- d) play games



- draw pictures
- do exercises
- drink water
- d) feed the fish



read a book

- b) play games
- draw pictures
- d) do exercises



- go online
- have lessons
- drink water
- d) ride a bicycle



- a) watch TV
- b) walk the dog
- do homework
- d) do housework




- drive a car
- b) listen to music
- cook dinner
- d) play games



- a) listen to music
- b) do homework
- ride a bicycle
- d) go online



- read a book
- b) drive a car
- cook dinner
- do housework



- walk the dog
- b) do exercises
- c) have lessons
- d) watch TV



- drink water
- feed the fish
- watch TV
- d) read a book



- have lessons
- b) walk the dog
- c) drive a car
- d) listen to music



- read a book
- b) do exercises
- c) feed the fish
- d) ride a bicycle



- do homework
- b) watch TV
- c) go online
- d) do housework




- draw pictures
- b) play games
- cook dinner
- d) drink water

DAILY ROUTINES MULTIPLE CHOICE TESTS ANSWER KEY

	TEST 2
	1) a
2) d	=
	3) d
4) b	4) a
5) a I	5) d
6) d	-
7) b I	
8) c	8) b
9) b	1 9) c
10) c	10) b
11) a I	I I 11) d
12) d	12) a
13) a I	I I 13) b
14) d	14) c
15) b	I I 15) d
16) a ı	16) c



















Copyright © 14/09/2019 englishwsheets.com. All rights reserved.
















go to work












have lessons














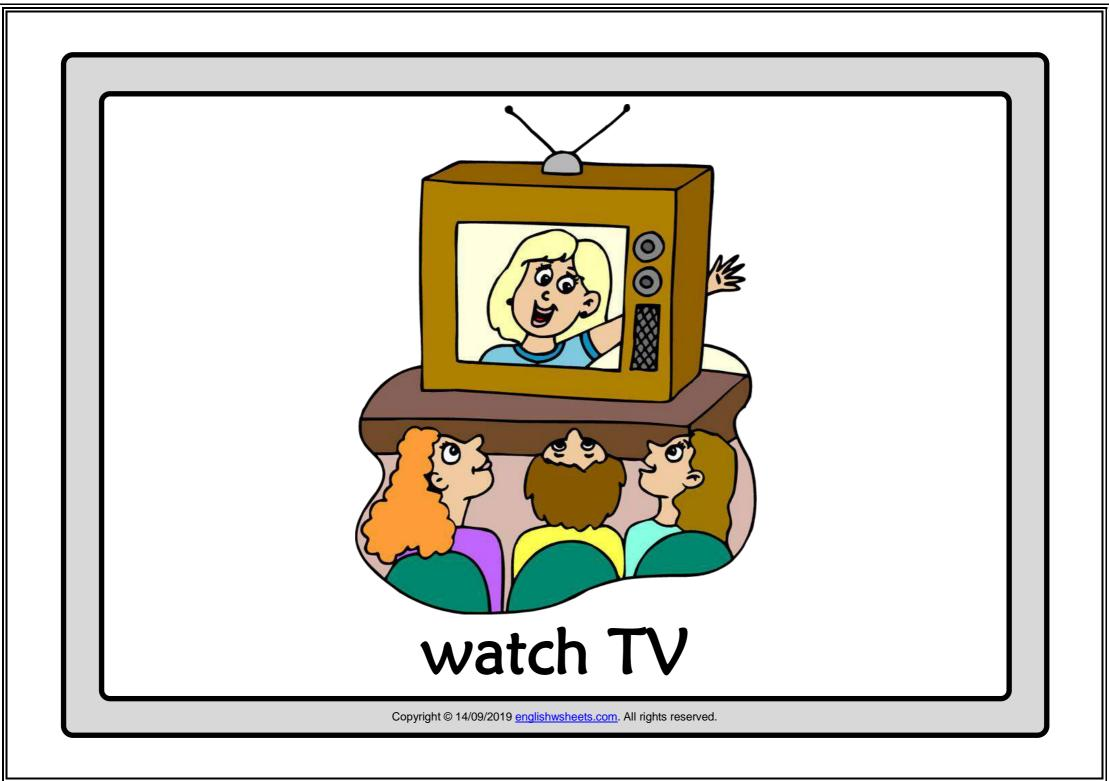





listen to music























































































































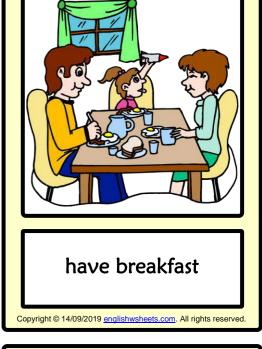







have a bath







go to work














have lessons






































- Cut a small arrow from paper or craft foam and stick it onto the fidget spinner as your pointer.
- Place the fidget spinner in the middle of the vocabulary circle.
- Spin it and say the word quickly!



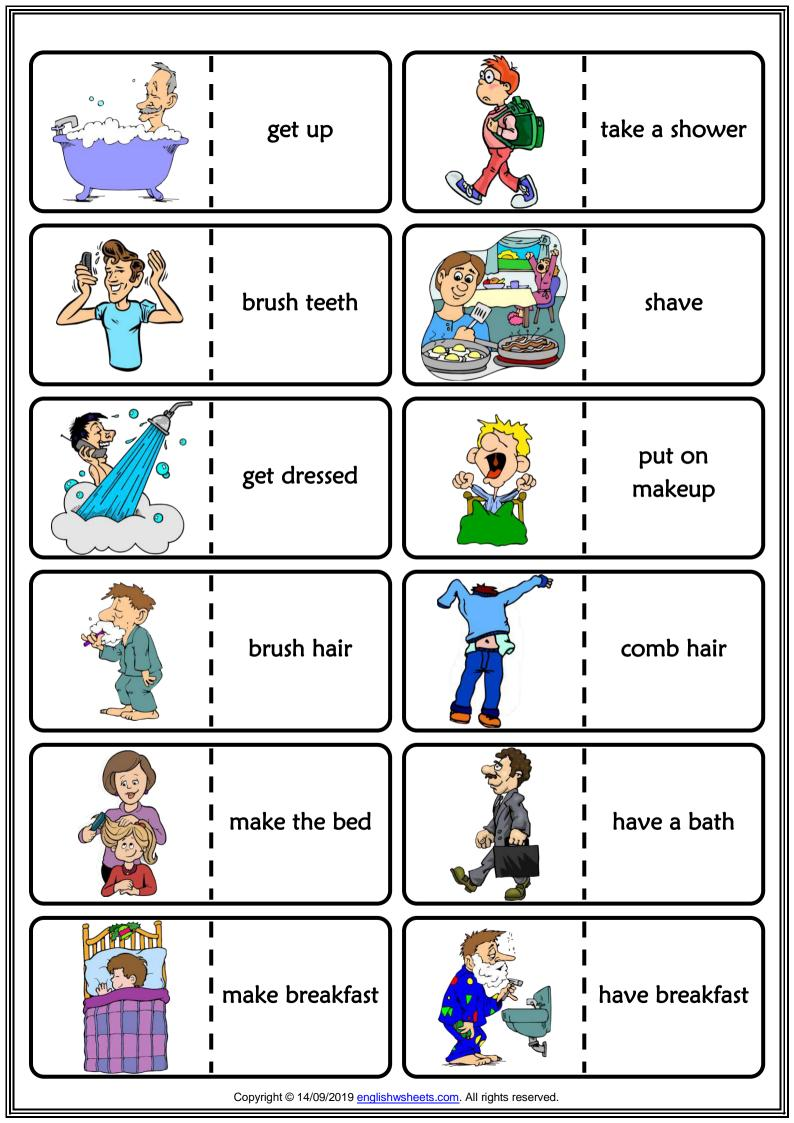
- Cut a small arrow from paper or craft foam and stick it onto the fidget spinner as your pointer.
- Place the fidget spinner in the middle of the vocabulary circle.
- Spin it and say the word quickly!

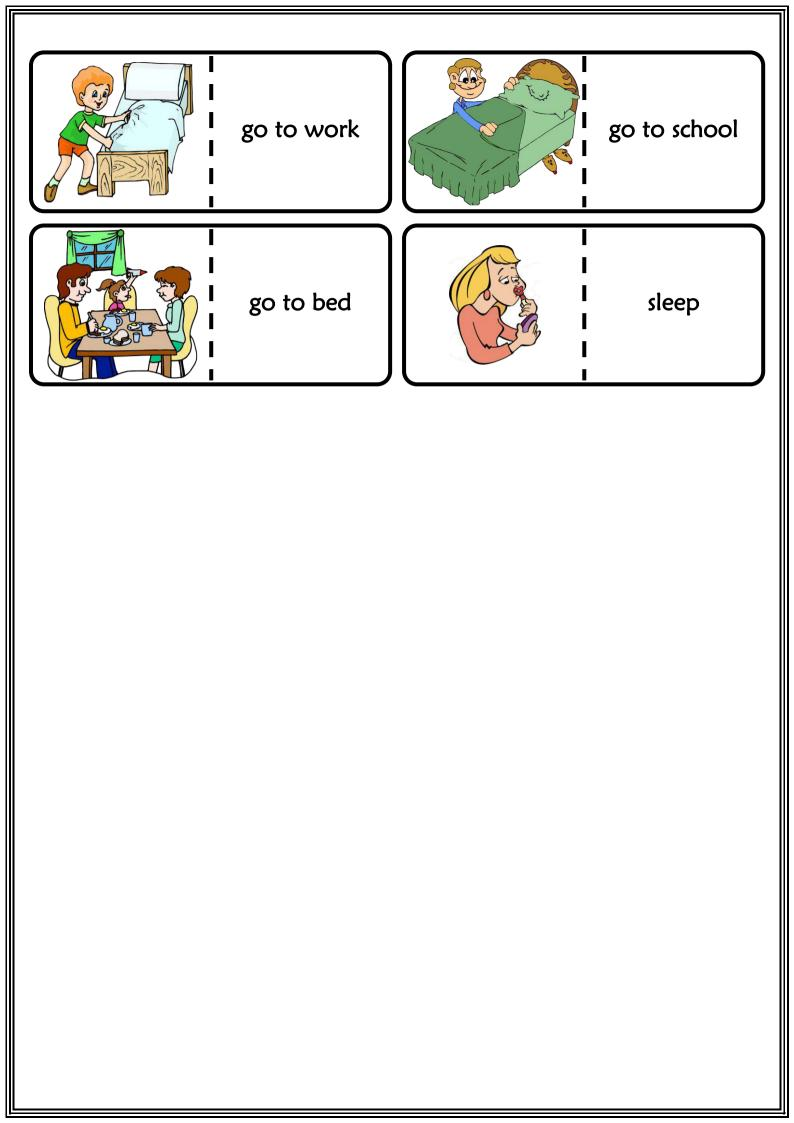


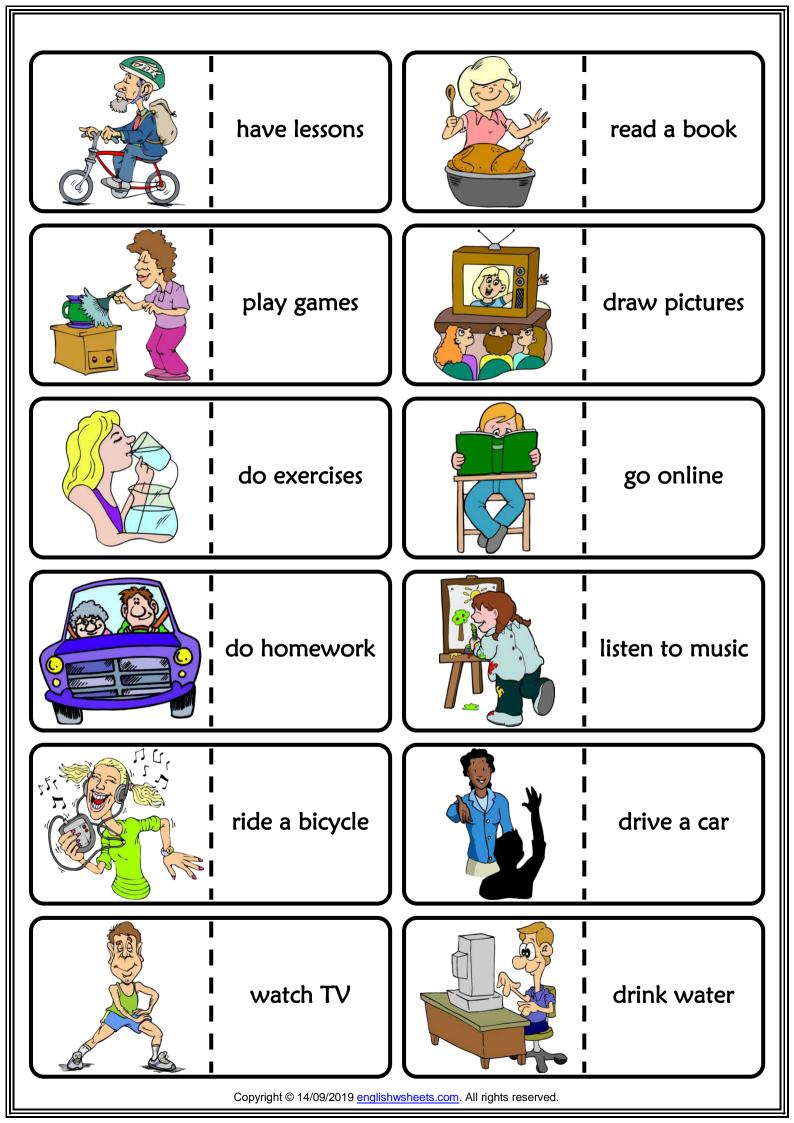
- Cut a small arrow from paper or craft foam and stick it onto the fidget spinner as your pointer.
- Place the fidget spinner in the middle of the vocabulary circle.
- Spin it and say the word quickly!

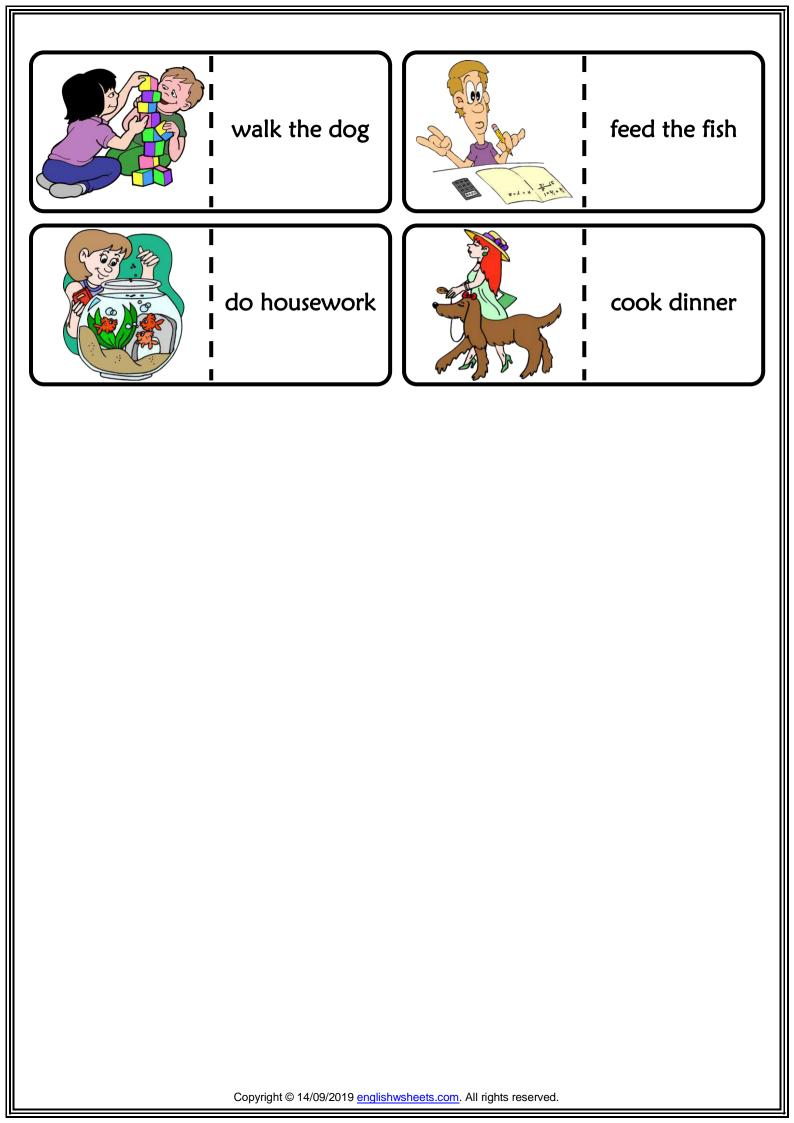



- Cut a small arrow from paper or craft foam and stick it onto the fidget spinner as your pointer.
 - Place the fidget spinner in the middle of the vocabulary circle.
 - Spin it and say the word quickly!




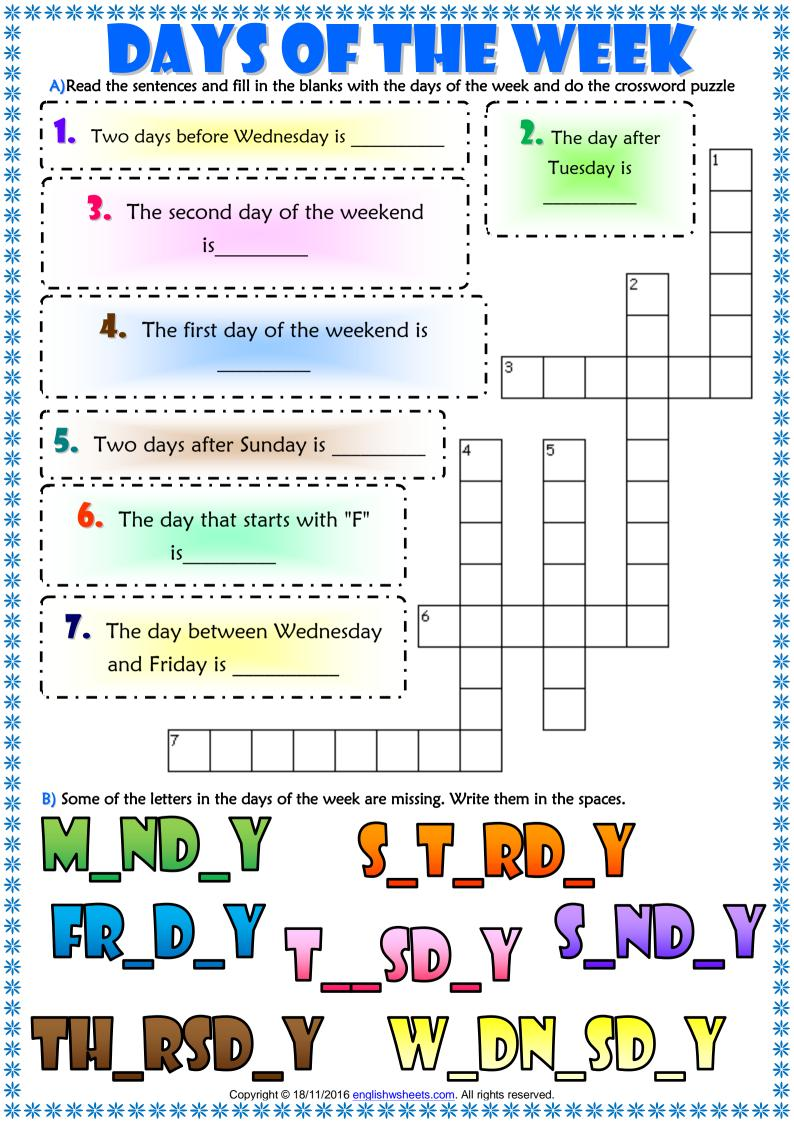








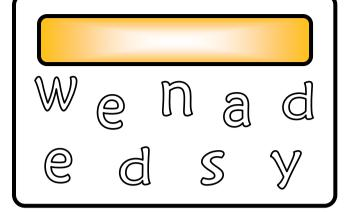


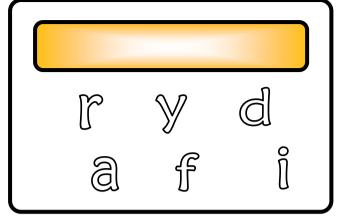


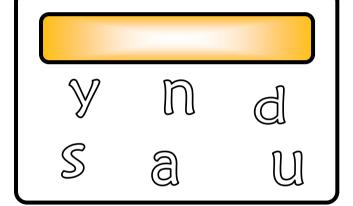


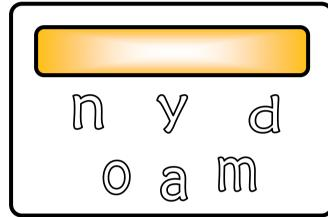
DAUS OF THE WEEK Unscramble the days of the week and write them in the list

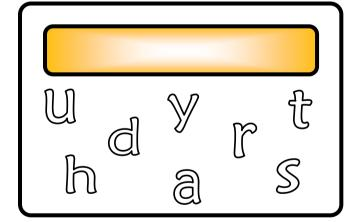
Unscramble the days them in the list
















1)	
2)	
3)	
4)	
5)	

DAYS OF THE WEEK

DAUS OF THE WEEK ANSWER KEY

Unscramble the days of the week and write them in the list

WEDNESDAY

We Nad edsy

FRIDAY

r y d a f i

SUNDAY

y n d s a u

MONDAY

n y d o a m

THURSDAY

Udyrt has

SATURDAY


y Urd Saat


TUESDAY

U det

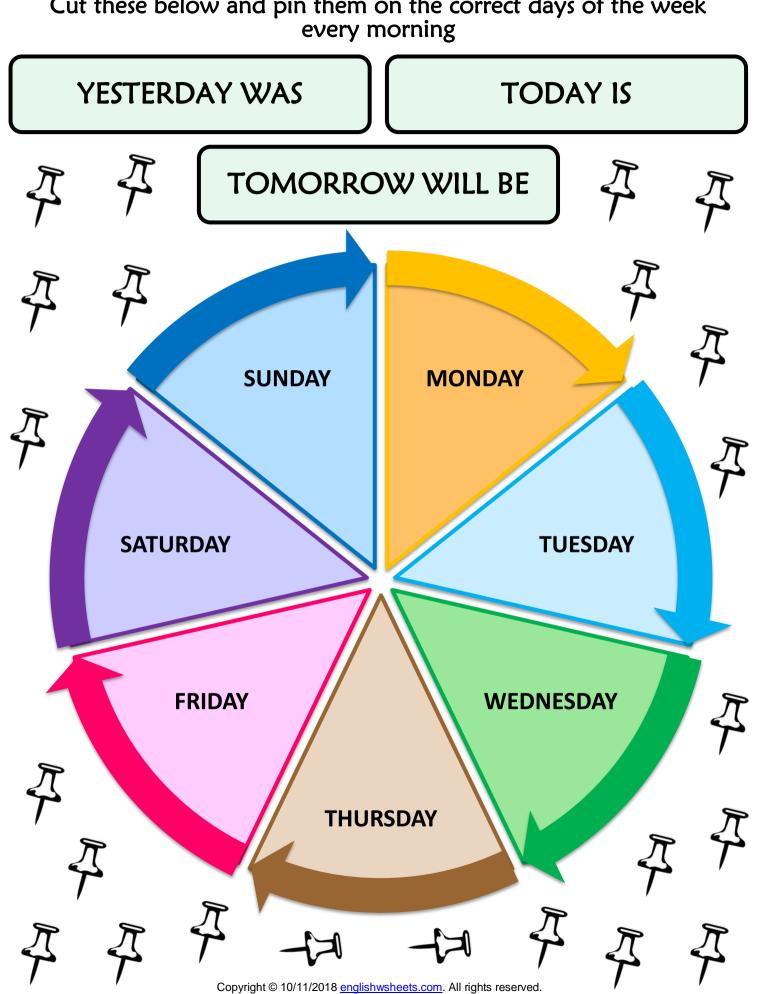
DAYS OF THE WEEK

- 1) MONDAY
- 2) TUESDAY
- 3) WEDNESDAY
- 4) THURSDAY
- 5) FRIDAY
- 6) SATURDAY
- 7) SUNDAY





DAYS OF THE WEEK WHEEL Cut these below and pin them on the correct days of the week every morning



GINGERBREAD MAN

A long, long time ago an old woman and an old man lived a quiet life in a small cottage by the river.

One day the woman decided to make a gingerbread man for them to eat.


She mixed flour, butter and eggs in a bowl and then she rolled out the dough carefully. She then cut out a lovely gingerbread and gave him blueberries for his eyes and buttons and icing for his mouth and clothes. The woman put him in the oven to bake.

Soon enough, he was ready and the woman opened the oven door, but to her surprise the gingerbread man jumped out of it. "Don't eat me!" he shouted in terror and ran out of the window.

The woman and the man started chasing after him. "Stop! Stop!" they shouted, but he was faster than they were.

"Run, run, as fas as you can! You can't catch me, I'm the Gingerbread man," he laughed and kept running.

As he was running, he came across a pig. The pig tried to take a bite out of him but once again the Gingerbread man was faster.



"Run, run, as fas as you can! You can't catch me, I'm the Gingerbread man," he said and carried on running.

The pig joined the chase and now the old woman, the old man and the pig were running after him. But the Gingerbread man was faster.

Further along the path he came across a cow. "Stop!" called the cow, "I want to eat you." But the Gingerbread man started running again and the cow couldn't catch him.

"Run, run, as fas as you can! You can't catch me, I'm the Gingerbread man," he said.

It was not long before the Gingerbread man came across a horse. "Stop, little man! I want to eat you!", the horse said, but the Gingerbread man outran him too.

"Run, run, as fas as you can! You can't catch me, I'm the Gingerbread man!"

The horse joined the old woman, the old man and the pig, but the Gingerbread man only laughed at them.

He kept laughing until he reached the river banks. "Oh, no! Now they will get me and eat me! If only I could cross the river," he thought.

Suddenly a fox snuck up to him. "Please, don't eat me," cried the Gingerbread man. "I won't eat you," the fox promised. "I just want to help you! Jump on my back and I will swim across the river and you will be safe."

The Gingerbread man had no other choice. He jumped on the fox's back and they crossed the river easily and safely. As soon as they stepped onto dry ground, the Gingerbread man thanked the fox. But a second later, the fox opened his mouth and gobbled up the Gingerbread man.


GINGERBREAD MAN

COMPREHENSION QUESTIONS

- 1. Where did the woman and the man live?
- 2. What were the old woman and the old man going to do with the gingerbread?
- 3. Why was the old woman surprised when she open the oven door?
- 4. Could they catch the Gingerbread man?
- 5. Which animals did the Gingerbread man come across on his way?
- 6. What did he think when he reached the river banks?
- 7. Who helped the Gingerbread man cross the river?
- 8. What happened to the Gingerbread man after crossing the river?

WRITE TRUE OR FALSE

- 1. _____ The old woman and the old man lived close to the river.
- The old man decided to make a gingerbread for them to eat.
- 3. ____ The Gingerbread man refused to come out of the oven as he was scared.
- 4. ____ The old man and the old woman were too slow for the Gingerbread man.
- 5. ____ Gingerbread man safely crossed the river, but he was eaten in the end.



CIRCLE THE CORRECT CHOICE

1. The old woman and the old man lived in a

mansion / cottage / farmhouse

- 2. The old woman cut out a gingerbread and gave him for his eyes. blueberries / pebbles / plums
- 3. The Gingerbread man was when the old woman opened the oven door. scared / excited / pleased
- 4. The Gingerbread man was too for the animals to catch him.

 slow / small / fast
- 5. When the Gingerbread man reached the river banks, a snuck up to him. pig / cow / fox
- 6. The fox the Gingerbread man. ran after / gobbled up / stepped onto

ANSWER KEY

Comprehension Questions

- 1. They lived in a small cottage by the river.
- 2. They were going to eat the gingerbread.
- 3. The Gingerbread man jumped out of it and and ran out of the window.
- 4. No, they couldn't.
- 5. He came across a pig, a cow and a horse on his way.
- 6. He thought they were going to get him and eat him.
- 7. A fox helped him cross the river.
- 8. The fox opened his mouth and gobbled up him.

Write True or False

- 1. True
- 2. False
- 3. False
- 4. True
- 5. True

Circle the Correct Choice

- 1. cottage
- 2. blueberries
- 3. scared
- 4. fast
- 5. fox
- 6. gobbled up

GNGERBREAD MAN

Read the texts in the boxes and number them from 1 to 8 to sequence the fairy tale

"Don't eat me!" he shouted in terror and ran out of the window. The woman and the man started chasing after him. "Stop! Stop!" they shouted, but he was faster than they were. "Run, run, as fas as you can! You can't catch me, I'm the

Gingerbread man," he laughed and kept

running.

The Gingerbread man had no other choice. He jumped on the fox's back and they crossed the river easily and safely. As soon as they stepped onto dry ground, the Gingerbread man thanked the fox. But a second later, the fox opened his mouth and gobbled up the Gingerbread man.


But the Gingerbread man was faster. Further along the path he came across a cow. "Stop!" called the cow, "I want to eat you." But the Gingerbread man started running again and the cow couldn't catch him. "Run, run, as fas as you can! You can't catch me, I'm the Gingerbread man," he said.



A long, long time ago an old woman and an old man lived a quiet life in a small cottage by the river. One day the woman decided to make a gingerbread man for them to eat. She mixed flour, butter and eggs in a bowl and then she rolled out the dough carefully.



It was not long before the Gingerbread man came across a horse. "Stop, little man! I want to eat you!", the horse said, but the Gingerbread man outran him too. "Run, run, as fas as you can! You can't catch me, I'm the Gingerbread man!" The horse joined the old woman, the old man and the pig, but the Gingerbread man only laughed at them.





As he was running, he came across a pig. The pig tried to take a bite out of him but once again the Gingerbread man was faster. "Run, run, as fas as you can! You can't catch me, I'm the Gingerbread man," he said and carried on running. The pig joined the chase and now the old woman, the old man and the pig were running after him.



He kept laughing until he reached the river banks. "Oh, no! Now they will get me and eat me! If only I could cross the river," he thought. Suddenly a fox snuck up to him. "Please, don't eat me," cried the Gingerbread man. "I won't eat you," the fox promised. "I just want to help you! Jump on my back and I will swim across the river and you will be safe."



She then cut out a lovely gingerbread and gave him blueberries for his eyes and buttons and icing for his mouth and clothes. The woman put him in the oven to bake. Soon enough, he was ready and the woman opened the oven door, but to her surprise the gingerbread man jumped out of it.

Read the texts in the boxes and number them from 1 to 8 to sequence the fairy tale


"Don't eat me!" he shouted in terror and ran out of the window. The woman and the man started chasing after him. "Stop! Stop!" they shouted, but he was faster than they were. "Run, run, as fas as you can! You can't catch me. I'm the Gingerbread man," he laughed and kept running.

The Gingerbread man had no other choice. He jumped on the fox's back and they crossed the river easily and safely. As soon as they stepped onto dry ground, the Gingerbread man thanked the fox. But a second later, the fox opened his mouth and gobbled up the Gingerbread man.

But the Gingerbread man was faster. Further along the path he came across a cow. "Stop!" called the cow, "I want to eat you." But the Gingerbread man started running again and the cow couldn't catch him. "Run, run, as fas as you can! You can't catch me, I'm the Gingerbread man," he said.

A long, long time ago an old woman and an old man lived a quiet life in a small cottage by the river. One day the woman decided to make a gingerbread man for them to eat. She mixed flour, butter and eggs in a bowl and then she rolled out the dough carefully.

It was not long before the Gingerbread man came across a horse. "Stop, little man! I want to eat you!", the horse said, but the Gingerbread man outran him too. "Run, run, as fas as you can! You can't catch me, I'm the Gingerbread man!" The horse joined the old woman, the old man and the pig, but the Gingerbread man only laughed at them.



As he was running, he came across a pig. The pig tried to take a bite out of him but once again the Gingerbread man was faster. "Run, run, as fas as you can! You can't catch me, I'm the Gingerbread man," he said and carried on running. The pig joined the chase and now the old woman, the old man and the pig were running after him.

He kept laughing until he reached the river banks. "Oh, no! Now they will get me and eat me! If only I could cross the river," he thought. Suddenly a fox snuck up to him. "Please, don't eat me," cried the Gingerbread man. "I won't eat you," the fox promised. "I just want to help you! Jump on my back and I will swim across the river and you will be safe."

She then cut out a lovely gingerbread and gave him blueberries for his eyes and buttons and icing for his mouth and clothes. The woman put him in the oven to bake. Soon enough, he was ready and the woman opened the oven door, but to her surprise the gingerbread man jumped out of it.